Knowledge Graph Analysis of Russian Trolls

Chih-yuan Li¹, Soon Ae Chun² and James Geller¹

¹Department of Computer Science, New Jersey Institute of Technology, Newark, NJ 07102, U.S.A. ²City University of New York, College of Staten Island, New York City, NY 10314, U.S.A.

Keywords: Relationship Analysis of Troll Tweets, Entity Extraction, Triple Extraction, Sentiment Analysis.

Social media, such as Twitter, have been exploited by trolls to manipulate political discourse and spread Abstract: disinformation during the 2016 US Presidential Election. Trolls are users of social media accounts created with intentions to influence the public opinion by posting or reposting messages containing misleading or inflammatory information with malicious intentions. There has been previous research that focused on troll detection using Machine Learning approaches, and troll understanding using visualizations, such as word clouds. In this paper, we focus on the content analysis of troll tweets to identify the major entities mentioned and the relationships among these entities, to understand the events and statements mentioned in Russian Troll tweets coming from the Internet Research Agency (IRA), a troll factory allegedly financed by the Russian government. We applied several NLP techniques to develop Knowledge Graphs to understand the relationships of entities, often mentioned by dispersed trolls, and thus hard to uncover. This integrated KG helped to understand the substance of Russian Trolls' influence in the election. We identified three clusters of troll tweet content: one consisted of information supporting Donald Trump, the second for exposing and attacking Hillary Clinton and her family, and the third for spreading other inflammatory content. We present the observed sentiment polarization using sentiment analysis for each cluster and derive the concern index for each cluster, which shows a measurable difference between the presidential candidates that seems to have been reflected in the election results.

1 INTRODUCTION

Since the activities of Russian internet trolls were discovered in the 2016 US Presidential elections, the influence of trolls has been studied (Linvill et al., 2019). Social media, e.g., Facebook and Twitter, have become influential platforms of political discourse, but were also misused by "trolls" who manipulated the political exchanges. Trolls are users who create social media accounts in order to post or retweet misleading messages to negatively influence the political process.

Different definitions of "troll" exist. Mojica (2016) focuses on the intentions of the user, while Kumar et al. (2014) use the term "trolling" when a user posts and spreads disinformation. Addawood et al., (2019) defined trolls as user accounts whose sole purpose is to sow conflict and deception, and Jachim et al. (2020) consider trolls as users who identify themselves with a group that wants to cause disruption and trigger conflict in discourse. The Russian Trolls (RTs) were 2,752 Twitter handles

(accounts) identified by Twitter that were allegedly tied to the Internet Research Agency (IRA), known to be a troll farm sponsored by the Russian government, attempting to sow discord among Americans and influence the 2016 US election by spreading disinformation. The networks of these trolls posted inflammatory tweets, such as claims that Democrats are practicing witchcraft. Some trolls created bogus personae pretending to be BLM activists and posted aggressive tweets. Trolls also connected with influencers, e.g. celebrities, to manipulate them and to amplify their malicious intents.

With the rapid data sharing on social media, the impact of trolls can be quite damaging. Thus, the troll-related research challenges include: (1) methods for troll detection for distinguishing troll posts from non-troll posts, and (2) the in-depth analysis of the content of troll posts to further uncover the underlying entities and their relationships in distributed posts by different trolls. With the advances of Machine Learning, models for the detection of trolls or their posts were trained with high accuracy (e.g., Chun et al., 2020).

DOI: 10.5220/0010605403350342 In Proceedings of the 10th International Conference on Data Science, Technology and Applications (DATA 2021), pages 335-342 ISBN: 978-989-758-521-0

Copyright © 2021 by SCITEPRESS - Science and Technology Publications, Lda. All rights reserved

In this paper, we present new approaches of indepth analyses of the Russian Troll dataset, linking disparate tweets to understand the involved entities, and their semantic relationships. We applied several NLP techniques including Named Entity Recognition and Triple Extraction to derive relationships between entities and construct a Knowledge Graph based on the triples for the semantic analysis of troll tweets.

We also performed unsupervised clustering to discover major clusters of troll tweets and to construct a knowledge graph for each cluster that consists of entities, the relations between the entities, and the sentiments expressed by the troll tweets to get more in-depth insights into the operations of RTs. We:

- Integrate the distributed microblog posts (tweets) by different trolls into a Knowledge Graph to understand the entities and their relations/events between entities. The Knowledge Graph allows to focus on the semantic relationships of entities existing in different trolling posts that are not directly visible and therefore usually ignored.
- The semantic approaches include NER and triple extraction, leading to an understanding not only of entities, but also of asserted statements by trolls.
- The interactive visualization of these entityrelationship triples (Subject, Predicate, Object) allows the users to uncover prominent events or claims by trolls.
- The sentiment analysis performed on major troll tweet clusters uncovers the comparative polarizations existing in different troll clusters.

These methods can be applied to any other electoral Twitter dataset for insights.

Section 2 explores previous work on troll research, e.g., troll detection and discovery, especially of right- and left-wing trolls. In Section 3, we detail the dataset used in this work and the text preprocessing steps. In Sections 4 and 5, we introduce the methods used, e.g., Named Entity Recognition, Text Clustering, Sentiment Analysis and Triple Extraction, followed by the results, findings, and future work.

2 RELATED WORK

A number of approaches using AI and Machine Learning (ML) models have been used to classify troll and non-troll tweets. (Chun et al., 2019) trained several ML models and applied them to decide whether a given tweet is a troll tweet. (Addawood et al., 2019) identified linguistic cues as potential markers of deceptive language to distinguish between troll and non-troll tweets. (Monakhov, 2020) proposed a quantitative measure for detecting troll contents, which focused on certain sociolinguistic limitations of troll speech, and discussed two algorithms that both require only 50 tweets to distinguish whether a message is 'genuine' and 'trolllike.' In (Jachim et al., 2020), two automated reasoning mechanisms for detecting and evading trolling detection are presented, TrollHunter and TrollHunter-Evader. While the former reached an accuracy of 98.5% identifying trolls, the latter undermined the performance of the former by 40%, by manipulating the text and hashtags in the tweets. (Seah et al., 2015) detected troll users from the sentiments of the textual content. (Ghanem et al., 2020) identified trolls by studying the effect of a set of text-based features, including affective ones, and proposed ML models that take into account topic information. (Cambria et al., 2010) used Sentic Computing, a new paradigm for the affective analysis of natural language text, to extract semantics and sentics from web-posts and hence protect web-users from getting emotionally hurt by malicious posts.

To deal with troll contents that are not written in English, (Miao et al., 2020) detected troll tweets in a bilingual English and Russian corpus. (Mutlu et al., 2016) measured the awareness level of users in Turkey and around the world in regard to terrorism, based on the results of troll detection. To prevent trolls from influencing public opinion with fake information, methods for discovering or deactivating suspected troll accounts on Twitter have been studied. (Im et al., 2020) developed ML models to predict whether a Twitter handle is a Russian Troll, and the findings imply that many RTs are likely still active today.

The features and semantic patterns of troll tweets have been explored. In (Chun et al., 2020), they not only worked out troll detection, but also successfully classified specific tweets as coming from left trolls or right trolls. (Atanasov et al., 2019) automated the analysis of different behavioral patterns (Left, Right, Newsfeed) observable in the online traces of trolls, by using ML in a realistic setting, in a supervised learning scenario and in a distant supervision scenario. (Iqbal et al., 2020) found patterns and topics in tweet contents and categorized the trolls as *left trolls* or *right trolls*.

Dynamic Exploratory Graph Analysis was proposed (Golino et al., 2020) to discover latent topics in the left troll and right troll tweets. Common topics posted by right trolls include support for Donald Trump and defending political agendas aligned with Trump's proposed policies, including pro-gun, pro-police, anti-terrorism, and anti-Islam policies, etc. These tweets also "expose" and attack Hillary Clinton. As for left trolls, the main topics are Black Lives Matter (BLM), activities against police brutality, and support of black culture and music. Another study (Etudo et al., 2020) showed that the timing of tweets about police brutality by RTs coincided with periods of increased BLM activities. (Badawy et al., 2018) found that RTs had a mostly conservative, pro-Trump agenda and conservatives amplified trolls' messages much more often than liberals.

As we have been looking into political trolls' behavior, political psychology is also worthy of exploration. (Alizadeh et al., 2019) revealed that extremists show lower positive emotions and higher negative emotions than partisan users, but their differences in certainty are not significant. Moreover, while left-wing extremists express more anxiety than liberals, right-wing extremists were lower than conservatives on the scale.

3 DATASET

The dataset we used is derived from the RT tweets made available by NBC News (Popken, 2018). Under the House Intelligence Committee investigation into how RTs have influenced the 2016 US Election, Twitter released almost 3,000 Twitter handles believed to be associated with Internet Research Agency (IRA). These accounts as well as their data were suspended and deleted by Twitter. A team at NBC News was able to reconstruct a dataset consisting of a subset of the deleted data for their investigation and were able to show how these troll accounts went on the attack during the election period. The dataset is freely available and includes 203,482 tweets from 454 Twitter handles.

We used this dataset to understand the underlying entities and relationships among the trolls. In the first step of preprocessing, we removed URLs, Twitter handles and Non-ASCII characters from the tweets, using the 're' package of Python (McKinney, 2017). Repetitive punctuations and spaces were also eliminated. Then we separated camel case words and "sticky" numbers and letters and used other data cleansing steps as needed. Table 1 shows an example. After standard text pre-processing, we were left with 201,366 troll tweets stored in a Python list with 2,624,037 words and 15,586,691 characters.

Table 1: Tweet before and after preprocessing.

Before Preprocessing	After Preprocessing
IGetDepressedWhen someone says	I Get Depressed When
he doesn $\tilde{A}f\hat{A}\phi\tilde{A},\hat{A}\in\tilde{A},\hat{A}^{TM}t$ have	someone says he doesnt
any options except for voting for	have any options except
Trump	for voting for Trump

4 METHODS

4.1 Named Entity Recognition

Named Entity Recognition (Named-entity recognition, n.d.) finds and classifies named entities in text into pre-defined categories, such as person, organization, location, date, time, quantity, etc. We utilized spaCy (spaCy 101, n.d.) to assign named entity labels to our tweets. SpaCy is a powerful, free library for Natural Language Processing (NLP) in Python. Its features include linguistic and more general ML functionalities. There are features that require statistical models (spaCy models, n.d.) to be loaded so that spaCy will be able to predict linguistic annotations, e.g., whether a word is a noun or a verb.

Different languages are supported by spaCy. ML models also differ in format of input data, accuracy, size, speed, etc. Users can choose the model depending on individual cases and the input. Normally a small or default model is a proper option to start with. There are 18 types (Data formats, n.d.) that spaCy can recognize, such as person, event, location, etc. We used the (displaCy Named Entity Visualizer, n.d.) to visualize the labeled entities. Types are color-coded.

4.2 Troll Tweet Clustering

Clustering (Koch, 2020) is used for grouping troll tweets based on their text into groups that contain similar objects. We used K-Means Clustering (kmeans clustering, n.d.). As it requires numerical data for similarity and distance measures, we used TF-IDF, which uses term frequency and inverse document frequency. To implement TF-IDF and clustering, we used scikit-learn tools. We also performed preprocessing for text clustering by removing stop words, numbers, and punctations.

4.3 Sentiment Analysis of Trolls

To understand how Twitter users feel about politics, we measured sentiments expressed by the collected tweets. We used the sentiment analysis tool in the Stanford NLP (Sentiment Analysis, n.d.) package, which uses fine-grained analysis based both on words and labeled phrasal parse trees to train a Recursive Neural Tensor Network (RNTN) model. The model computes the sentiment expressed by a sentence, based on how words compose the meaning of longer phrases. Then the sentiments of the nodes (representing phrases) in the parse tree are composed to predict a sentiment value for the whole sentence. Previous work has indicated that it is possible to achieve an accuracy for fine-grained sentiment labels above 80% (Socher et al., 2013).

The RNTN model works with a single sentence at a time. To analyze tweets that include more than one sentence, we converted periods, question marks and exclamation marks into semicolons. Then tweets are labeled either as "Very negative," "Negative," "Neutral," "Positive" or "Very positive" (Table 2).

Table 2: Sentiment analysis of example trolls.

Text	Sentiment
Sore loser Obama turns to Russian hacking to delegitimize Trump's triumph;	Very negative
Hillary Clinton And you have turned the Middle East into a living hell;	Negative
Trump Signs Obamacare Executive Order	Neutral
In light of Hillary's FBI investigation you can change your early vote in these states;	Positive
real Donald Trump is brilliant and has amazing	Very
insight; He's going to be a fantastic President;	positive

We analyzed the degree of negative polarization toward a candidate. The higher the negative polarization, the bigger the negative influence the readers were exposed to with regards to the candidate, thus, became more likely to vote against him/her. To characterize the degree of negative polarization in normalized sentiments, we used the *concern index*, that we previously defined (Ji et al., 2013), as follows:

CI = N/(N+P)

N is the count of negative tweets + very negative tweets; P = #(positive + very positive tweets).

4.4 Triple Extraction

To understand the semantic relations between two entities, we use a triple which codifies a statement about the entities in the form of *subject–predicate– object* (Hitzler et al., 2014). To determine the relations between entities in tweets (e.g., between two people), we extracted such triples from tweets. We used the Stanford Open Information Extraction system (Stanford Open Information Extraction, n.d.) for this. Multiple triples can be extracted from one tweet through repeated split operations to capture several relations in a tweet. Tweets are parsed into sentences. Traversing a dependency parse tree recursively, the algorithm predicts at each step whether an edge should yield an independent clause (Angeli et al., 2015).

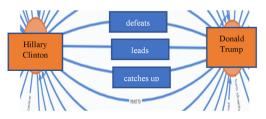


Figure 1: Donald Trump (Subject) relates to Hillary Clinton (Object) with different relations (excerpt from Neo4j visualization, post-edited for readability).

Clauses are shortened into fragments, and fragments are segmented into OpenIE triples. For example, triples extracted from "Born in Boston, he is a US citizen" would be (he, Born in, Boston) and (he, is, US citizen). The triples (typically) retain the core semantics of the original sentence. A set of triples is stored as a CSV file with three columns.

4.5 Knowledge Graph for Relationships

A large triple set with information about the same entity spread out over many rows is not conducive to comprehension. We used Knowledge Graph and visualization to collect all information about one entity (one concept as one node) at one place, for understanding the entity-to-entity relationships.

A Knowledge Graph represents a collection of interlinked entity descriptions. Inside the graph there are entities such as real-world objects and events or abstract concepts stored, and they are interlinked with relations to form a network. As the semantic web is developing, Knowledge Graphs are often associated with linked data, focusing on the connections between entities and concepts. (Ehrlinger & Wöß, 2016; Soylu et al., 2020)

In our work, the transformation from text to a Knowledge Graph (KG) is achieved as follows. Every subject and every object becomes a node in the graph. Every relation becomes a link, forming larger graphs with overlapping nodes in several steps. For example, two triples *(Anthony Wiener, Criticize, Hillary Clinton)* and *(Hillary Clinton, Delete, Email)*, together can form a larger KG by sharing "Hillary Clinton."

In a visual representation of such a graph in Neo4j nodes appear commonly as ovals and links as arrows pointing from the subject node to the object node.

When a specific entity occurs in many rows of the CSV file (in our case, e.g., "Hillary Clinton"), we want to represent all instances by the same node. Neo4j offers a setting that automatically merges identical entities into one node. The graph data is accessible by its own query language, called Cypher (Cypher (query language), n.d.). Having a graph representation makes it possible to answer many questions of interest about a tweet set with little visual effort. For example, we can determine which entities have many relations, what kinds of relations they are, and whether more of these relations are outgoing or incoming. For instance, Figure 1 shows the Neo4j relations between Donald Trump and Hillary Clinton, such as "defeats," "leads," and "catches up to", etc., (entity labels are represented in textboxes for readability). Collecting all these relations next to each other in a graph provides a rich picture of how two entities in the real world connect to each other, according to the opinions of Twitter users. Similarly, the conceptual distance between two entities can be seen in a graph as the minimal number of links that have to be traversed to get from one entity to the other.



Figure 2: Named Entity Recognition and Label Visualization.

5 RESULTS

5.1 Named Entities in Trolls

The six most common entity types recognized in our dataset are shown in Table 3. Figure 2 shows examples of the occurrences of different types of entity labels.

Figure 3 shows the counts of person entities extracted, with the two presidential candidates topping the frequencies of being mentioned, and "Hillary Clinton" appearing more often than "Donald Trump." This confirms the hypothesis that this dataset is election-related. According to the aggregated statistics "Clinton" appears more often than "Trump," thus we can say that Clinton (and family) are more of a target of Russian Trolls than Trump (and family). Table 3: Six of 18 Named Entity types.

Entity Type	Count
Person	99,273
Org	60,596
Gpe (Geopolitical location)	30,466
Cardinal	30,354
Date	23,727
Norp (Nation/Religion)	17,455

5.2 Clustering of Trolls

In the K-Means algorithm, the value of K depends on how many clusters we want to partition the set of all tweets into. This requires a trial-and-error approach. In the beginning we set K=6, however, results were not intuitive. As we stepwise reduced K to 3, this dataset was naturally grouped into three clusters. One resulting cluster of 16,851 tweets is mainly about Clinton. Another cluster of 30,111 tweets is about Trump. The largest cluster with 154,404 tweets relates to Obama and other topics. This result enabled us to separately look into how each of these three person entities was portrayed by RTs. We collected the top 15 terms of each cluster to obtain a general understanding of the topic (Table 4). We can easily identify in Cluster 1 the Trump-related tweets, Cluster 2 contains Clinton-related tweets and Cluster 3 is on Obama and others. Figure 4 shows the word clouds for Clinton and Trump.

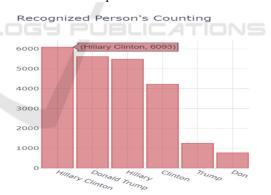


Figure 3: Top 6 Frequencies of 'PERSON' entity.

Table 4: Top 15 terms in each cluster.

Cluster	Frequent terms
1 (Trump)	trump, donald, real, president, vote, politics, say, america, clinton, maga, win, media, make, obama, pence
2 (Clinton)	hillary, clinton, trump, email, campaign, vote, prison, president, trust, obama, thing, debate, say, politics, crooked
3 (Others)	obama, word, make, people, day, like, thing, say, know, love, news, black, life, new, want

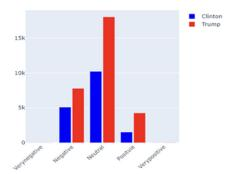


Figure 5: The sentiment distribution in Trump cluster (red), and in Clinton cluster (blue).

We extracted 428,729 triples from our dataset of 201,365 troll tweets. The triples directly and concisely show entities, e.g., persons or organizations, and the relations between them. Table 5 shows examples of extracted triples with entities from the Clinton and Trump clusters, including relations between Clinton and email, between Clinton and foundation, between Trump and media, and between Trump and presidency.

Example Triples from Clinton cluster				
subject	relation	object		
Hillary Clinton	delete	email		
Clinton	order destruction	email		
Clinton foundation	is most corrupt	enterprise in political history		
Clinton foundation	employ	Muslim brotherhood official		
Example Triples from Trump cluster				
Trump	lash out at	media		
Trump	trash	mainstream media		
Trump	is	worst president		
Trump	Keep workplace protection for	LGBTQ Americans		

Table 5: Example triples extracted from the tweets.

The Knowledge Graph of triples (visualization of the graph is omitted) shows the frequent relations existing between "Trump" and "media." With main relations such as "trash," "lash out at," and "attack," Russian Trolls tried to create the impression that there existed conflicts between Trump toward and the media.

6 CONCLUSIONS AND FUTURE WORK

An elaborate combination of Knowledge Graph and

Natural Language Processing methodologies, such as Named Entity Recognition, (subject, predicate, object) triple extraction, and sentiment analysis, has been applied in this paper to further understand the semantic relationships among entities in trolls. The Knowledge Graph approach has been conducted to further understand the events or statements expressed in the triple relationships among different entities in troll tweet sets from the 2016 Presidential Election. The trolls targeted one candidate, Hillary Clinton, and her family, by repeatedly accusing her of the "emailgate scandal" and of misuse of the Clinton foundation, etc. The concern index in the Clinton cluster of troll tweets was the highest, and over 10% higher than in the other two clusters, which shows that Russian Trolls had used many more negative terms portraying Clinton than Trump.

We plan to further validate the effectiveness of the Knowledge Graph approach to integrating microblogging posts that are often not connected to each other, as they are coming from many different accounts. We seek to uncover more of the underlying semantic relationships among entities in such Knowledge Graphs.

Other future work includes: (1) applying the Knowledge Graph approach to other election and troll datasets, such as tweets from Alt-Right and Alt-Left groups; (2) building more accurate Machine Learning models that are location and language sensitive (e.g., by country) and comparing their influences; (3) distinguishing between professional trolls and amateur trolls; (4) an analysis of statistical significance of differences observed; (5) semantic deduplication (i.e., which "Trump" is "Donald Trump" and which is another member of the Trump family); (6) extension to non-Russian trolls; and (7) a deeper analysis of insights that can be gained from the KGs.

ACKNOWLEDGEMENTS

This work partially supported with grants from NSF CNS 1747728, NSF CNS1624503, and NRF-Korea: 2017S1A3A2066084.

REFERENCES

Addawood, A., Badawy, A., Lerman, K., and Ferrara, E. (2019). Linguistic Cues to Deception: Identifying Political Trolls on Social Media. Proceedings of the International AAAI Conference on Web and Social Media, 13(01), 15-25. Retrieved from ojs.aaai.org/index.php/ICWSM/article/view/3205

- Alizadeh, M., Weber, I., Cioffi-Revilla, C. et al. Psychology and morality of political extremists: evidence from Twitter language analysis of alt-right and Antifa. EPJ Data Sci. 8, 17 (2019). https://doi.org/ 10.1140/epjds/s13688-019-0193-9
- Angeli, G., Premkumar, M. J. J, Manning, C. D. (2015). Leveraging Linguistic Structure for Open Domain Information Extraction. Proc. of the 53rd Ann. Mtg. of the ACL and the 7th Int. Joint Conference on Natural Language Processing (V. 1) (pp. 344–354). Beijing, ACL.
- Atanasov, A., Morales, G., & Nakov, P. (2019). Predicting the Role of Political Trolls in Social Media. ArXiv, abs/1910.02001.
- Badawy, A., Ferrara, E., and Lerman, K., (2018) "Analyzing the Digital Traces of Political Manipulation: The 2016 Russian Interference Twitter Campaign," IEEE/ACM Int. ASONAM, pp. 258-265, 2018.
- Cambria, E., Chandra, P., Sharma, A., Hussain, A. (2010). Do Not Feel The Trolls. CEUR Workshop Proceedings. 664.
- Chun, S. A., Holowczak, R., Dharan, K. N., Wang, R., Basu, S., & Geller, J. (2019). Detecting political bias trolls in Twitter data. In A. Bozzon, F. J. D. Mayo, & J. Filipe (Eds.), WEBIST 2019 - Proc. of the 15th Int. Conf. on Web Information Systems and Technologies (pp. 334-342).
- Cypher (query language). (n.d.). Retrieved from Wikipedia: https://en.wikipedia.org/wiki/Cypher_(query_language)
- Data formats. (n.d.). Retrieved from spacy.io: https://spacy.io/api/data-formats#named-entities
- displaCy Named Entity Visualizer. (n.d.). Retrieved from explosion.ai/: https://explosion.ai/demos/displacy-ent
- Ehrlinger, L. and Wöß, W. (2016). Towards a Definition of Knowledge Graphs.
- Etudo, U., Yoon, V.Y., Yaraghi, N. (2019). From Facebook to the Streets: Russian Troll Ads and Black Lives Matter Protests. HICSS.
- Fivethirtyeight, Russian-troll-tweets, https://github.com/ fivethirtyeight/russian-troll-tweets/ Retr. 1/ 2019.
- Ghanem B., Buscaldi D., Rosso P. (2020). TexTrolls: Identifying Trolls on Twitter with Textual and Affective Features. In: Proc. Workshop on Online Misinformation- and Harm-Aware Recommender Systems (OHARS), Co-located with RecSys 2020, CEUR Workshop Proceedings.CEUR-WS.org, vol. 2758, pp. 4-22
- Golino, H., Christensen, A., Moulder, R., Kim, S., Boker, Steven. (2020). Modeling latent topics in social media using Dynamic Exploratory Graph Analysis: The case of the right-wing and left-wing trolls in the 2016 US elections. 10.31234/osf.io/tfs7c.
- Hitzler, P., Lehmann, J., Polleres, A. (2014). Logics for the Semantic Web, Editor(s): Jörg H. Siekmann, Handbook of the History of Logic, North-Holland, Volume 9, Pages 679-710.

- Im, J., Chandrasekharan, E., Sargent, J., Lighthammer, P., Denby, T., Bhargava, A., Hemphill, L., Jurgens, D., & Gilbert, E. (2020). Still out there: Modeling and Identifying Russian Troll Accounts on Twitter. 12th ACM Conference on Web Science.
- Iqbal, S., Keshtkar, F., Chun, S. A. (2020) Extract Semantic Pattern from Trolling Data, FLAIRS-33 (pp. 509-514).
- Iqbal, S., Chun, S. A., Keshtkar, F. (2020) Using Computational Linguistics to Extract Semantic Patterns from Trolling Data.Proceedings of IEEE 14th International Conference on Semantic Computing (ICSC 2020): 369-374
- Jachim, P., Sharevski, F., Treebridge, P. (2020). TrollHunter [Evader]: Automated Detection [Evasion] of Twitter Trolls During the COVID-19 Pandemic. New Security Paradigms Workshop (pp. 59-75). New York, NY: ACM.
- Ji, X., Chun, S. A., and Geller, J., "Monitoring Public Health Concerns Using Twitter Sentiment Classifications," 2013 IEEE International Conference on Healthcare Informatics, Philadelphia, PA, USA, 2013, pp. 335-344, doi: 10.1109/ICHI.2013.47.
- Kersting, J., Geierhos, M. (2020). Neural Learning for Aspect Phrase Extraction and Classification in Sentiment Analysis. The 33rd International FLAIRS (pp. 282-285).
- K-means clustering. (n.d.). Retrieved from Wikipedia: https://en.wikipedia.org/wiki/K-means_clustering
- Koch, K., 2020. A Friendly Introduction to Text Clustering, https://towardsdatascience.com/a-friendly-introduction -to-text-clustering-fa996bcefd04, Retrieved Jan. 29, 2021.
- Kumar, S., Spezzano, F., Subrahmanian, V.S., 2014. Accurately detecting trolls in slashdot zoo via decluttering. In Proc. of ASONAM '14, 188–195, Beijing, China.
- Lewinski, D., Hasan, M. R., "Russian Troll Account Classification with Twitter and Facebook Data", arXiv e-prints, 2021.
- Linvill, D., Boatwright, B., Grant, W., Warren, P. (2019). "The Russians are Hacking my Brain!" investigating Russia's internet research agency twitter tactics during the 2016 US presidential campaign. Computers in Human Behavior. 99. 10.1016/j.chb.2019.05.027.
- Miao, L., Last, M., Litvak, M. (2020). Detecting Troll Tweets in a Bilingual Corpus. Proc. of the 12th Language Resources and Evaluation Conf. (pp. 6247– 6254). Marseille, France: European Language Resources Association.
- McKinney, W., 2017. Python for Data Analysis, Data Wrangling with Pandas, NumPy, and IPython. O'Reilly.
- Mojica, L. G., 2017. A Trolling Hierarchy in Social Media and a Conditional Random Field for Trolling (Richard Socher, 2013) Detection, arXiv:1704.02385v1 [cs.CL].
- Monakhov, S. (2020) Early detection of internet trolls: Introducing an algorithm based on word pairs / single words multiple repetition ratio. PLoS ONE 15(8): e0236832. https://doi.org/10.1371/journal.pone.0236 832

DATA 2021 - 10th International Conference on Data Science, Technology and Applications

- Mutlu, B., Mutlu, M., Oztoprak, K., Dogdu, E. (2016). Identifying Trolls and Determining Terror Awareness Level in Social Networks Using a Scalable Framework. 10.1109/BigData.2016.7840796.
- Named-entity recognition. (n.d.). Retrieved from wikipedia: https://en.wikipedia.org/wiki/Named-entity recognition
- Popken, B "Twitter deleted 200,000 Russian troll tweets. Read them here.," (2018). Available: https://www.nbc news.com/tech/social-media/now-available-more-200-000-deleted-russian-troll-tweets-n844731.
- Seah, C. W., Chieu, H. L., Chai, K. M. A., Teow, L., Yeong, L. W. "Troll detection by domain-adapting sentiment analysis," 2015 18th International Conference on Information Fusion (Fusion), Washington, DC, USA, 2015, pp. 792-799.
- Socher, R., Perelygin, A., Wu, J., Chuang, J., Manning, C. D., Ng, A., Potts, C. (2013). Recursive Deep Models for Semantic Compositionality Over a Sentiment Treebank. Proc. of the 2013 Conf. on Empirical Methods in Natural Language Processing (pp. 1631– 1642). Seattle, Washington.
- Soylu, A., Corcho, O., Elvesaeter, B., Badenes-Olmedo, C., Yedro, F., Kovacic, M., Posinkovic, M., Makgill, I., Taggart, C., Simperl, E., Lech, T., Roman, D. (2020). Enhancing Public Procurement in the European Union through Constructing and Exploiting an Integrated Knowledge Graph.
- Roeder, O., 2018. Why We're Sharing 3 Million Russian Troll Tweets https://fivethirtyeight.com/features/whywere-sharing-3-million-russian-troll-tweets/, retrieved 6/3/2019.
- Sentiment Analysis. (n.d.). Retrieved from stanford: https://nlp.stanford.edu/sentiment/
- spaCy 101: Everything you need to know. (n.d.). Retrieved from spacy.io: https://spacy.io/usage/spacy-101
- Stanford Open Information Extraction. (n.d.). Retrieved from https://nlp.stanford.edu/software/openie.html
- Trained Models & Pipelines. (n.d.). Retrieved from spacy.io: https://spacy.io/models
- Wikipedia contributors, 2019. Internet Research Agency. In Wikipedia, The Free Encyclopedia. https://en.wikipe dia.org/w/index.php?title=Internet_Research_Agency &oldid=900092717, Retrieved June 3, 201.