The Influence of Covid-19 on the Public Debt Growth and Default Risk: A Fiscal Sustainability Analysis

George Abuselidze[®]

Batumi Shota Rustaveli State University, Ninoshvili street 35, Batumi, Georgia

Keywords: Public Debt, Sovereign Debt, Debt Management, Default Risk, Fiscal Sustainability.

Abstract: This topic is relevant due to the fact that Georgia's public debt is increasing from year to year, and there is a lack of comprehensive research on the public debt management. The problem is how to assess whether or not the public debt is managed properly. The purpose of this article is to analyse and evaluate the Georgia public debt management by developing a public debt management assessment model. The paper deals improving mechanisms of State Debt management and determining its importance for economic development of the country. It is offered in the future decisions, related to Georgia public debt management, to take into account the burden of public debt to future generations.

1 INTRODUCTION

The global financial crisis of 2007-2008 and global pandeconomic crisis of 2019 (Abuselidze & Mamaladze, 2020; Abuselidze & Slobodianyk, 2021) made a negative impact on Georgia's fiscal sustainability, which reflected in state budget deficit and large-scale growth of state debt levels. Although the current level of state debt is in a reasonable interval, considering sharp social orientation of fiscal policy since 2012, planned rate of fiscal consolidations and the fiscal limits determined by the "Act Economic Freedom", of independent assessment and analysis of fiscal sustainability for medium and short term periods gains special importance. Fiscal or state finance stability is the ability of the state to maintain its current expenses, taxes and other economic policies in long term, without risking state's ability to pay debts, or to refuse to pay certain liabilities and budget expenses (incl. pensions, health care, etc.).

2 METHODOLOGICAL FOUNDATIONS

Study was conducted by means of qualitative and quantitative methods. The logic of theoretical

analysis consists on the systemization of scientific literature on public debt management assessment criteria, indicators and methods; as well as analysis and synthesis of evaluation criteria and indicators. Empirical research is based on information from the Ministry of Finance (2020), the Ministry of Economy and Sustainable Development (2020), the National Bank (2020), the Parliament (2018; 2019) and the Georgian Department of Statistics (2020). My research shows that management of public debt in 2009-2019 years was as acceptable by public debt structure, indicators and its compliance with the thresholds, and by public debt growth rates. Issues of State debt management were studied by economy scientists, among them Alesina et al., (1992), Bhandari, Evans (Bhandari et al., 2017), Denison and Guo (2015), Di Bartolomeo and Di Gioacchino (2008), Dunaev (2013), Dutta (2018), Faraglia et al., (2010), Fastenrath et al., (2017), Hackbart and Denison (2014), Kim and Lim (2018), Livne and Yonay (2016), Mareček and Machová (2017), Scott-Clayton and Zafar (2019), Trampusch (2015), Werner (2013; 2014) and others. In their scientific researches, they have deeply disclosed issues of state long-term debt, Management Challenges, theory of debt management, Enhanced debt management, sustainable financial architecture, defined problem issues in this area, however, the impact of debt

Abuselidze, G.

DOI: 10.5220/0010587501510159

In Proceedings of the International Scientific and Practical Conference on Sustainable Development of Regional Infrastructure (ISSDRI 2021), pages 151-159 ISBN: 978-989-758-519-7

Copyright (C) 2021 by SCITEPRESS - Science and Technology Publications, Lda. All rights reserved

^a https://orcid.org/0000-0002-5834-1233

The Influence of Covid-19 on the Public Debt Growth and Default Risk: A Fiscal Sustainability Analysis.

management on the economic and financial stability requires continuous improvement and research.

3 RESULTS AND DISCUSSION

For the management and service of State Debt, its quantitative calculation and reflection, it is necessary to define what is actually a State Debt and which major components are included in it.

With a State Debt definition, the WGPD (Working Group on Public Debt) of the INTOSAL (International Organization of Supreme Audit Institutions) suggests, State Debt is defined as the sum of optional and direct liabilities taken by state institutions (INTOSAI-Public Debt Committee). With the Definition provided by the International Monetary Fund (IMF), the State Debt is defined as the sum of debt of government sector and state corporation, where the debt of the state sector combines the unity of the debts of the country's central, autonomous republics and local authorities, and the state corporation's debt combines the debt of financial and non-financial corporations and the various financial institutions" (Definitions and Accounting Principles, 2013).

According to the Law of State Debt of Georgia (Legislative Herald of Georgia, 2016), the State Debt is defined as "The debt in national currency, taken by other institutions with the name of Georgia and guarantee of Ministry of Finance, also the debt taken by Financial Ministry, with the name of Georgia, using state securities in national or foreign currency, in addition the State Debt includes total amount of state domestic and foreign debt received from the financial resources approved by the International Monetary Fund" (Transparency International Georgia, 2019).


The definitions that offer international financial institutions are sharply different from the definition provided by the Georgian legislation. In particular, under the legislation of Georgia the state liabilities portfolio does not take into account the state nonfinancial corporations liabilities, also the credit liabilities of enterprises created by the state share participation is not considered as part of State Debt. This is attached to the state sector liabilities by definition of the International Monetary Fund. Under the INTOSAI definition, it is a state obligation.

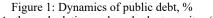
The funds attracted by the State Debt are an important source of budget financing and at the initial stage of the budget planning process, It is important for the country to properly determine the debt needs in order to avoid liquidity risk and paying extra expenses due to large amounts of debt, as long as the State Debt management process implies development and implementation of debt management strategy.

Generally, the initiator of taking foreign debt, if it is considered as a source of funding of the budget, is the Ministry of Finance, and if it is taken for funding some investment projects, the role of the initiator becomes a specific spending institution.

According to the 6th chapter of the budget project of 2018, 86% of the debt, 1,074,800.0 GEL was allocated to the Ministry of Regional Development and Infrastructure of Georgia (this indicator is 1,062,680.0 GEL in 2019), taking into consideration the funds allocated for the defense, education, energy and agriculture ministries for infrastructural development, Overall, 95% of the total volume of debt is financed to cover the expenditure incurred in this direction (Transparency International Georgia, 2019).

The total volume of State Debt in the current year is 2.04, 2019 forecast for 2.3 billion GEL (State audit office of Georgia 2014, 2015; Analytical portal of state audit office of Georgia, 2020; Budget monitor, 2020; Legislative Herald of Georgia, 2018) this is 245 million GEL higher than the previous year's figure. The trend of decrease is reflected in the volume of credit supporting credits, but the share of long-term and investment credits increases (Analytical portal of state audit office of Georgia, 2020) (see Figure 1).





Source: Author calculation on base budget monitor (2020).

According to the 2018 Budget project law (Legislative Herald of Georgia, 2018), 790 million GEL is allocated for the reduction of State Debt, which is approximately 18% higher than the same in 2017 (see Figure 2).

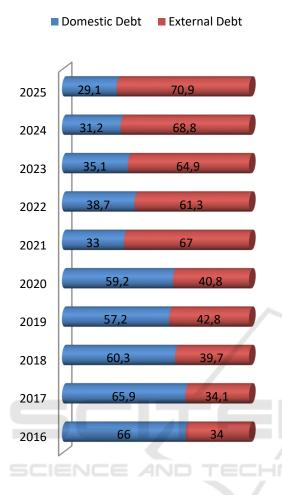


Figure 2: Public debt service, % Source: author calculation on base budget monitor (2020).

Depending on the foregoing, even though the volume of debt increases, the funds allocated for its cover are increased. The increase in liabilities is due to attract investment credits and according to the budget classification, the share of debt taken to finance current expenditures is minimal. It shows that if the current expenditure will be planned effectively, the government's savings will be increased and converted into investments, as a result, the state will need less debt to finance investment projects. There is no connection between the State Debt and the current expenses, but if the funds needed to finance the projects defined by the budget classification could not be obtained, it will be necessary to reduce the ongoing expenditures. One of the most important tasks for Georgia is to increase the share of state budget revenues and related expenditures in the overall domestic product (Abuselidze, 2020).

With the mobilization of internal resources, according to the 2019 budget draft law, tax revenues are increased compared to the previous year (State audit office of Georgia), while the share of grants is characterized by a decrease in trend, State Debt levels are still increasing 44.6% of GDP which is less than 60% of the level defined by the Organic Law on Economic Freedom Act in Georgia and If we take into account that the level of State Debt service is proportional to debt, the country has the opportunity to take additional debt over the next few years, However, a change in the Law on Economic Freedom must be taken into account which implies a abolition 30% margin for budget expenditures in respect of GDP (Legislative Herald of Georgia, 2018), which means the absence of another powerful control over the efficient spending of funds (Fig. 3).

External Debt, % GDP Public Debt, % GDP

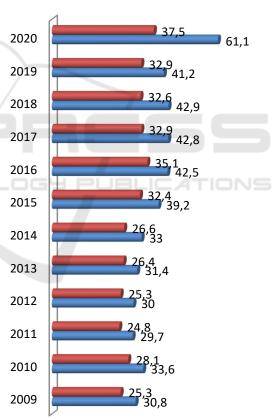


Figure 3: Dynamics of Public Debt, % GDP Source: Author calculation on based of Ministry of Finance of Georgia (2020).

In line with the assumed impact of GDP growth on declining public debt to GDP ratio, the scatter diagram indicates that the decrease of public debt to GDP ratio is only possible through increase in investment activity. The primary budget deficit did not have significant influence on public debt in New Member States countries (EU). The external debt positively influenced public debt taking into account large capital inflows before the crisis (Pecaric *et al.*, 2018).

Optimal amount of debt needs and optimal ratio with GDP should be determined correctly so that it is necessary to maintain the data base of the State Debt for the current and previous years, to get detailed information about the priorities and needs of a particular field of economy.

The procedure for determining debt needs is desirable to be regulated by special rules, in order to ensure transparency of the process, but the most important is the establishment of the State Debt definition clearly and its compliance with international standards, the fact that the debt of nonfinancial corporations and enterprises, created by the State's participation, does not take into account the total amount of the State Debt, creates a threat to poorly evaluated debt sustainability.

After the study of existing literature about sustainable development (Dodds, 2008; Bell & Morse, 2004; Logar, 2010), it is considered that there is no universally accepted definition of sustainability. However, according to Blanchard's definition (Blanchard, 1985; 1990), sustainability is achieved when the government avoids accumulating large volume debts based on current policy, more specifically, sustainable fiscal policy implies returning Debt/GDP ratio to its initial level.

In our opinion, Blanchard's (Blanchard, 1985; 1990; 2019) definition is inaccurate due to the following circumstances: first of all, there is no theoretical and practical reason why Debt / GDP ration should return to its initial level or any other stable level, that will be lower or higher compared to initial level. Second, the policy on the first stage may consider increasing debt ratio to a level that can actually be evaluated as an overly high and on next step reducing debt level and returning to "safe" level.

For assessing fiscal challenges in medium term is used indicator, based on which existing budget deficit (structural initial balance) correction level is calculated, that is necessary to achieve the desired level of state debt at certain time. Hereby, the best way to get rid from this is taking new loan that exceeds amount repayment of principal and interest of the credit, as well as other forms of capital outflow from the country, that can be presented with the following formula:

$$RT=L-S+O$$
 (1)

Where:

- L Volume of new credits;
- S Amount paid for credits;
- O Flow of capital from debtor country.

If RT>0, then volume of new credits, that debtor is taking, exceeds the payments and there is a resource outflow. When RT<0, it means recently received credits don't cover principal of credit and service costs, i.e. there is a capital outflow from debtor countries.

The debtor country will not refuse returning loan, until receiving resources from creditors (e.g. Greece), i.e. until RT>0. The debtor will always fulfill the contract of returning principal and service costs, if receives new loans from creditor.

Based on practices used by European Commission (2009; 2012) fiscal sustainability based on calculation of indicator is assessed as following: 1. If the value of indicator is lower than 20, the country is rated as low risk. 2. If indicator value is between 20 and 60, the country is rated as medium risk. 3. If indicator value is more than 60, the country is rated as high risk.

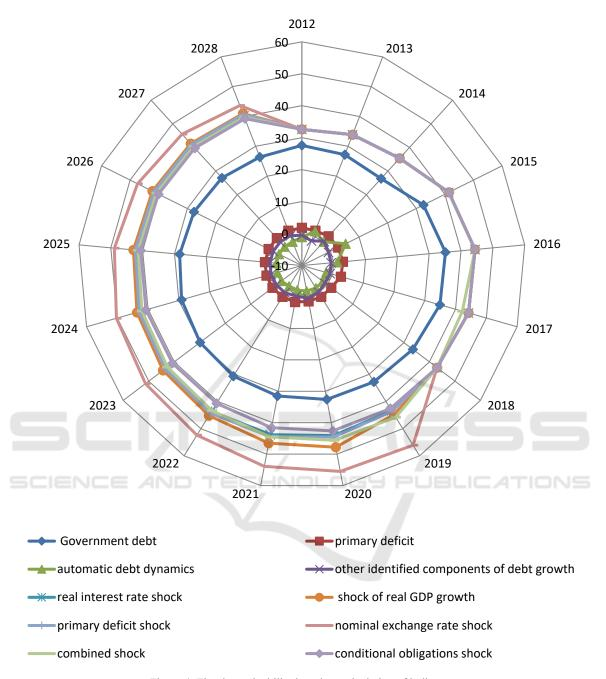


Figure 4: Fiscal sustainability based on calculation of indicator

According to the data of 2019, percentage of government debt to GDP ratio was 42.6%, of which 32.8% was foreign debt. The results of the shocks used to assess sustainability analysis based on actual and forecast data on government debt for 2012-2028 give a satisfactory picture (see Figure 4). According

to all scenarios, government debt to GDP is growing, but steadily maintains a declining trend. It should be noted that in the case of any scenario, the government's debt to GDP does not reach the critical limit. However, the country is rated as medium risk (see Figure 5).

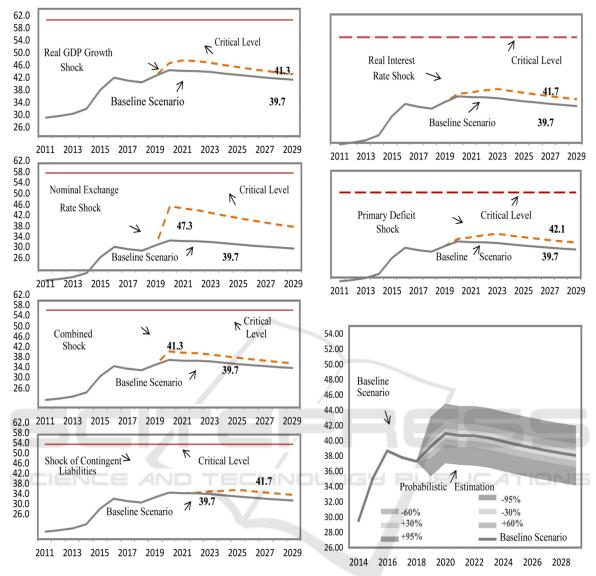


Figure 5: State Debt Management Source: Author calculation on based Ministry of Finance of Georgia (2020)

While fiscal sustainability analysis, inter-temporal budget restriction or intermediate equilibrium condition determines equivalence between initial debt level and present value of primary proficiencies of future period budgets'. This condition was presented by Bohn (2005) with the following formula:

$$B_t = \sum_{i=1}^{\infty} (1+r)^{-i} P B_{t+1}$$
(2)

Where:

 B_t - state debt/ GDP, r - real interest rate. PB_{t+1} - Primary Balance, that represents difference between state revenues and expenditures (excluding interest expenses).

Studies to assess sustainability in the fiscal policy is mainly based on assessing the necessary level of reduction in the budget deficit to ensure sustainability in fiscal policy, based on fiscal gap indicator calculation.

Sustainability indicator calculates the difference between the current state of the budget deficit (initial structural balance) and budget initial balance for debt level stabilization, for ensuring fiscal sustainability in long-term period. Sustainability indicator can be determined by the following formula: "ITGAP = " (("Real interest rate - Real GDP growth rate")" (" \sum_{i} "i = 1" ^" ∞ " \equiv ("1 + Real interest rate")^" - i" "Primary Balance - " \sum_{i} "i = 1" ^" ∞ " \equiv ("1 + Real GDP growth rate" /"1 + Real interest rate")" iPrimary Balance)") /"1 + Real GDP growth rate"

However, corrective measures to achieve fiscal sustainability can be done in various ways. In particular, by increasing the tax revenues (typically on the basis of optimal tax pressure formations) (Abuselidze, 2020), or/and by efficiencies social or infrastructural expenses (Abuselidze, & Mamuladze, 2020; Abuselidze, Surmanidze, 2020; Abuselidze, 2019, 2021). When choosing policy, we should keep into consideration its potential impact on economic or fiscal sustainability. Causality between public debt and economic growth can only be explained by understanding the process of creation and change in private debt. Keen provides theoretical framework, concluding that private debt change influences employment, whereby the crisis begins when private debt to GDP starts declining, i.e. when private sector starts deleveraging and public debt starts growing as a response to rising unemployment (Pecaric et al., 2018). According to Cecchetti et al., (2011) hold that the high indebtedness may significantly increase the risk premium influencing the future financing activities. Kumar and Woo (2010) concluded that the negative influence of high government indebtedness can be linked to the decline in work productivity due to the decline of investment activities, i.e. the accumulation of fixed capital. In our opinion, for overcoming the fiscal breakdown and decrease deficit, more increase of tax burden can cause slowdown in economic growth, which will have negative impact on medium and long-term sustainability. In our opinion, we can consider optimal tax burden such conditions when favourable economic environment is achieved for the best functioning of economy and business building, i.e. tax shall be optimal both for the state in whole and for certain businessmen. Such level is the state of simultaneous growth of budget revenues and output and we consider, it is possible at 38.2% tax burden.

4 CONCLUSIONS

The budget planning is a complex process, determining the State Debt forecast parameters and maintaining them, helps with achieving a set of macroeconomic indicators. It is an important precondition for maintaining taken political course.

In the light of all above, the executive authorities of the country must address the debt only if the priority directions of the country are required to finance and if the mobilization of tax revenue is not sufficient for adequate financing of programs, subprograms and measures. In addition, due to the specifics of the program budget, the operational balance of the state budget of the country is negative because of the need to first of all expenditures. This, in turn, requires mobilization of sources of financing, including taking a debt.

REFERENCES

- Abuselidze, G., (2019). Modern Challenges of Monetary Policy Strategies: Inflation and Devaluation Influence on Economic Development of the Country. Academy of Strategic Management Journal, 18(4):1-10.
- Abuselidze, G. (2020). Optimality of Tax Policy on the Basis of Comparative Analysis of Income Taxation. *European Journal of Sustainable Development*, 9(1):272-293. doi:10.14207/ejsd.2020.v9n1p272
- Abuselidze, G., Mamaladze, L. (2020). The Impact of the COVID-19 Outbreak on the Socio-Economic Issues of the Black Sea Region Countries. *Lecture Notes in Computer Science*, 12253:453-467. doi:10.1007/978-3-030-58814-4 32
- Abuselidze, G., Surmanidze, M. (2020). Analysis of Performance Efficiency of Legal Entities of Public Law and Non-Profit Legal Entities under the Central and Local Government Bodies: in Terms of the Transformation of Georgia with the EU. *Proceedings of the 5th International Conference on European Integration*, 23-35. doi:10.31490/9788024844565
- Abuselidze, G., Mamuladze, L. (2020). The Peculiarities of the Budgetary Policy of Georgia and the Directions of Improvement in Association with EU. SHS Web of Conferences, 73, 01001. doi:10.1051/shsconf/20207301001
- Abuselidze, G., Slobodianyk, A. (2021). Pandeconomic Crisis and Its Impact on Small Open Economies: a Case Study of COVID-19. Advances in Intelligent Systems and Computing, 1258:718-728. Springer, Cham. doi:10.1007/978-3-030-57450-5 61
- Abuselidze, G. (2021). The Impact of Banking Competition on Economic Growth and Financial Stability: An Empirical Investigation. *European Journal of* Sustainable Development, 10(1):203-220. doi:10.14207/ejsd.2021.v10n1p203

ISSDRI 2021 - International Scientific and Practical Conference on Sustainable Development of Regional Infrastructure

- Alesina, A., Broeck, M. D., Prati, A., Tabellini, G., Obstfeld, M., Rebelo, S. (1992). Default Risk on Government Debt in OECD Countries. *Economic Policy*, 7(15):427-463. doi:10.2307/1344548
- Analytical portal of state audit office of Georgia (2020). Budget Monitor. Retrieved from: https://budgetmonitor.ge/en/home
- Bell, S., Morse, S. (2004). Experiences with sustainability indicators and stakeholder participation: a case study relating to a 'Blue Plan' project in Malta. *Sustainable development*, 12(1):1-14. doi:10.1002/sd.225
- Bhandari, A., Evans, D., Golosov, M., Sargent, T. J. (2017). Fiscal policy and debt management with incomplete markets. *The Quarterly Journal of Economics*, 132(2):617–663. doi:10.1093/qje/qjw041
- Blanchard, O. J. (1985). Debt, deficits, and finite horizons. Journal of political economy, 93(2):223-247. doi:10.1086/261297
- Blanchard, O. J. (1990). Suggestions for a New Set of Fiscal Indicators. OECD Economics Department Working Papers 79, (OECD Publishing, Paris, 1990). doi:10.1787/435618162862
- Blanchard, O. (2019). Public Debt and Low Interest Rates. *American Economic Review*, 109(4):1197-1229. https://www.aeaweb.org/articles?id=10.1257/aer.109.4 .1197.
- Bohn, H. (2005). The Sustainability of Fiscal Policy in the United States. CESifo Working Paper Series. 1446.
- Budgetmonitor (2020). Dynamics of public debt. https://budgetmonitor.ge/en/debt
- Cecchetti, S. G., Mohanty, M. S., Zampolli, F. (2011). The Real Effects of Debt. BIS Working Papers 352, (Basel: Bank for International Settlements, 2011).
- Denison, D. V., Guo, Z. (2015). Local Government Debt Management and Budget Stabilization. In Local Government Budget Stabilization 2, 121-139. Springer, Cham. doi:10.1007/978-3-319-15186-1 7
- Definitions and Accounting Principles(2013). Public Sector Debt Statistics. Guide for Compliers and Users. 3-6. http://www.tffs.org/pdf/method/2013/psds13ch2.pdf;
- Di Bartolomeo, G., Di Gioacchino, D. (2008). Fiscalmonetary policy coordination and debt management: a two-stage analysis. *Empirica*, 35(4):433-448. doi:10.1007/s10663-008-9077-0
- Dodds, R. (2008). Sustainable tourism and policy implementation: Lessons from the case of Calvia, Spain. Current Issues in Tourism, 10(4):296-322. doi:10.2167/cit278.0
- Dunaev, B. B. (2013). Optimizing the growth of real gross domestic product. *Cybernetics and Systems Analysis* 49(1):98-109. doi:10.1007/s10559-013-9490-7
- Dunayev, B.B. (2013). Dynamics of public debt management. Cybernetics and Systems Analysis, 49(6):865-876. doi:10.1007/s10559-013-9576-2
- Dutta, S. J. (2018). Sovereign debt management and the globalization of finance: Recasting the City of London's 'Big Bang.' *Competition & Change*, 22(1):3–22. doi:10.1177/1024529417734524
- Dutta, S. J. (2019). Sovereign Debt Management and the Transformation from Keynesian to Neoliberal

Monetary Governance in Britain. *New Political Economy*, 25(4): 675–690. doi:10.1080/13563467.2019.1680961

European Commission (2009). Sustainability report 2009.

- European Commission (2012). Sustainability report 2012.
- Faraglia, E., Marcet, A., Scott, A. (2010). In search of a theory of debt management. *Journal of Monetary Economics*, 57(7): 821-836. doi:10.1016/j.jmoneco.2010.08.005
- Fastenrath, F., Schwan, M., Trampusch, C. (2017). Where states and markets meet: the financialisation of sovereign debt management. *New political economy*, 22(3):273-293. doi:10.1080/13563467.2017.1232708
- Hackbart, M., Denison, D.V. (2014). State Debt Management Challenges. Sustaining the States: The Fiscal Viability of American State Governments 101. doi:10.1201/b17267-7
- INTOSAI-Public Debt Committee. Guidance for Planning and Conducting an Audit of Internal Controls of Public Debt. Final Report. https://www.coa.gov.ph/wgpd/Anexos/Products/PlanC onducting i.pdf
- Kim, K., Lim, S. (2018). Determinants of state long-term debt: The political market framework. *The Social Science Journal*, 55(3): 359-368. doi:10.1016/j.soscij.2017.11.002
- Kumar, M. S., Woo, J. (2010). Public Debt and Growth. IMF Working Paper 10/174, (Washington, D.C 2010).
- Legislative Herald of Georgia (2016). Law of Georgia of State Debt. https://matsne.gov.ge/ka/document/view/32452?public ation=11
- Legislative Herald of Georgia (2018). Law of Georgia of Economic Freedom. https://matsne.gov.ge/ka/document/view/1405264?pub lication=1
- Livne, R., Yonay, Y. P. (2016). Performing neoliberal governmentality: an ethnography of financialized sovereign debt management practices. *Socio-Economic Review*, 14(2):339-362. doi:10.1093/ser/mwv019
- Logar, I. (2010). Sustainable tourism management in Crikvenica, Croatia: An assessment of policy instruments. *Tourism Management*, 31(1):125-135. doi:10.1016/j.tourman.2009.02.005
- Mareček, J., Machová, V. (2017). The influence of public debt on the performance of the economy. SHS Web of Conferences, 39, 01018. doi:10.1051/shsconf/20173901018
- Ministry of Finance of Georgia (2020). Public Debt.
- Ministry of Economy and Sustainable Development of Georgia (2020). Main Economic Indicators. http://www.economy.ge/?page=ecoreview&s=37
- National Bank of Georgia (2020). Balance of Payments of Georgia.
- National Statistics Office of Georgia (2020). Government Finance Statistics.
- Parliament of Georgia (2018). The Law of the State Budget of 2018.
- Parliament of Georgia (2019). The Law of the State Budget of 2019.

- Pecaric, M., Sliskovic, V., Kusanovic, T. (2018). Public debt in new EU member states – Panel data analysis and managerial implications. *Management - Journal of Contemporary Management*, 23(1). doi:10.30924/mjcmi/2018.23.2.81
- Scott-Clayton, J., Zafar, B. (2019). Financial aid, debt management, and socioeconomic outcomes: Postcollege effects of merit-based aid. *Journal of Public Economics*,170:68-82. doi:10.1016/j.jpubeco.2019.01.006
- State audit office of Georgia (2014). State Debt management efficiency audit. https://budgetmonitor.ge/components/files/valismartva.pdf
- State audit office of Georgia (2015). Audit of Effectiveness of State Debt Management Information Systems. https://www.sao.ge/files/auditi/efeqtianobisangarishi/2015/tb-informaciuli-sistemebi.pdf
- Trampusch, C. (2015). The Financialisation of Sovereign Debt: An Institutional Analysis of the Reforms in German Public Debt Management. *German Politics*, 24(2):119-136. doi:10.1080/09644008.2015.1021791
- Trampusch, C. (2019). The financialization of the state: Government debt management reforms in New Zealand and Ireland. *Competition & Change*, 23(1):3-22. doi:10.1177/1024529418800778
- Transparency International Georgia (2019). Analysis and recommendations of the State Budget of 2019. https://www.transparency.ge/en/blog/2019-draft-statebudget-georgia-analysis-and-recommendations
- Werner, R. A. (2013). Towards a more stable and sustainable financial architecture–a discussion and application of the quantity theory of credit. *Credit and Capital Markets*, 46(3):357-387. doi:10.3790/ccm.46.3.357
- Werner, R. A. (2014). Enhanced debt management: Solving the Eurozone crisis by linking debt management with fiscal and monetary policy. *Journal of International Money* and *Finance*, 49:443-469. doi:10.1016/j.jimonfin.2014.06.007