Multi-channel ConvNet Approach to Predict the Risk of in-Hospital Mortality for ICU Patients

Fabien Viton, Mahmoud Elbattah, Jean-Luc Guérin and Gilles Dequen Laboratoire MIS, Université de Picardie Jules Verne, Amiens, France

Keywords: ConvNet, Deep Learning, Multivariate Time Series, in-Hospital Mortality.

Abstract: The healthcare arena has been undergoing impressive transformations thanks to advances in the capacity to capture, store, process, and learn from data. This paper re-visits the problem of predicting the risk of inhospital mortality based on Time Series (TS) records emanating from ICU monitoring devices. The problem basically represents an application of multi-variate TS classification. Our approach is based on utilizing multiple channels of Convolutional Neural Networks (ConvNets) in parallel. The key idea is to disaggregate multi-variate TS into separate channels, where a ConvNet is used to extract features from each univariate TS individually. Subsequently, the features extracted are concatenated altogether into a single vector that can be fed into a standard MLP classification module. The approach was experimented using a dataset extracted from the MIMIC-III database, which included about 13K ICU-related records. Our experimental results show a promising accuracy of classification that is competitive to the state-of-the-art.

1 INTRODUCTION

Healthcare services are delivered in data-rich environments where a wealth of data is created at multiple levels of operational and medical records. In view of that, data analytics is increasingly becoming a key enabling thrust to leverage of such massive data amounts. An important part of the analytics capabilities is based on Time Series (TS) data. Applications of TS analytics are essential in a wide diversity of domains, especially healthcare where the use of temporal data is ubiquitous.

However, the multi-dimensionality of TS data brings up further challenges regarding the extraction and selection of features. In this respect, Deep Learning (LeCun, Bengio, and Hinton 2015) could present as an appropriate approach. Deep Learning allows for learning hierarchical feature representations from raw data automatically. Deep architectures of Convolutional Neural Networks (ConvNets) (LeCun et al. 1989; LeCun et al. 1998) have been successfully implemented in complex tasks. Examples include Computer Vision and Machine Translation (e.g. Krizhevsky, Sutskever, and Hinton 2012; Gehring et al. 2017).

Correspondingly, Deep Learning has also been considered as an attractive path for tackling tough TS

problems. Particularly, in the case of multiple variates, complex relationships, and large amounts of data. There has been a growing interest over the past few years in this regard (e.g. Karim et al. 2019), as an alternative approach to avoid the need for developing conventional hand-crafted features.

In this context, this study approaches a multivariate TS problem. The task is to predict the risk of in-hospital mortality among ICU patients. The problem under consideration represents a typical application of multi-variate TS classification. Using a multi-channel architecture, our approach utilizes multiple ConvNets to extract features from each univariate TS individually. The experiments used a dataset extracted from the MIMIC-III database, which provides a freely accessible repository of ICU records (Johnson et al. 2016).

The study attempts to make contributions in two aspects. On one hand, the study is conceived to contribute to the ongoing efforts towards availing of Deep Learning methods for multi-variate TS problems. While from a practical standpoint, the performance of channel-wise ConvNet architectures is explored with respect to the problem of predicting in-hospital mortality.

98

Viton, F., Elbattah, M., Guérin, J. and Dequen, G.

In Proceedings of the 1st International Conference on Deep Learning Theory and Applications (DeLTA 2020), pages 98-102 ISBN: 978-989-758-441-1

Copyright © 2020 by SCITEPRESS - Science and Technology Publications, Lda. All rights reserved

Multi-channel ConvNet Approach to Predict the Risk of in-Hospital Mortality for ICU Patients. DOI: 10.5220/0009891900980102

2 RELATED WORK

The problem of TS classification was notably identified as one of the key challenges in Data Mining research (Yang and Wu, 2006). Distance-based methods such as Dynamic Time Warping (DTW) have been long recognized as the most performing technique in this respect (Berndt and Clifford, 1994). The development of feature-based similarity measures was also explored (Fulcher, 2018). However, the intensive process of pre-processing and feature extraction was generally considered as a limiting factor. While the analysis and forecasting of TS have been dominated by regression-based modelling methods such as Auto Regressive Integrated Moving Average (ARIMA).

With recent advances, Machine Learning (ML) has increasingly come into prominence, especially for complex multivariate TS problems. Various implementations of ConvNet and Recurrent Neural Network (RNN) architectures were successfully applied for TS classification tasks. For instance, a ConvNet-based framework was proposed by (Cui, Chen, and Chen, 2016). ConvNets were exploited to automatically extract features through a sequence of convolution and pooling operations. The extracted features could represent the internal structure of the input TS. Furthermore, (Wang, Yan, and Oates, 2017) demonstrated that ConvNet models could provide better performance over traditional DTW methods.

Further efforts concentrated on employing Deep Learning potentials for complex TS problems that involve large-scale datasets and multiple variables. For example, a ConvNet-based feature extractor was developed for multivariate TS classification (Zheng et al. 2016). (Purushotham et al. 2017) provided an exhaustive evaluation of Deep Learning against other ML models based on the MIMIC dataset. They demonstrated that Deep learning consistently outperformed other approaches, especially in the case of large multi-variate TS data.

Other studies experimented Long Short-Term Memory (LSTM) models. For example, (Siami-Namini, Tavakoli, and Namin, 2018) reported that LSTM outperformed traditional algorithms including ARIMA. Another study explored the use of bidirectional LSTMs, which provided a better performance as well (Siami-Namini, Tavakoli, and Namin, 2019). A detailed presentation of such efforts would go beyond the scope of this study, but (Fawaz et al. 2019) provides a comprehensive review of the state-of-the-art Deep Learning implementations for TS classification.

3 DATA DESCRIPTION

The study used a dataset extracted from the MIMIC-III database (Johnson et al. 2016). The MIMIC database provides a rich repository of ICU admissions to the Beth Israel Deaconess Medical Center in Boston between 2001 and 2012. It is considered to be one of the largest databases of its kind publicly available. It has been utilized in plentiful studies (e.g. Desautels et al. 2016; Komorowski et al. 2018).

The dataset comprised more than 13K patient records related to a variety of ICU admissions including cardiac, medical, surgical, trauma, and others. The TS variables described the patient status over the 48-hour timespan after admission (e.g. heart rate, blood pressure, temperature, etc.). Specifically, the dataset included 17 temporal measurements, which represented the typical readings used during ICU monitoring (Silva et al. 2012). As such, a (17x48) matrix could describe the development of each ICU patient. The dataset variables are listed in Table1 below.

For each case, a binary label corresponded to the outcome (i.e. in-hospital mortality). The mortality rate among patients was about 9%. To establish a benchmark for comparison, the dataset was prepared following the set of procedures provided by (Harutyunyan et al. 2019). Under normal conditions, some variables could suffer from missing values (e.g. blood or urine samples). To fill in missing values, we applied values from the previous time point. All variables were normalized with zero mean and unit standard deviation.

Table 1: Dataset variables.

Variables
Heart Rate
Respiratory Rate
Capillary Refill Rate
Systolic Blood Pressure
Diastolic Blood Pressure
Mean Blood Pressure
Fraction Inspired Oxygen (FiO ₂)
Oxygen Saturation (SaO ₂)
Temperature
Glucose
pH
Glascow Coma Scale Eye Opening
Glascow Coma Scale Motor Response
Glascow Coma Scale Verbal Response
Glascow Coma Scale Total
Height
Weight

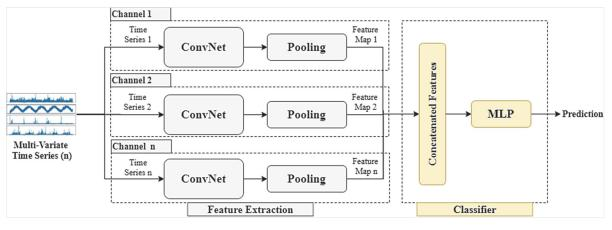


Figure 1: Approach overview.

4 APPROACH OVERVIEW

The approach is based on the multi-channel ConvNet architecture proposed by (Zheng et al. 2014). The architecture includes a combination of unsupervised and supervised learning over two stages as follows.

4.1 Feature Extraction

Learning representations is a fundamental question for ML. In this respect, ConvNets introduced a potent mechanism to automatically learn complex patterns from raw data. ConvNets were cleverly designed to deal with the spatial or temporal variability underlying data. Likewise, ConvNets were utilized in our case to learn features from the TS data, and hence eliminating the need to develop hand-crafted features.

Initially, the multi-variate TS is separated into univariate channels. For each channel, hierarchical features are extracted through operations of convolution and pooling. The convolutional layers extract temporal patterns by applying 1-D filters over TS sequences. The convolutions are followed by a ReLU activation layer, which introduces the nonlinearity into the learning process. Subsequently, a global average pooling is applied, which computes the mean value of filters across the time dimension. The operations conducted on each TS channel are described in the equations below.

$$y_i = Wi * TS_i + b \tag{1}$$

$$h_i = \text{ReLU}(y_i) \tag{2}$$

$$feat_i = GlobalAveragePooling(h_i)$$
 (3)

Where y_i is the output filter and * is the convolution operation, and feat_i is the output feature map.

4.2 MLP Classifier

The output of each ConvNet channel is a feature map that can be regarded as a compressed representation of the input TS. The feature maps are subsequently concatenated to jointly form a single feature map. Eventually, the aggregated feature map is fed to a conventional MLP classifier, which would be trained to perform the classification task.

Supervised training is basically performed at this stage. The filter coefficients output from ConvNet channels are updated simultaneously during the MLP learning process. The classifier may include a single layer or multiple hidden layers, which would perform further non-linear transformation of the feature map. Figure 1 sketches the approach architecture.

5 EMPIRICAL EXPERIMENTS

As alluded earlier, the goal was to predict the risk of in-hospital mortality based on the initial 48h interval of ICU monitoring. The MIMIC dataset was randomly divided into 75% train and 25% test portions. The hyperparameters (e.g. filter size) of ConvNet channels were decided empirically. Specifically, we could achieve the highest accuracy with filter size= 8, and number of filters=8. Given 17 TS variables, the model included 136 convolutional filters (i.e. 17*8), and the output layer was composed of 136 weights. The model was trained using Adam optimizer (Kingma and Ba, 2014).

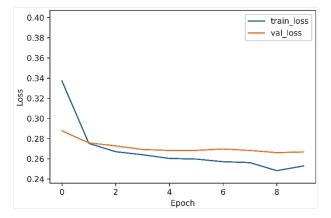
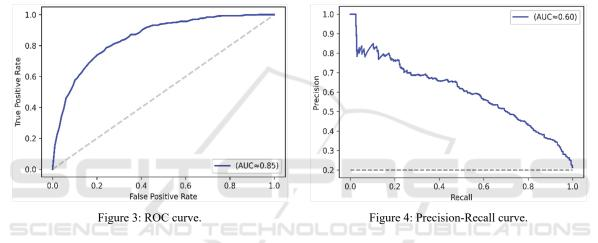


Figure 2: Model loss in training and validation sets.



Various structures of MLP were experimented for training the model. It turned out that the best performance could be achieved using 3 fully connected layers. Specifically, the hidden layers consisted of 64, 32 and 16 neurons, respectively. Further, the dropout technique was applied to help reduce the model over-fitting (Srivastava et al, 2014). Figure 2 plots the model loss in training and validation over 10 epochs with 20% of the dataset used for validation.

Figure 3 examines the classification accuracy based on the Receiver Operating Characteristics (ROC) curve. The ROC curve plots the relationship between the true positive rate and the false positive rate across a full range of possible thresholds. The model could achieve a very good accuracy (AUC-ROC \approx 0.85). Figure 4 plots the Precision-Recall curve, which is particularly important in the case of imbalanced datasets (AUC-PR \approx 0.60).

Overall, the model could largely provide comparable performance to the literature. Furthermore, we could achieve a relatively higher AUC-PR compared to the work conducted by (Harutyunyan et al. 2019), which did not include the multi-channel ConvNet approach. The experiments were implemented using the Keras library (Chollet, 2015) with the TensorFlow (Abadi et al. 2016) backend. The model implementation is shared on the GitHub repository (Elbattah, 2020).

6 CONCLUSIONS

The multi-channel ConvNet approach could yield promising results applied to the problem of predicting in-hospital mortality. Despite using a relatively simple ConvNet architecture, the accuracy achieved is competitive to the state-of-the-art. It is conceived that further improvements could be realized by applying more sophisticated architectures.

Our future work aims to explore further interesting prospects. On one hand, we are concerned with the explainability of predictions. Analyzing and visualizing the output of ConvNet channels may be employed to bring insights into the most influential variables on the predicted outcome. On the other hand, with the mounting successful applications of Transfer Learning, we endeavor to explore that path as well. Transfer Learning methods might be a key to improve the performance by fine-tuning pre-trained models rather than training from scratch.

REFERENCES

- Abadi, M., Barham, P., Chen, J., Chen, Z., Davis, A., Dean, J., ... & Kudlur, M. (2016). Tensorflow: A system for large-scale machine learning. In Proceedings of the 12th USENIX Symposium on Operating Systems Design and Implementation (pp. 265-283).
- Berndt, D. J., & Clifford, J. (1994). Using dynamic time warping to find patterns in time series. *In Proceedings* of KDD workshop (Vol. 10, No. 16, pp. 359-370).
- Chollet, F., (2015). Keras. https://github.com/fchollet/keras
- Cui, Z., Chen, W., & Chen, Y. (2016). Multi-scale convolutional neural networks for time series classification. arXiv preprint arXiv:1603.06995.
- Desautels, T., Calvert, J., Hoffman, J., Jay, M., Kerem, Y., Shieh, L., ... & Wales, D. J. (2016). Prediction of sepsis in the intensive care unit with minimal electronic health record data: a machine learning approach. *JMIR Medical Informatics*, 4(3), e28.
- Elbattah, M., 2020. https://github.com/Mahmoud-Elbattah/DeLTA2020.
- Fawaz, H. I., Forestier, G., Weber, J., Idoumghar, L., & Muller, P. A. (2019). Deep learning for time series classification: a review. *Data Mining and Knowledge Discoverv*, 33(4), 917-963.
- Fulcher, B. D. (2018). Feature-based time-series analysis. In Feature Engineering for Machine Learning and Data Analytics (pp. 87-116). CRC Press.
- Gehring, J., Auli, M., Grangier, D., Yarats, D., & Dauphin, Y. N. (2017). Convolutional sequence to sequence learning. In *Proceedings of the 34th International Conference on Machine Learning (ICML)*-Volume 70 (pp. 1243-1252).
- Harutyunyan, H., Khachatrian, H., Kale, D. C., Ver Steeg, G., & Galstyan, A. (2019). Multitask learning and benchmarking with clinical time series data. *Scientific Data*, 6(1), 1-18.
- Karim, F., Majumdar, S., Darabi, H., & Harford, S. (2019). Multivariate LSTM-FCNs for time series classification. *Neural Networks*, 116, 237-245.
- Kingma, D. P., and Ba, J. (2014). Adam: A method for stochastic optimization. arXiv preprint arXiv: 1412.6980.
- Komorowski, M., Celi, L. A., Badawi, O., Gordon, A. C., & Faisal, A. A. (2018). The artificial intelligence clinician learns optimal treatment strategies for sepsis in intensive care. *Nature Medicine*, 24(11), 1716-1720.
- Krizhevsky, A., Sutskever, I., & Hinton, G. E. (2012). ImageNet classification with deep convolutional neural networks. *In Proceedings of Advances in Neural Information Processing Systems* (pp. 1097-1105).

- Kumar, M., & Singh, S. (2009). Engineering Mathematics-III. KRISHNA Prakashan Media, Meerut, India.
- LeCun, Y., Boser, B. E., Denker, J. S., Henderson, D., Howard, R. E., Hubbard, W. E., and Jackel, L. D. (1989). Handwritten digit recognition with a backpropagation network. *In Proceedings of Advances in Neural Information Processing Systems (NIPS)* (pp. 396-404).
- LeCun, Y., Bottou, L., Bengio, Y., & Haffner, P. (1998). Gradient-based learning applied to document recognition. *In Proceedings of the IEEE*, 86(11), 2278-2324.
- LeCun, Y.; Bengio, Y.; and Hinton, G. (2015). *Deep learning*. Nature 521(7553):436–444.
- Purushotham, S., Meng, C., Che, Z., & Liu, Y. (2017). Benchmark of deep learning models on large healthcare MIMIC datasets. arXiv preprint arXiv:1710.08531.
- Johnson, A. E., Pollard, T. J., Shen, L., Li-wei, H. L., Feng, M., Ghassemi, M., ... & Mark, R. G. (2016). MIMIC-III, a freely accessible critical care database. *Scientific Data*, 3, 160035.
- Siami-Namini, S., Tavakoli, N., & Namin, A. S. (2018, December). A comparison of ARIMA and LSTM in forecasting time series. In 2018 17th IEEE International Conference on Machine Learning and Applications (ICMLA) (pp. 1394-1401). IEEE.
- Siami-Namini, S., Tavakoli, N., & Namin, A. S. (2019). A Comparative Analysis of Forecasting Financial Time Series Using ARIMA, LSTM, and BiLSTM. arXiv preprint arXiv:1911.09512.
- Silva, I., Moody, G., Scott, D. J., Celi, L. A., & Mark, R. G. (2012). Predicting in-hospital mortality of ICU patients: The PhysioNet/Computing in Cardiology Challenge 2012. In Proceedings of the 2012 Computing in Cardiology (pp. 245-248). IEEE.
- Srivastava, N., Hinton, G., Krizhevsky, A., Sutskever, I., & Salakhutdinov, R. (2014). Dropout: a simple way to prevent neural networks from overfitting. *The Journal* of Machine Learning Research, 15(1), 1929-1958.
- Wang, Z., Yan, W., & Oates, T. (2017). Time series classification from scratch with deep neural networks: A strong baseline. In Proceedings of the 2017 International Joint Conference on Neural Networks (IJCNN) (pp. 1578-1585). IEEE.
- Yang, Q., & Wu, X. (2006). 10 Challenging problems in data mining research. *International Journal of Information Technology & Decision Making*, 5(04), 597-604.
- Zheng, Y., Liu, Q., Chen, E., Ge, Y., & Zhao, J. L. (2014, June). Time series classification using multi-channels deep convolutional neural networks. In International Conference on Web-Age Information Management (pp. 298-310). Springer, Cham.
- Zheng, Y., Liu, Q., Chen, E., Ge, Y., & Zhao, J. L. (2016). Exploiting multi-channels deep convolutional neural networks for multivariate time series classification. *Frontiers of Computer Science*, 10(1), 96-112.