User-controllable Multi-texture Synthesis with Generative Adversarial Networks

Aibek Alanov^{1,2,3}, Max Kochurov^{2,4}, Denis Volkhonskiy⁴, Daniil Yashkov⁵,

Evgeny Burnaev⁴ and Dmitry Vetrov^{2,3}

¹National Research University Higher School of Economics, Moscow, Russia ²Samsung AI Center Moscow, Moscow, Russia

³Samsung-HSE Laboratory, National Research University Higher School of Economics, Moscow, Russia
 ⁴Skolkovo Institute of Science and Technology, Moscow, Russia
 ⁵Federal Research Center "Computer Science and Control" of the Russian Academy of Sciences, Moscow, Russia

Keywords: Texture Synthesis, Manifold Learning, Deep Learning, Generative Adversarial Networks.

Abstract: We propose a novel multi-texture synthesis model based on generative adversarial networks (GANs) with a user-controllable mechanism. The user control ability allows to explicitly specify the texture which should be generated by the model. This property follows from using an encoder part which learns a latent representation for each texture from the dataset. To ensure a dataset coverage, we use an adversarial loss function that penalizes for incorrect reproductions of a given texture. In experiments, we show that our model can learn descriptive texture manifolds for large datasets and from raw data such as a collection of high-resolution photos. We show our unsupervised learning pipeline may help segmentation models. Moreover, we apply our method to produce 3D textures and show that it outperforms existing baselines.

1 INTRODUCTION

Textures are essential and crucial perceptual elements in computer graphics. They can be defined as images with repetitive or periodic local patterns. Texture synthesis models based on deep neural networks have recently drawn a great interest to a computer vision community. Gatys et al.(Gatys et al., 2015; Gatys et al., 2016b) proposed to use a convolutional neural network as an effective texture feature extractor. They proposed to use a Gram matrix of hidden layers of a pre-trained VGG network as a descriptor of a texture. Follow-up papers (Johnson et al., 2016; Ulyanov et al., 2016) significantly speed up a synthesis of texture by substituting an expensive optimization process in (Gatys et al., 2015; Gatys et al., 2016b) to a fast forward pass of a feed-forward convolutional network. However, these methods suffer from many problems such as generality inefficiency (i.e., train one network per texture) and poor diversity (i.e., synthesize visually indistinguishable textures).

Recently, Periodic Spatial GAN (PSGAN) (Bergmann et al., 2017) and Diversified Texture Synthesis (DTS) (Li et al., 2017) models were proposed




Figure 1: One can take 1) New Guinea 3264×4928 landscape photo, learn 2) a manifold of 2D texture embeddings for this photo, visualize 3) texture map for the image and perform 4) texture detection for a patch using distances between learned embeddings.

214

Alanov, A., Kochurov, M., Volkhonskiy, D., Yashkov, D., Burnaev, E. and Vetrov, D.

User-controllable Multi-texture Synthesis with Generative Adversarial Networks

DOI: 10.5220/0008924502140221

ISBN: 978-989-758-402-2; ISSN: 2184-4321

Copyright © 2022 by SCITEPRESS - Science and Technology Publications, Lda. All rights reserved

First two authors have equal contribution.

In Proceedings of the 15th International Joint Conference on Computer Vision, Imaging and Computer Graphics Theory and Applications (VISIGRAPP 2020) - Volume 4: VISAPP, pages 214-221

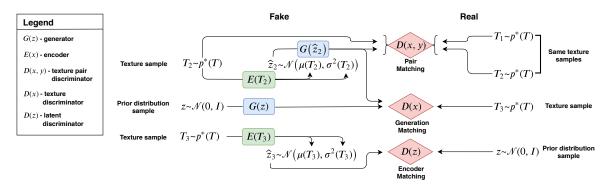


Figure 2: Training pipeline of the proposed method.

as an attempt to partly solve these issues. PSGAN and DTS are multi-texture synthesis models, i.e., they train one network for generating many textures. However, each model has its own limitations (see Table 1). PSGAN has incomplete dataset coverage, and a user control mechanism is absent. Lack of dataset coverage means that it can miss some textures from the training dataset. The absence of a user control does not allow to explicitly specify the texture which should be generated by the model in PSGAN. DTS is not scalable with respect to dataset size, cannot be applied to learn textures from raw data and to synthesize 3D textures. It is not scalable because the number of parameters of the DTS model linearly depends on the number of textures in the dataset. The learning from raw data means that the input for the model is a high-resolution image as in Figure 1 and the method should extract textures in an unsupervised way. DTS does not support such training mode (which we call fully unsupervised) because for this model input textures should be specified explicitly. The shortage of generality to 3D textures in DTS model comes from inapplicability of VGG network to 3D images.

We propose a novel multi-texture synthesis model which does not have limitations of PSGAN and DTS.

Table 1: Comparison of multi-texture synthesis methods.

	PSGAN	DTS	Ours
multi-texture	\checkmark	\checkmark	\checkmark
user control		\checkmark	\checkmark
dataset coverage		\checkmark	\checkmark
scalability with respect	\checkmark		\checkmark
to dataset size			
ability to learn textures	\checkmark		\checkmark
from raw data			
unsupervised texture			\checkmark
detection			
applicability to 3D	\checkmark		\checkmark

Our model allows for generating a user-specified texture from the training dataset. This is achieved by using an encoder network which learns a latent representation for each texture from the dataset. To ensure the complete dataset coverage of our method we use a loss function that penalizes for incorrect reproductions of a given texture. Thus, the generator is forced to learn the ability to synthesize each texture seen during the training phase. Our method is more scalable with respect to dataset size compared to DTS and is able to learn textures in a fully unsupervised way from raw data as a collection of high-resolution photos. We show that our model learns a descriptive texture manifold in latent space. Such low dimensional representations can be applied as useful texture descriptors, for example, for an unsupervised texture detection (see Figure 1) or improving segmentation models. Also, we can apply our approach to 3D texture synthesis because we use fully adversarial losses and do not utilize VGG network descriptors.

We experimentally show that our model can learn large datasets of textures. We check that our generator learns all textures from the training dataset by conditionally synthesizing each of them. We demonstrate that our model can learn meaningful texture manifolds as opposed to PSGAN (see Figure 6). We compare the efficiency of our approach and DTS in terms of memory consumption and show that our model is much more scalable than DTS for large datasets. We also provide proof of concept experiments showing that embeddings learned in an unsupervized way may help segmentation models.

We apply our method to 3D texture-like porous media structures which is a real-world problem from Digital Rock Physics. Synthesis of porous structures plays an important role (Volkhonskiy et al., 2019) because an assessment of the variability in the inherent material properties is often experimentally not feasible. Moreover, usually it is necessary to acquire a number of representative samples of the void-solid structure. We show that our method outperforms a baseline (Mosser et al., 2017) in the porous media synthesis which trains one network per texture.

Briefly summarize, we can highlight the following key advantages of our model:

- user control (conditional generation),
- full dataset coverage,
- scalability with respect to dataset size,
- ability to learn descriptive texture manifolds from raw data in a fully unsupervised way,
- applicability to 3D texture synthesis.

2 PROPOSED METHOD

We look for a multi-texture synthesis pipeline that can generate textures in a user-controllable manner, ensure full dataset coverage and be scalable with respect to dataset size. We use an encoder network $E_{\varphi}(x)$ which allows to map textures to a latent space and gives low dimensional representations. We use a similar generator network $G_{\theta}(z)$ as in PSGAN.

The generator $G_{\theta}(z)$ takes as an input a noise tensor $z \in \mathbb{R}^{d \times h_z \times w_z}$ which has three parts $z = [z^g, z^l, z^p]$. These parts are the same as in PSGAN:

- $z^g \in \mathbb{R}^{d^g \times h_z \times w_z}$ is a global part which determines the type of texture. It consists of only one vector \overline{z}^g of size d^g which is repeated through spatial dimensions.
- $z^l \in \mathbb{R}^{d^l \times h_z \times w_z}$ is a local part and each element z^l_{kij} is sampled from a standard normal distribution $\mathcal{N}(0,1)$ independently. This part encourages the diversity within one texture.
- z^p ∈ ℝ<sup>d^p×h_z×w_z is a periodic part and z^p_{kij} = sin(a_k(z^g) · i + b_k(z^g) · j + ξ_k) where a_k, b_k are trainable functions and ξ_k is sampled from U[0,2π] independently. This part helps generating periodic patterns.
 </sup>

We see that for generating a texture it is sufficient to put the vector \bar{z}^g as an input to the generator G_{θ} because z^l is obtained independently from $\mathcal{N}((0,1))$ and z^p is computed from z^g . It means that we can consider \bar{z}^g as a latent representation of a corresponding texture and we will train our encoder $E_{\phi}(x)$ to recover this latent vector \bar{z}^g for an input texture x. Further, we will assume that the generator $G_{\theta}(z)$ takes only the vector \bar{z}^g as input and builds other parts of the noise tensor from it. For simplicity, we denote \bar{z}^g as z.

The encoder $E_{\varphi}(x)$ takes an input texture *x* and returns the distribution $q_{\varphi}(z|x) = \mathcal{N}(\mu_{\varphi}(x), \sigma_{\varphi}^2(x))$ of the global vector *z* (the same as \bar{z}^g) of the texture *x*. Then we can formulate properties of the generator $G_{\theta}(z)$ and the encoder $E_{\varphi}(x)$ we expect in our model:

- samples $G_{\theta}(z)$ are real textures if we sample z from a prior p(z) (in our case it is $\mathcal{N}(0, I)$).
- if z_φ(x) ~ q_φ(z|x) then G_θ(z_φ(x)) has the same texture type as x.
- an aggregated distribution of the encoder $E_{\varphi}(x)$ should be close to the prior p(z), i.e. $q_{\varphi}(z) = \int q_{\varphi}(z|x)p^*(x)dx \approx p(z)$ where $p^*(x)$ is a true distribution of textures.
- samples G_θ(z_φ) are real textures if z_φ is sampled from aggregated q_φ(z).

To ensure these properties we use three types of adversarial losses:

- generator matching: L_x for matching the distribution of both samples G_θ(z) and reproductions G_θ(z_φ) to the distribution of real textures p^{*}(x).
- *pair matching:* \mathcal{L}_{xx} for matching the distribution of pairs (x, x') to the distribution of pairs $(x, G_{\theta}(z_{\varphi}(x)))$ where *x* and *x'* are samples of the same texture. It will ensure that $G_{\theta}(z_{\varphi}(x))$ has the same texture type as *x*.
- *encoder matching:* L_z for matching the aggregated distribution $q_{\varphi}(z)$ to the prior p(z).

We consider exact definitions of these adversarial losses in Section 2.1. We demonstrate the whole pipeline of the training procedure in Figure 2.

2.1 Generator & Encoder Objectives

Generator Matching. For matching both samples $G_{\theta}(z)$ and reproductions $G_{\theta}(z_{\phi})$ to real textures we use a discriminator $D_{\Psi}(x)$ as in PSGAN which maps an input image *x* to a two-dimensional tensor of spatial size $s \times t$. Each element $D_{\Psi}^{ij}(x)$ of the discriminator's output corresponds to a local part *x* and estimates probability that such receptive field is real versus synthesized by G_{θ} . Then a value function $V_x(\theta, \Psi)$ of such adversarial game min max $V_x(\theta, \Psi)$ will be the following:

$$V_{x}(\theta, \Psi) = \frac{1}{st} \sum_{i,j}^{s,t} \left[\mathbb{E}_{p^{*}(x)} \log D_{\Psi}^{ij}(x) \right]$$

$$+ \mathbb{E}_{p(z)} \log(1 - D_{\Psi}^{ij}(G_{\theta}(z)))$$

$$+ \mathbb{E}_{q_{\Psi}(z)} \log(1 - D_{\Psi}^{ij}(G_{\theta}(z_{\Psi})))$$

$$(1)$$

As in (Goodfellow et al., 2014) we modify the value function $V_x(\theta, \psi)$ for the generator G_{θ} by substituting the term $\log(1 - D_{\psi}^{ij}(\cdot))$ to $-\log D_{\psi}^{ij}(\cdot)$. So,

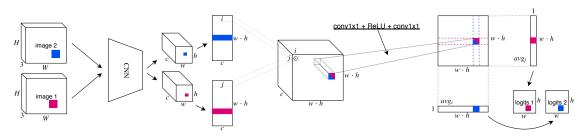


Figure 3: The architecture of the discriminator on pairs $D_{\tau}(x, y)$.

the adversarial loss \mathcal{L}_x is

$$\mathcal{L}_{x}(\theta) = -\frac{1}{st} \sum_{i,j}^{s,t} \left[\mathbb{E}_{p(z)} \log D_{\Psi}^{ij}(G_{\theta}(z)) + (2) \right] \\ + \mathbb{E}_{q_{\varphi}(z)} \log D_{\Psi}^{ij}(G_{\theta}(z_{\varphi})) \rightarrow \min_{\theta}$$

Pair Matching. The goal is to match *fake* pairs $(x, G_{\theta}(z_{\varphi}(x)))$ to *real* ones (x, x') where x and x' are samples of the same texture (in practice, we can obtain real pairs by taking two different random patches from one texture). For this purpose we use a discriminator $D_{\tau}(x, y)$ of special architecture which is provided in Figure 3.

We consider the following distributions:

- *p*^{*}_{xx}(x, y) over real pairs (x, y) where x and y are examples of the same texture;
- $p_{\theta,\varphi}(x,y)$ over fake pairs (x,y) where x is a real texture and y is its reproduction, i.e., $y = G_{\theta}(z_{\Phi}(x))$.

We denote the dimension of the discriminator's output matrix as $p \times q$ and $D_{\tau}^{ij}(x,y)$ as the *ij*-th element of this matrix. The value function $V_{xx}(\theta, \varphi, \tau)$ for this adversarial game min max $V_{xx}(\theta, \varphi, \tau)$ is

$$V_{xx}(\theta, \varphi, \tau) = \frac{1}{pq} \sum_{i,j}^{p,q} \left[\mathbb{E}_{p_{xx}^*(x,y)} \log D_{\tau}^{ij}(x,y) + \mathbb{E}_{p_{\theta,\varphi}(x,y)} \log(1 - D_{\tau}^{ij}(x,y)) \right]$$
(3)

The discriminator D_{τ} tries to maximize the value function $V_{xx}(\theta, \varphi, \tau)$ while the generator G_{θ} and the encoder E_{φ} minimize it.

Then the adversarial loss \mathcal{L}_{xx} is

$$\mathcal{L}_{xx}(\theta, \varphi) = -\frac{1}{pq} \sum_{i,j}^{p,q} \mathbb{E}_{p_{\theta,\varphi}(x,y)} \log D_{\tau}^{ij}(x,y) \to \min_{\theta,\varphi}$$
(4)

Encoder Matching. We need to use encoder matching because otherwise if we use only one objective $\mathcal{L}_{xx}(\theta, \varphi)$ for training the encoder $E_{\varphi}(x)$ then embeddings for textures can be very far from samples *z* that come from the prior distribution p(z). It will lead

to unstable training of the generator $G_{\theta}(z)$ because it should generate good images both for samples from the prior p(z) and for embeddings which come from the encoder E_{ϕ} .

Therefore, to regularize the encoder E_{φ} we match the prior distribution p(z) and the aggregated encoder distribution $q_{\varphi}(z) = \int q_{\varphi}(z|x)p^*(x)dx$ using the discriminator $D_{\zeta}(z)$. It classifies samples z from p(z)versus ones from $q_{\varphi}(z)$. The minimax game of $E_{\varphi}(x)$ and D_{ζ} is defined as min max $V_z(\varphi, \zeta)$, where $V_z(\varphi, \zeta)$

$$V_{z}(\varphi, \zeta) = \mathbb{E}_{p(z)} \log D_{\zeta}(z)$$

$$+ \mathbb{E}_{q_{\varphi}(z)} \log(1 - D_{\zeta}(z))$$
(5)

To sample from $q_{\varphi}(z)$ we should at first sample some texture *x* then sample *z* from the encoder distribution by $z = \mu_{\varphi}(x) + \sigma_{\varphi}(x) * \varepsilon$, where $\varepsilon \sim \mathcal{N}(0, I)$. The adversarial loss $\mathcal{L}_z(\varphi)$ is

$$\mathcal{L}_{z}(\varphi) = -\mathbb{E}_{q_{\varphi}(z)} \log D_{\zeta}(z) \to \min_{\varphi}$$
(6)

Final Objectives. Thus, for both the generator G_{θ} and the encoder E_{ϕ} we optimize the following objectives:

• the generator G_{θ} loss

$$\mathcal{L}(\theta) = \alpha_1 \mathcal{L}_x(\theta) + \alpha_2 \mathcal{L}_{xx}(\theta, \phi) \to \min_{\theta} \quad (7)$$


• the encoder E_{φ} loss

$$\mathcal{L}(\boldsymbol{\varphi}) = \beta_1 \mathcal{L}_z(\boldsymbol{\varphi}) + \beta_2 \mathcal{L}_{xx}(\boldsymbol{\theta}, \boldsymbol{\varphi}) \to \min \qquad (8)$$

In experiments, we use $\alpha_1 = \alpha_2 = \beta_1 = \beta_2 = 1$.

3 RELATED WORK

Deep learning methods were shown to be an efficient parametric model for texture synthesis. Papers of Gatys et al.(Gatys et al., 2015; Gatys et al., 2016b) are a milestone: they proposed to use Gram matrices of VGG intermediate layer activations as texture descriptors. This approach allows for generating highquality images of textures (Gatys et al., 2015) by



(c) Our-2D model reproductions. Columns 1,4,7,10 are real textures, others are reproductions

Figure 4: Examples of generated/reproduced textures from PSGAN and our model.

running an expensive optimization process. Subsequent works (Ulyanov et al., 2016; Johnson et al., 2016) significantly accelerate a texture synthesis by approximating this optimization procedure by fast feed-forward convolutional networks. Further works improve this approach either by using optimization techniques (Frigo et al., 2016; Gatys et al., 2016a; Li and Wand, 2016), introducing an instance normalization (Ulyanov et al., 2017; Ulyanov et al.,) or applying GANs-based models for non-stationary texture synthesis (Zhou et al., 2018). These methods have significant limitations such as the requirement to train one network per texture and poor diversity of samples. Multi-texture Synthesis Methods. DTS (Li et al., 2017) was introduced by Li et al.as a multi-texture synthesis model. Spatial GAN (SGAN) model (Jetchev et al., 2016) was introduced by Jetchev et al.as the first method where GANs are applied to texture synthesis. It showed good results, surpassing the results of (Gatys et al., 2015). Bergmann et al.(Bergmann et al., 2017) improved SGAN by introducing Periodic Spatial GAN (PSGAN) model.

Our model is based on GANs with an encoder network which allows mapping an input texture to a latent embedding. We use the adversarial loss for this purpose inspired by (Xian et al., 2018) where it is used for image synthesis guided by sketch, color, and texture. The benefit of such loss is that it can be easily applied to 3D textures. Previous works (Mosser et al., 2017; Volkhonskiy et al., 2019) on synthesizing 3D porous material used GANs with 3D convolutional layers inside a generator and a discriminator.

4 EXPERIMENTS

In experiments, we train our model on scaly, braided, honeycomb and striped categories from Oxford Describable Textures Dataset (Cimpoi et al., 2014). These are datasets with natural textures in the wild. We use the same fully-convolutional architecture for $D_{\psi}(x)$, $G_{\theta}(z)$ as in PSGAN (Bergmann et al., 2017). We used a spectral normalization (Miyato et al., 2018) for discriminators that significantly improved training stability.

4.1 Inception Score for Textures

It is a common practice in natural image generation to evaluate a model that approximates data distribution $p^*(x)$ using Inception Score (Szegedy et al., 2016). For this purpose Inception network is used to get label distribution p(t|x). Then one calculates $IS = \exp\left\{\mathbb{E}_{x \sim p^*(x)} \operatorname{KL}(p(t|x) || p(t))\right\}, \text{ where } p(t) =$ $\mathbb{E}_{x \sim p^*(x)} p(t|x)$ is aggregated label distribution. The straightforward application of Inception network does not make sense for textures. Therefore, we train a classifier with an architecture similar^{*} to $D_{W}(x)$ to predict texture types for a given texture dataset. To do that properly, we manually clean our data from duplicates so that every texture example has a distinct label and use random cropping as data augmentation. Our trained classifier achieves 100% accuracy on a scaly dataset. We use this classifier to evaluate Inception Score for models trained on the same texture dataset.

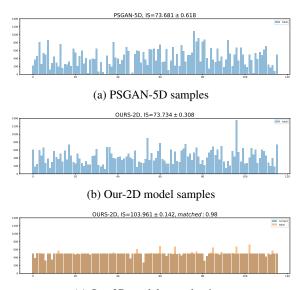
4.2 Unconditional and Conditional Generation

For models like PSGAN we are not able to obtain reproductions, we only have access to texture generation process. One would ask for the guarantees that a model is able to generate every texture in the dataset from only the prior distribution. We evaluate PSGAN and our model on a scaly dataset with 116 unique textures. After models are trained, we estimate the Inception Score. We observed that Inception Score dif-

Table 2: Inception Scores for conditional and unconditional generation from PSGAN and our model. Classifier used to compute IS achieved perfect accuracy on train data.

Model	Uncond. IS	Cond. IS
PSGAN-5D	$73.68 {\pm} 0.6$	NA
Our-2D	$73.74 {\pm} 0.3$	$103.96{\pm}0.1$

*The only difference is the number of output logits



(c) Our-2D model reproductions

Figure 5: Histogram of classifier predictions on 50000 generated samples from PSGAN (a) and Our model (b) and for 500 reproductions per class for our model (c). Each bin represents a separate texture class from scaly dataset.

fers with d^g and thus picked the best d^g separately for both PSGAN and our model obtaining $d^g = 5$ and $d^g = 2$ respectively. Both models were trained with Adam (Kingma and Ba, 2015) (betas=0.5,0.99) with batch size 64 on a single GPU. Their best performance was achieved in around 80k iterations. For both models, we used spectral normalization to improve training stability (Miyato et al., 2018).

Both models can generate high-quality textures from low dimensional space. Our model additionally can successfully generate reproductions for every texture in the dataset. Figure 5 and Table 2 summarise the results for conditional (reproductions) and unconditional texture generation. Figure 5a indicates PS-GAN may have missing textures, our model does not suffer from this issue. Inception Score suggests that conditional generation is a far better way to sample from the model. In Figure 4 we provide samples and texture reproductions for trained models.

4.3 Texture Manifold

Autoencoding property is a nice to have feature for generative models. One can treat embeddings as low dimensional data representations. As shown in section 4.2 our model can reconstruct every texture in the dataset. Moreover, we are able to visualize the manifold of textures since we trained this model with $d^g = 2$. To compare this manifold to PSGAN, we train a separate PSGAN model with $d^g = 2$. 2D manifolds



(a) PSGAN 2D manifold (b) Ours 2D manifold

Figure 6: 2D manifold for 116 textures from scaly dataset. Our model gives paces one texture to a distinct location. Grid is taken over $[-2.25, 2.25] \times [-2.25, 2.25]$ with step 0.225.

near prior distribution for both models can be found in Figure 6. Our model learns visually better 2D manifold and allocates similar textures nearby.

4.4 Spatial Embeddings Structure

As described in sections 4.5 and 4.3, our method can learn descriptive texture manifold from a collection of raw data in an unsupervised way. The obtained texture embeddings may be useful. Consider a large input image X, e.g.as the first in Figure 1, and the trained G(z) and E(x) on this image. Note that at the training stage encoder E(x) is a fully convolutional network, followed by *global* average pooling. Applied to X as-is, the encoder's output would be "average" texture embedding for the whole image X. Replacing *global* average pooling by *spatial* average pooling with small kernel allows E(X) to output texture embeddings for each receptive field in the input image X. We denote such modified encoder as $\tilde{E}(x)$.

 $Z = \tilde{E}(X)$ is a *tensor* with spatial texture embeddings for X. They smoothly change along spatial dimensions as visualized by reconstructing them with generator $\tilde{G}(Z)$ on the third picture in Figure 1.

One can take a reference patch *P* with a texture (e.g., grass) and find similar textures in image *X*. This is illustrated in the last picture in Figure 1. We picked a patch *P* with grass on it and constructed a heatmap $M: M_{ij} = \exp(-\alpha d(\tilde{E}(X)_{ij}, E(P))^2)$, where $d(\cdot, \cdot)$ is Euclidean distance and $\alpha = 3$ in our example. We then interpolated *M* to the original size of *X*.

This example shows that $\tilde{E}(x)$ allows using learned embeddings for other tasks that have no relation to texture generation. We believe supervised methods would benefit from adding additional features obtained in an unsupervised way.

	Permeability		Euler characteristic		Surface area	
	$KL(p_{real}, p_{ours})$	$KL(p_{real}, p_{baseline})$	$KL(p_{real}, p_{ours})$	$KL(p_{real}, p_{baseline})$	$KL(p_{real}, p_{ours})$	$KL(p_{real}, p_{baseline})$
Ketton	5.06 ± 0.35	4.68 ± 0.56	3.66 ± 0.73	$\textbf{1.86} \pm \textbf{0.42}$	$\textbf{1.85} \pm \textbf{0.62}$	7.73 ± 0.18
Berea	0.49 ± 0.07	0.50 ± 0.12	$\textbf{0.34} \pm \textbf{0.08}$	1.36 ± 0.25	$\textbf{0.33} \pm \textbf{0.11}$	5.91 ± 0.54
Doddington	$\textbf{0.42} \pm \textbf{0.10}$	3.41 ± 1.68	2.65 ± 2.29	3.35 ± 1.13	$\textbf{4.83} \pm \textbf{2.06}$	7.92 ± 0.27
Estaillades	$\textbf{0.80} \pm \textbf{0.24}$	3.41 ± 0.46	1.85 ± 0.29	2.05 ± 1.05	$\textbf{4.62} \pm \textbf{0.66}$	6.93 ± 0.39
Bentheimer	$\textbf{0.47} \pm \textbf{0.08}$	1.38 ± 0.49	$\textbf{1.24} \pm \textbf{0.41}$	3.44 ± 1.91	1.20 ± 0.73	1.25 ± 0.12

Table 3: KL divergence between real, our and the baseline distributions of statistics (permeability, Euler characteristic, and surface area) for size 160^3 . The standard deviation was computed using the bootstrap method with 1000 resamples.



Figure 7: Merrigum House 3872×2592 photo and its learned 2D texture manifold using our model.

4.5 Learning Texture Manifolds from Raw Data and Texture Detection

The learned manifold in section 4.3 was obtained from well prepared data and a single image in section 4.4. Real cases usually do not have clean data and require either expensive data preparation or unsupervised methods. Our model can learn texture manifolds from raw data such as a collection of highresolution photos. To cope with training texture manifolds on raw data, we suggest to construct $p^*(x, x')$ in equation 3 with two crops from almost the same location. In Figure 7 we provide a manifold learned from House photo.

4.6 Application to 3D Synthesis

In this section, we demonstrate the applicability of our model to the Digital Rock Physics. We trained our model on 3D Porous Media structures[†] (i.e. see Fig. 8a) of five different types: Ketton, Berea, Doddington, Estaillades and Bentheimer. Each type of rock has an initial size 1000^3 binary voxels. As the baseline, we considered Porous Media GANs (Mosser et al., 2017), which is deep convolutional GANs with 3D convolutional layers.

For the comparison of our model with real samples and the baseline samples, we use permeability statistics and two so-called Minkowski functionals.



(a) Real (b) Ours (c) Baseline Figure 8: Real, synthetic (our model) and synthetic (baseline model) Berea samples of size 150^3 .

We used the following experimental setup. We trained our model on random crops of size 160^3 on all types of porous structures. We also trained five baseline models on each type separately. Then we generated 500 synthetic samples of size 160^3 of each type using our model and the baseline model. We also cropped 500 samples of size 160^3 from the real data. As a result, for each type of structure, we obtained three sets of objects: real, synthetic and baseline.

The visual result of the synthesis is presented in Fig. 8 for Berea. In the figure, there are three samples: real (i.e., cropped from the original big sample), ours and a sample of the baseline model. Because our model is fully convolutional, we can increase the generated sample size by expanding the spatial dimensions of the latent embedding z. The network structure allows to produce larger texture sizes. Then, for each real, synthetic and baseline objects we calculated three statistics: permeability, Surface Area and Euler characteristics. To measure the distance between distributions of statistics for real, our and baseline samples we approximated these distributions by discrete ones obtained using the histogram method with 50 bins. Then for each statistic, we calculated KL divergence between the distributions of the statistic of a) real and our generated samples; b) real and baseline generated samples.

The comparison of the KL is presented at Tab. 3 for the permeability and for Minkowski functionals. As we can see, our model performs better accordingly for most types of porous structures.

[†]All samples were taken from Imperial College database

5 CONCLUSIONS AND FUTURE WORK

In this paper, we proposed a novel model for multitexture synthesis. We showed it ensures full dataset coverage and can detect textures on images in the unsupervised setting. We provided a way to learn a manifold of training textures even from a collection of raw high-resolution photos. We also demonstrated that the proposed model applies to the real-world 3D texture synthesis problem: porous media generation. Our model outperforms the baseline by better reproducing physical properties of real data. In future work, we want to study the texture detection ability of our model for improving segmentation in an unsupervised way and seek for its new applications.

ACKNOWLEDGEMENTS

Aibek Alanov, Max Kochurov, Dmitry Vetrov were supported by Samsung Research, Samsung Electronics. The work of Dmitry Vetrov was supported by the Russian Science Foundation grant no.17-71-20072. The work of E. Burnaev and D. Volkhonskiy was supported by the MES of RF, grant No. 14.615.21.0004, grant code: RFMEFI61518X0004. The authors E. Burnaev and D. Volkhonskiy acknowledge the usage of the Skoltech CDISE HPC cluster Zhores for obtaining some results presented in this paper.

REFERENCES

- Bergmann, U., Jetchev, N., and Vollgraf, R. (2017). Learning texture manifolds with the periodic spatial gan. *ICML*.
- Cimpoi, M., Maji, S., Kokkinos, I., Mohamed, S., and Vedaldi, A. (2014). Describing textures in the wild. In *Proc. IEEE CVPR*, pages 3606–3613, Washington, DC, USA. IEEE Computer Society.
- Frigo, O., Sabater, N., Delon, J., and Hellier, P. (2016). Split and match: Example-based adaptive patch sampling for unsupervised style transfer. In *Proc. IEEE CVPR*, pages 553–561.
- Gatys, L., Ecker, A. S., and Bethge, M. (2015). Texture synthesis using convolutional neural networks. In *NIPS*, pages 262–270.
- Gatys, L. A., Bethge, M., Hertzmann, A., and Shechtman, E. (2016a). Preserving color in neural artistic style transfer. arXiv preprint arXiv:1606.05897.
- Gatys, L. A., Ecker, A. S., and Bethge, M. (2016b). Image style transfer using convolutional neural networks. In *Proc. IEEE CVPR*, pages 2414–2423.

- Goodfellow, I., Pouget-Abadie, J., Mirza, M., Xu, B., Warde-Farley, D., Ozair, S., Courville, A., and Bengio, Y. (2014). Generative adversarial nets. In *NIPS*, pages 2672–2680.
- Jetchev, N., Bergmann, U., and Vollgraf, R. (2016). Texture synthesis with spatial generative adversarial networks. *arXiv preprint arXiv:1611.08207*.
- Johnson, J., Alahi, A., and Fei-Fei, L. (2016). Perceptual losses for real-time style transfer and super-resolution. In *ECCV*, pages 694–711. Springer.
- Kingma, D. P. and Ba, J. (2015). Adam: A method for stochastic optimization. In *International Conference* on Learning Representations (ICLR).
- Li, C. and Wand, M. (2016). Combining markov random fields and convolutional neural networks for image synthesis. In *Proceedings of the IEEE Conference* on Computer Vision and Pattern Recognition, pages 2479–2486.
- Li, Y., Fang, C., Yang, J., Wang, Z., Lu, X., and Yang, M.-H. (2017). Diversified texture synthesis with feedforward networks. In *Proc. CVPR*.
- Miyato, T., Kataoka, T., Koyama, M., and Yoshida, Y. (2018). Spectral normalization for generative adversarial networks. *ICLR*.
- Mosser, L., Dubrule, O., and Blunt, M. J. (2017). Reconstruction of three-dimensional porous media using generative adversarial neural networks. *Physical Review E*, 96(4):043309.
- Szegedy, C., Vanhoucke, V., Ioffe, S., Shlens, J., and Wojna, Z. (2016). Rethinking the inception architecture for computer vision. In 2016 IEEE Conference on Computer Vision and Pattern Recognition, CVPR 2016, Las Vegas, NV, USA, June 27-30, 2016, pages 2818– 2826.
- Ulyanov, D., Lebedev, V., Vedaldi, A., and Lempitsky, V. S. (2016). Texture networks: Feed-forward synthesis of textures and stylized images. In *ICML*, pages 1349–1357.
- Ulyanov, D., Vedaldi, A., and Lempitsky, V. Instance normalization: the missing ingredient for fast stylization. corr abs/1607.0 (2016).
- Ulyanov, D., Vedaldi, A., and Lempitsky, V. (2017). Improved texture networks: Maximizing quality and diversity in feed-forward stylization and texture synthesis. In *Proceedings of the IEEE Conference on Computer Vision and Pattern Recognition*, pages 6924–6932.
- Volkhonskiy, D., Muravleva, E., Sudakov, O., Orlov, D., Belozerov, B., Burnaev, E., and Koroteev, D. (2019). Reconstruction of 3d porous media from 2d slices. arXiv preprint arXiv:1901.10233.
- Xian, W., Sangkloy, P., Agrawal, V., Raj, A., Lu, J., Fang, C., Yu, F., and Hays, J. (2018). Texturegan: Controlling deep image synthesis with texture patches. In *Proceedings of the IEEE Conference on Computer Vision and Pattern Recognition*, pages 8456–8465.
- Zhou, Y., Zhu, Z., Bai, X., Lischinski, D., Cohen-Or, D., and Huang, H. (2018). Non-stationary texture synthesis by adversarial expansion. arXiv preprint arXiv:1805.04487.