# I Want to Break Square-free: The 4p-1 Factorization Method and Its RSA Backdoor Viability

Vladimir Sedlacek<sup>1,2</sup>, Dusan Klinec<sup>1</sup>, Marek Sys<sup>1</sup>, Petr Svenda<sup>1</sup> and Vashek Matyas<sup>1</sup>

<sup>1</sup>Masaryk University, Czech Republic

<sup>2</sup>Ca' Foscari University of Venice, Italy

Keywords: Backdoor, Complex Multiplication, Integer Factorization, RSA Security, Smartcard.

Abstract: We analyze Cheng's 4p-1 factorization method as the means of a potential backdoor for the RSA primes

generated inside black-box devices like cryptographic smartcards. We devise three detection methods for such a backdoor and also audit 44 millions of RSA keypairs generated by 18 different types of cryptographic devices. Finally, we present an improved, simplified and asymptotically deterministic version of the method, together with a deeper analysis of its performance and we offer a public implementation written in Sage.

#### 1 INTRODUCTION

Factorization of composite integers is an old and important problem and cryptographic schemes such as RSA are based on its intractability. RSA is one of the most frequently deployed public key cryptosystems, and a possible factorization of RSA moduli could have a serious impact on the security of realworld applications, as was demonstrated in past incidents such as finding weak RSA keys used for TLS (Heninger et al., 2012), LogJam (Adrian et al., 2015) or factorable RSA keys from cryptographic smartcards known as the ROCA attack (Nemec et al., 2017) with at least hundreds of millions affected devices. The performance of already known factorization methods, together with the required security margin, determine the necessary security parameters (e.g., the length of the prime factors p,q of the RSA modulus n = p.q, conditions on the structure of the primes). Relevant standards (e.g., NIST FIPS 140-2 (National Institute of Standards and Technology, 2007), BSI TR-02102-1 (Bundesamt fur Sicherheit in der Informationstechnik, 2018), keylength.com (Giry, 2019)) then define the minimal required parameters.

While the performance of the fastest generalpurpose factorization algorithms such as the Number Field Sieve (NFS) influences the minimal secure length of the RSA moduli, the special purpose factorization methods define the vulnerable format of primes that should be avoided. The short list of factorization algorithms is:

- 1. General-purpose work for general integers *n*. Pollard ρ (Pollard, 1975), Quadratic Sieve (Pomerance, 1985) and asymptotically fastest NFS (Pollard, 1993) belong to this group.
- 2. Special purpose very efficient when a factor p|n or n itself is of a special form:
- (a) A certain number related to the prime factor p is smooth (has only small prime divisors) Pollard's p-1 (Pollard, 1974), Williams's p+1 (Williams, 1982), Bach-Shallit (Bach and Shallit, 1985) and Lenstra's Elliptic Curve (ECM) (Lenstra, 1987) methods assume smoothness of the integers p-1, p+1,  $\phi_k(p)$  (k-th cyclotomic polynomial) and #E(p), respectively.
- (b) Assumptions about p or n: there are fast methods for n of the form  $n = p^r q$  (Boneh et al., 1999) or  $n = p^r q^s$  (Coron et al., 2016). Cheng's 4p 1 (Cheng, 2002a) method is effective whenever the square-free part of 4p 1 is small.

All of the mentioned methods look for a multiple kp of some uknown prime divisor p|n. In the last step, the methods compute gcd(n,kp)=d. If 1 < d < n, then a factor is found and the factorization can continue recursively. The methods are probabilistic since the factorization fails when d=n.

If a special form of primes allows for an efficient factorization of RSA moduli, an adversary is motivated to subvert the prime generation to produce such keys. This might serve as a backdoor, as the adversary would then be able to perform the factorization much

ISBN: 978-989-758-378-0

faster than anyone else. We focus on the relatively unknown 4p-1 method in this paper, whose existence might naturally introduce such a setting .

The contributions of the paper<sup>1</sup> are the following:

- we discuss the viability of the method as a potential backdoor from different perspectives;
- we perform an audit of a large RSA keypair dataset generated by 18 different types of cryptodevices with respect to a potential backdoor;
- we give a more detailed and more precise analysis
  of the algorithm and show that the algorithm is
  asymptotically deterministic;
- we present a simplification of the method and show that the number of expected iterations is 2-4 times lower than stated in (Cheng, 2002b);
- we offer a compact public implementation of the method in Sage, together with an extensive runtime analysis;
- we discover and explain a discrepancy (that governs the possibility of modulus factorization) between random primes and primes generated by certain smartcards.

The paper is organized as follows: In Section 2, we give a brief overview of the method, together with the related work. Description of the simplified method can be found in Section 3. Section 4 is devoted to a deeper analysis of the method. Practical limits of the method and time analysis of the Sage implementation are discussed in Section 5. Section 6 is concerned with the real-world impact of the algorithm and covers both the backdoor discussion and our audit. Finally, conclusions are given in Section 7.

#### 2 PREVIOUS WORK

Chengs's 4p-1 method is similar to Lenstra's ECM (Lenstra, 1987). Both methods work on an elliptic curve (EC)  $E(\mathbb{Z}_n)$  (a set of points  $(x,y) \in \mathbb{Z}_n \times \mathbb{Z}_n$ ) defined by  $a,b \in \mathbb{Z}_n$  and the Weierstrass equation:

$$E(\mathbb{Z}_n): y^2 = x^3 + ax + b,$$

where n is the number to be factored and  $4a^3 + 27b^2 \neq 0 \pmod{n}$ . Both methods work due to the natural mapping  $(\mathbb{Z}_n \overset{(\text{mod } p)}{\mapsto} \mathbb{F}_p)$  that induces a homomorphism  $E(\mathbb{Z}_n) \mapsto E(\mathbb{F}_p)$  by reducing the coordinates modulo p.

The methods compute the mutiple mP for a point P on  $E(\mathbb{Z}_n)$ . If  $m \in \mathbb{Z}$  is a multiple of  $\#E(\mathbb{F}_p)$  (order of

the EC over  $\mathbb{F}_p$ ), then the computation of a certain inversion modulo n fails (inversion of multiple of p for p|n) during the scalar multiplication, which reveals p. The methods perform the following steps:

- 1. choose an elliptic curve  $E(\mathbb{Z}_n)$ ,
- 2. choose a random point  $P \in E(\mathbb{Z}_n)$ ,
- 3. compute  $mP = \left(\frac{\varphi_m(P)}{\psi_m(P)^2}, \frac{\omega_m(P)}{\psi_m^3(P)}\right)$ , for  $\psi_m(P), \omega_m(P), \varphi_m(P) \in \mathbb{Z}_n$ ,
- 4. compute  $gcd(\psi_m(P), n)$ .

The methods differ in two points: how the curve is chosen and how mP is computed. In ECM, random ECs are chosen with a hope that their order  $\#E(\mathbb{F}_p)$  is smooth, so m is taken here as product of small primes (e.g., m = B! for some small B). It is hard to find a point on the curve  $E(\mathbb{Z}_n)$  for the composite n in general. In order to overcome this difficulty, the point P is chosen first and the curve (respectively constants a, b) is chosen accordingly in ECM.

In Cheng's 4p-1 method, we hope that a given D is a square-free part of 4p-1. The method constructs  $E(\mathbb{Z}_n)$  (computes a,b) so that the corresponding  $E(\mathbb{F}_p)$  is anomalous (size of EC is equal to p i.e.  $\#E(\mathbb{F}_p) = p$ ), so m = n is taken here as a multiple of p. Since the method constructs the EC first, it is important that Cheng found a way how to avoid working with points explicitly. Instead of a direct computation of the scalar multiple nP, he used the *n*-th division polynomial  $\psi_n$  to compute the required  $\psi_n(P) = \psi_n(x)$  for a randomly chosen  $x \in \mathbb{Z}$ , which he hopes to be an x-coordinate of some point on  $E(\mathbb{F}_n)$ . Cheng's method uses the complex multiplication (CM) method (Bröker and Stevenhagen, 2007) to construct an anomalous EC. CM computes the jinvariant of the curve as a root of the Hilbert polynomial  $H_{-D}(x)$  in  $\mathbb{F}_p$  corresponding to D. There are two different yet related curves (twists) E and  $E_c$ with the given j-invariant having exactly p-2 and p points, respectively. The EC E is defined by the constants a, b, which can be computed as rational functions of the *j*-invariant, i.e., a = a(j), b = b(j) defines E. The EC  $E_c$  is defined by the j-invariant and some quadratic non-residue c in  $\mathbb{F}_p$ , i.e., a =a(j,c),b=b(j,c). Since the method cannot distinguish between a curve with p points and a curve with p+2 points over  $\mathbb{F}_p$ , Cheng's method computes nP(more precisely  $\psi_n$ ) for both curves. The method iterates through various values of x (to guess the xcoordinate of some point) and various values of c (to guess the quadratic non-residue), hence two for-loops are used in the method. Cheng stated that the probability of a successful guess of x or a correct twist is  $\frac{1}{2}$ . Later research on ECs (Rubin and Silverberg, 2007)

<sup>&</sup>lt;sup>1</sup>See the implementation and the additional materials at https://crocs.fi.muni.cz/papers/Secrypt2019.

showed that it is possible to choose the correct twist (having p elements) with some small additional effort (at least with the knowledge of p). However, we will show later that Cheng's method works for both twists without influencing the probability of success.

Cheng introduced his method in 2002 in (Cheng, 2002a). The original method computes the *j*-invariant as the root of the Hilbert polynomial (HP)  $H_{-D}(X)$ of degree one. Thus in this case we have a concrete value of the j-invariant and are able to construct a concrete EC E over  $\mathbb{Z}_n$  (up to a twist). There are only six HPs of degree one that can occur (we are not counting the cases  $-D \in \{-4, -7, -8\}$  which are excluded by a congruence condition on D) so the method can be used for a prime divisor p of n of six different forms. In the same year, Cheng generalized his method in (Cheng, 2002b) for HPs of an arbitrary degree. In the generalized version, a concrete j-invariant is not computed (as finding roots of polynomials modulo n is very hard in general), but the method works with j symbolically. In 2017, Shirase published the paper (Shirase, 2017), where he followed up on Cheng's older publication (Cheng, 2002a) (he clearly missed the newer one). Although Shirase "reinvented" Cheng's method only for HPs of degree at most two, the contribution of his work is not negligible. Shirase improved Cheng's unclear description of his method (especially the equation  $g(X) = P_n(x) \in \mathbb{Z}/(n)[X]$  on page 6 of (Cheng, 2002b) is not clear enough). On the other hand, his description is quite complex and can be simplified.

# 3 A SIMPLER VERSION OF CHENG'S 4p-1 METHOD

In our simplified method, we assume that n, the number to be factored, has a prime divisor p satisfying

$$4p - 1 = Ds^2,$$

where D is square-free (note that this immediately implies  $D \equiv 3 \pmod{8}$ ). We will also assume  $D \neq 3$  (the case D = 3 is much easier and is handled separately in (Shirase, 2017)). For simplicity of the presentation, we will only deal with the case  $n = p \cdot q$ , where q is also a prime, although this is not a necessary condition. The most important ideas involved in the algorithm are the following:

1. the number of points on a curve  $E(\mathbb{F}_p)$  can be controlled through the CM method – in our case, finding a root j of the HP modulo p and constructing an EC E with j as its j-invariant ensures that  $E(\mathbb{F}_p)$  is either p or p+2;

- 2. instead of working with unknown roots  $j \in \mathbb{F}_p$  of the HP  $H_{-D}$ , we can make symbolic computations in the ring  $Q := \mathbb{Z}_n[X]/(H_{-D}(X))$ ;
- 3. division polynomials  $\psi_n$  can be used to compute desired zero denominators  $(\psi_n(P) \equiv 0 \pmod{p})$  in coordinates of the point at infinity O:

$$O = nP = \left(\frac{\varphi_n(P)}{\psi_n(P)^2}, \frac{\omega_n(P)}{\psi_n^3(P)}\right). \tag{1}$$

```
Input: n (the integer to be factored); D (the
                                          part of
           square-free
           4p-1 for p|n
Output: p (or failure)
compute H_{-D,n}(X) (the -D-th HP modulo n);
Q \leftarrow \mathbb{Z}_n[X]/(H_{-D,n}(X));
j \leftarrow [X] \in Q;
k \leftarrow j \cdot (1728 - j)^{-1} \in Q (*);
a, b \leftarrow 3k, 2k \in Q;
choose bound B appropriately (for example
 B = 10);
forall i \in \{1, 2, \dots, B\} do
    generate random x_i \in \mathbb{Z}_n \subseteq Q;
    z \leftarrow \Psi_n(a,b,x_i) \in Q;
    d = \gcd(\bar{z}(X), H_{-D,n}(X)) \in \mathbb{Z}_n[X] \ (*);
    r \leftarrow \gcd(d, n);
    if 1 < r < n then
     return r;
    end
```

Algorithm 1: A simplified version of Cheng's 4p-1 factorization method.

In our simplified Algorithm 1 of Cheng's algorithm (Cheng, 2002a), two operations are marked by (\*) since these operations may fail. Both of these operations (the computation of d or the inverse  $(1728 - j)^{-1}$  in Q) can be performed using the extended version of Euclid's algorithm with polynomials over  $\mathbb{Z}_n[X]$  as an input. The problematic step in the Euclid's algorithm is to compute  $q_k, r_{k-1}$  such that  $r_{k-2} = q_k r_{k-1} + r_k$ , when the leading coefficient lc of  $r_{k-1}$  polynomial is not coprime to n. However, this means that we can directly return gcd(lc, n) > 1.

#### 4 ANALYSIS OF THE METHOD

This section focuses on a clear description and explanation of the method (Section 4.1) and its analysis (Subsections 4.2, 4.3). The original Cheng's method computes within two ECs – curve defined by the a,b and its twist defined by same a,b and some

quadratic non-residue  $c \pmod{p}$ . Since p is unknown, Cheng's algorithm iterates through various c. In Section 4.2 we show that Cheng's algorithm works for both twists, hence the c-loop can be omitted, and the algorithm can be simplified to Algorithm 1. Moreover, in Subsection 4.3 we show that the average number of iterations (the x-loop) of the method depends on the class number h(-D) (the degree of the HP  $H_{-D}(X)$ ) and is close to 1 for a large D.

### 4.1 Correctness of the Algorithm

Many computations in the algorithm are performed over the quotient ring  $Q = \mathbb{Z}_n[X]/(H_{-D,n}(X))$ . Without proof, we claim that the substitution  $X \mapsto j$  induces a ring homomorphism  $h_j : Q \to \mathbb{F}_p$ . In other words, any computation in Q corresponds to a symbolic computation with a root  $j \in \mathbb{Z}_n$  of the HP (i.e.,  $H_{-D,n}(j) \equiv 0 \pmod{p}$ ). Hence  $X \mapsto j$  induces a homomorphism  $Q \mapsto \mathbb{Z}_n$ , which can be composed with the natural projection  $\mathbb{Z}_n \mapsto \mathbb{F}_p$  to obtain the homomorphism  $h_j$ . Figure 1 depicts the relation of computation in  $\mathcal{F}_p$  and Q through the  $h_j$ . It should be noted that, when working in Q, we are working symbolically with all roots of the HP modulo p at once.

The key and most time consuming part of the algorithm is the computation of the division polynomial  $\psi_n(P)$  related to the given EC E. In general,  $\psi_n(P)$  is a polynomial in a,b (that define E) and the coordinates (x,y) of the point P. When n is odd, y only occurs in even powers and thus can be removed using the defining Weierstrass equation, so that  $\psi_n(P) = \psi_n(a,b,x)$  becomes a polynomial in a,b,x only. The homomorphism  $h_j$  maps  $\psi_n(a,b,x) \in Q$  computed in the method to  $0 \in \mathbb{F}_p$ , as Figure 1 illustrates.

In Algorithm 1, we compute  $\gcd(\overline{z}(X), H_{-D,n}(X)) = d$  for the lift  $\overline{z}$  of  $z \in Q$  to  $\mathbb{Z}_n[x]$ . Lemma 4 in (Cheng, 2002b) says that d is a constant from  $\mathbb{Z}_n$ . Since  $h_j(H_{-D,n}(X)) = 0$  and  $h_j(\psi_n(a,b,x)) = 0$ , we must have  $d \equiv 0 \pmod{p}$ .

For a further analysis, we will need to understand the structure of Q. First note that the -D-th Hilbert polynomial splits completely modulo p (Bröker and Stevenhagen, 2007), so we have  $H_{-D}(X) \equiv \prod_{i=1}^{h(-D)} (X-j_i) \pmod{p}$  for some pairwise distinct  $j_1, \ldots, j_{h(-D)} \in \mathbb{Z}$  (and therefore the ideals  $(X-j_i) \subseteq \mathbb{F}_p[X]$  are pairwise comaximal). Now let  $H_{-D,p}(X), H_{-D,q}(X)$  be the projections of  $H_{-D}(X)$  to  $\mathbb{F}_p$  and  $\mathbb{Z}_q$ , respectively. Applying the generalized Chinese remainder theorem several times, we obtain the isomorphisms:

$$Q = \mathbb{Z}_n[X]/(H_{-D,n}(X))$$

$$\cong \mathbb{Z}_q[X]/(H_{-D,q}(X)) \times \mathbb{F}_p[X]/(H_{-D,p}(X))$$

$$\cong \mathbb{Z}_q[X]/(H_{-D,q}(X)) \times \prod_{i=1}^{h(-D)} \mathbb{F}_p[X]/(X - j_i)$$

$$\cong \mathbb{Z}_q[X]/(H_{-D,q}(X)) \times \prod_{i=1}^{h(-D)} \mathbb{F}_p.$$

In particular, we have h(-D) different projections from Q to  $\mathbb{F}_p$ , and these are essentially given by lifting an element from Q to  $\mathbb{Z}_n[X]$ , substituting some  $j_i$  into the obtained polynomial and reducing the result modulo p.

#### 4.2 Both Twists Work

If the constructed curve  $E: y^2 = f(x)$  (where f(x) = $x^3 + 3kx + 2k$ ) has p points over  $\mathbb{F}_p$ , it is clear that for x such that  $(\frac{f(x)}{p}) = 1$ , the value  $\psi_n(x)$  will be zero modulo p (since this x then represents a coordinate of a point on  $E(\mathbb{F}_p)$ ). However, if E has p+2 points over  $\mathbb{F}_p$ , it must be a quadratic twist of some curve  $E': y^2 = x^3 + 3kc^2x + 2kc^3$  for some  $c \in \mathbb{F}_p, \left(\frac{c}{p}\right) = -1$ , such that E' has p points over  $\mathbb{F}_p$ . Then there is an isomorphism  $E \to E'$  over  $\mathbb{F}_p(\sqrt{c})$ given by  $(x,y) \mapsto (cx, c^{3/2}y)$ . Since *c* is invertible, this implies that the division polynomials of the curves must also be related by an invertible transformation. More specifically, if we let  $\psi_{n,E}(x), \psi'_{n,E'}(x)$  be the division polynomials associated to E and E', respectively, then we have  $\psi_{n,E'}(x) = \psi_{n,E}(cx)$ . Thus if  $\left(\frac{f(c^{-1}x)}{p}\right) = 1$ , the value  $\psi_n(x)$  will be zero modulo p as well. Since for fixed c the values  $c^{-1}x$  have the same distribution as x, we do not have to iterate over the twists and can fix any of them instead.

Moreover, the probability that value  $\psi_n(x)$  will be zero modulo p for a fixed curve and a randomly chosen  $x \in \mathbb{F}_p$  (more precisely, the projection of a randomly chosen  $x \in \mathbb{Z}_n$ ) is  $p_t p_x + (1-p_t)(1-p_x)$ , where  $p_t$  is the probability of choosing the right twist and  $p_x$  is the probability of the event  $\left(\frac{f(x)}{p}\right) = 1$ . Thus under the classical heuristical assumption

Thus under the classical heuristical assumption that  $p_t = \frac{1}{2}$  (or alternatively, after calculating that  $p_x$  is very close to  $\frac{1}{2}$ ), the above probability is  $\frac{1}{2}$ .

#### **4.3** Expected Number of Iterations

Now we can estimate the probability that the core part of the algorithm will work. First note that when we are considering an EC over a product of rings, all the

$$\mathbb{F}_{p}: H_{-D}(j) = 0 \qquad \rightarrow \qquad (a,b) = \left(\frac{3j}{1728 - j}, \frac{2j}{1728 - j}\right) \qquad \rightarrow \qquad \psi_{n}(a,b,x_{i}) = 0$$

$$\uparrow h_{j}: X \mapsto j \qquad \qquad \uparrow h_{j}: X \mapsto j \qquad \qquad \uparrow h_{j}: X \mapsto j$$

$$Q: H_{-D,n}(X) = 0 \qquad \rightarrow \qquad (a,b) = \left(\frac{3X}{1728 - X}, \frac{2X}{1728 - X}\right) \qquad \rightarrow \qquad \psi_{n}(a,b,x_{i}).$$

Figure 1: A diagrammatic overview of arithmetic in  $\mathbb{F}_p$  and Q.

associated rational functions (such as the point multiplication expression (1)) can be computed coordinatewise, with the caveat that whenever the result in some (but not all) coordinates would be the neutral element, the whole result is undefined (as there are no "points in semi-infinity"). This could be fixed by properly defining the projective space over the product of rings, but we do not need it here. This undefined behavior is exactly what we want to achieve, as one of the denominators will then reveal a factor of n.

Thus when we have an elliptic curve over

$$Q\cong \mathbb{Z}_q[X]/(H_{-D,q}(X))\times \prod_{i=1}^{h(-D)}\mathbb{F}_p,$$

the algorithm will succeed for a fixed  $x \in \mathbb{Z}_n$  whenever there is at least one copy of  $\mathbb{F}_p$  over which the x corresponds to the right twist (unless this happens over all of the copies at the same time and simultaneously over  $\mathbb{Z}_q[X]/(H_{-D,q}(X))$ , which is extremely unlikely, as q has no relation to  $H_{-D}(X)$ ). Heuristically, these copies of  $\mathbb{F}_p$  behave independently, so by the argumentation in Section 4.2, the estimated probability that one iteration of the loop over  $x_i$ 's in Algorithm 1 reveal p is  $1-2^{-h(-D)}$ . Therefore the expected number of the times the loop will have to be executed is close to

$$\frac{1}{1-2^{-h(-D)}} = \frac{2^{h(-D)}}{2^{h(-D)}-1}.$$

Thus when h(-D) = 1, one iteration of the loop will work with probability around  $\frac{1}{2}$ , but for a large h(-D), the probability is almost 1 and the algorithm becomes almost deterministic. These claims are also supported by an empirical evidence in Section 5.2.

Note that this is a better result than in both (Cheng, 2002a) and (Shirase, 2017), where both twists are non-deterministically tested and the expected number of execution times of the innermost loop is claimed to be around 4.

## 5 TIME ANALYSIS AND PRACTICAL LIMITS OF THE METHOD

When we do not know D in advance, we could try to loop through all possible values of D up to some bound. This yields the complexity  $(D\log n)^{O(1)}$  (Cheng, 2002b), as the computation of the -D-th HP is exponential in D, while all other parts of Algorithm 1 can be performed in a time polynomial in  $\log N$  and D. Compare this to Pollard's p-1 method with complexity  $(B\log n)^{O(1)}$ , where B is the largest prime factor of p-1). When D is small (or known), this is polynomial in  $\log n$ , which is asymptotically much better than for any general classical non-quantum algorithm.

This quickly becomes inefficient for larger values of D though, for several reasons. The degree of the HPs grows quite fast, which complicates both the computations in the ring Q and the computation of the HPs themselves, and their coefficients grow even more quickly, which might eventually become a memory problem.

It is possible to compute the  $H_{-D,n}$  ( $H_{-D}$  modulo n) directly (Sutherland, 2011) instead of the computation in  $\mathbb{Z}$ , which significantly decreases the memory cost. For instance,  $H_{-D}$  is about 93 GB for D=2093236031 while  $H_{-D,n}$  takes only 24 MB for 4096-bit n as the degree of the  $H_{-D}$  is 100000.

The main practical limit is still the fact that the method is only applicable to numbers of a special form. For expected density results about these numbers, see Section 5.1.

# 5.1 The Expected Occurrence of Factorable Numbers

We will limit ourselves to the RSA case here, because it is probably the most important application of integer factorization in the real-world. Let us take a look at the expected frequency of factorable numbers. First, let us assume that D is fixed and that p is a random 2b-bit integer, so that  $2^{2b-1} . The$ 

condition  $4p - 1 = Ds^2$  is equivalent to  $\frac{4p-1}{D}$  being a square of an odd integer. Since

$$\frac{2^{2b+1}}{D} < \frac{4p-1}{D} < \frac{2^{2b+2}}{D}$$

and the number of odd integer squares in the interval  $\left[\frac{2^{2b+1}}{D}, \frac{2^{2b+2}}{D}\right]$  is roughly

$$\frac{1}{2} \left( \sqrt{\frac{2^{2b+2}}{D}} - \sqrt{\frac{2^{2b+1}}{D}} \right) \approx \frac{2^{b-2}}{\sqrt{D}},$$
 (2)

the number of possible 2b-bit primes such that the square-free part of 4p-1 equals D can be roughly estimated as  $\frac{2^{b-2}}{\sqrt{D}}$ . Since the total number of 2b-bit primes is around

$$\frac{2^{2b}}{\ln(2^{2b})} - \frac{2^{2b-1}}{\ln(2^{2b-1})} \le \frac{2^{2b}}{b} \tag{3}$$

by the Prime number theorem, we can roughly estimate that the probability that a random 2b-bit prime is vulnerable to factorization with respect to a given D is around  $\frac{b}{\sqrt{D} \cdot 2^{b+2}}$  (for D=11 and 2b=1024, this is around  $2^{-507}$ ).

If we instead consider all D's up to some bound B instead of one fixed D and use the well-known inequality

$$\sum_{k=1}^{B} \frac{1}{\sqrt{k}} < 2B - 1,$$

it would follow from (2) that the number of possible 2b-bit primes such that the square-free part of 4p-1 equals D < B can be very roughly estimated as

$$\sum_{\substack{D=3\\D\equiv 3\pmod{8}\\D\text{ is quarte free}}}^{B}\frac{2^{b-2}}{\sqrt{D}}\leq 2^{b-2}\frac{1}{8}\sum_{D=1}^{B}\frac{1}{\sqrt{D}}<2^{b-4}\cdot B,$$

which together with (3) gives an estimate that the probability that a random 2b-bit prime is vulnerable to factorization with respect to some D < B is around  $\frac{Bb}{2^{b+4}}$  (for  $B = 2^{54}$  and 2b = 1024, this is  $2^{-453}$ ).

#### 5.2 Run-time Statistics

**Implementation Details.** We implemented the algorithm in Sage, an open-source computer algebra system. We note that to the best of our knowledge there is no other implementation available for the vulnerable primes based on the same principle at the time of writing this paper.

Since most of the mathematical utilities needed are already implemented in Sage, the code is compact and easy to use (although it could probably be optimized even more). The only subtlety was the need to set the internal recursion limit to 20 000 in order to compute the n-th division polynomial (for n much larger than  $2^{2048}$ , this should probably be increased even more).

**Experiment.** The factorization algorithm complexity is mainly determined by the class number h(-D)- degree of the HP  $H_{-D}$ . We sampled the function h(-D) over the square-free discriminants -D $(D \equiv 3 \pmod{8})$ , so that we could measure the running time of the algorithm with the smallest discriminant per given class number. To practically measure the running time of the factorization algorithm, we performed the following experiment. For each  $h(-D) \in [1,1000]$ , we took the smallest absolute value of the discriminant -D found, obtained by sampling as described above. For each discriminant, we randomly generated three composites with the vulnerable prime p of bit-size  $b \in \{256, 512, 1024, 2048\}$ . The composite  $n = p * random\_prime(b)$  has thus bitsize roughly 2b.

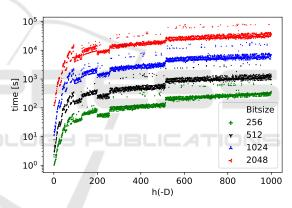


Figure 2: Observed running times of the factorization algorithm for composite bit-sizes  $b \in \{256,512,1024,2048\}$  bits for the smallest discriminant found per class number. Three composites with the vulnerable prime of the given bit-size were randomly generated per discriminant.

Figure 2 depicts the results of the experiment, i.e., the overall running time of the factorization algorithm for composite n with respect to the given class number. Also, the relation between D's and their corresponding class numbers is depicted in Figure 3, where we can see that the degree h(-D) of the HP oscillates even for close values D.

For comparison, the current factorization record using the number field sieve was achieved for an RSA number with 768-bit modulus and it would take almost 2000 years if computed on a single core (in 2009) (Kleinjung et al., 2010).

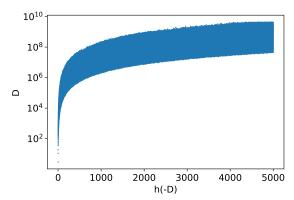


Figure 3: Log-scale of *D* sampled from the interval  $[0, 2^{32} + 3]$ ) and corresponding h(-D).

**Run-time Independence on** D**.** The parameter D affects the coefficient sizes and computation time of the HP  $H_{-D}$ . Besides that, the D does not affect the rest of the algorithm. The computation of  $H_{-D}$  is also easily parallelizable. As we compute  $H_{-D}$  modulo n, from a certain class number, e.g., class number 110 for 4096-bit modulus, the coefficients of the  $H_{-D}$  become larger than n, thus the complexity depends only on h(-D).

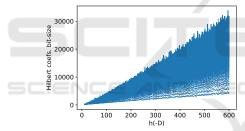


Figure 4: Bit-sizes of all Hilbert polynomial coefficients for the smallest D corresponding to the given class number. The figure illustrates run-time independence on D as coefficients quickly grow over n.

Figure 4 demonstrates the growth of the coefficients of  $H_{-D}(X)$ . For comparison, Figure 5 shows how the computation time is affected by D although the class number is the same (in the case where reduction modulo n is only done afterwards).

**Modulus Bit-size Complexity.** As seen from the experiment, the modulus bit-size contributes to the overall complexity of the factorization algorithm by a linear factor O(log(b)) with respect to the class number as the modulus size mainly affects the division polynomial. This enables us to empirically study the factorization algorithm mainly with respect to the class number with the lowest such D and with the lowest bit-size to reduce computation time without affecting the results validity. Figure 6 depicts the linear model curve fitting over 2048 prime based mod-

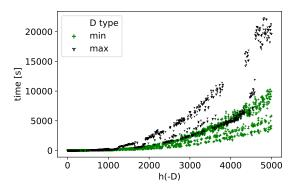


Figure 5: The time computation of the Hilbert polynomial and values of maximal and minimal sampled D for class numbers h(-D) in [1,5000].

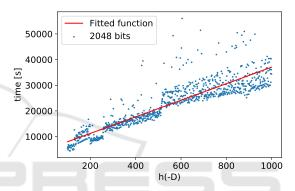


Figure 6: Running time for the factorization algorithm w.r.t. h(-D) and fitted linear function for 2048 bit prime size.

uli and Table 1 shows the linear models fitted for all tested bit-sizes.

**Component Timing.** The computation of the division polynomial is by far the most expensive operation for class numbers under 1000 (and even for higher ones if the HP is computed modulo n directly). As class numbers grow over 1000, the  $H_{-D}(X)$  computation becomes more significant. Figure 7 illustrates the factorization algorithm timing by two components, the evaluation of the division polynomial and HP computation for b=256. Around the class number 2000, the component timing becomes equal. For higher class numbers, the  $H_{-D}(X)$  computation asymptotically dominates the overall computation time.

Table 1: Runtime linear model fit with respect to the class number.

p bit-size	Fitted mod		
256	0.33887x	_	1.17973
512	1.23834x	+	81.44157
1024	6.57677 <i>x</i>	+	519.07422
2048	32.7223x	+	4614.71032

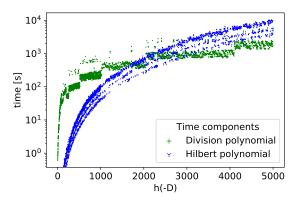


Figure 7: Algorithm log run-time breakdown to two major components: the evaluation of the division polynomial and the computation of  $H_{-D}(X)$  for b = 256.

Inner Loop Iterations. Observe the number of inner loop iterations in the depicted dataset. From the total number of experiments  $12\,000\,(1000\cdot 4\cdot 3)$ , only 12 experiments needed more than one iteration. In total, the average number of iterations is 1.001834. The class number for all experiments requiring more than one iteration was in the interval [1,4], which supports our claim that the number of expected iterations quickly converges to 1 with higher class numbers.

Computation Resources. Due to the heterogeneous nature of the cluster and the job scheduling system, the jobs were allocated different processors types, namely Intel Xeon Gold 5120 2.20GHz, Gold 6130 2.10GHz, E5-2630 v3 2.40GHz, E5-2650 v2 2.60GHz. The worker nodes are shared among other users, which affects caches of the processor and thus the overall system performance. Due to the mentioned irregularities, the timing measurements are approximate. However, the jobs were allocated across all CPU types randomly.

Running Time Step-changes. There are noticeable changes in the running time of the factorization algorithm for some class number ranges. Even though the experiment jobs ran on a cluster with varying load and processor types, we conclude these regions are not a result of a systematic error as for each discriminant there were three random composites generated, this was performed for all four bit-sizes, thus it gives 12 different experiment jobs per single *D*. The effect is observable in all bit-sizes in all experiments. The regions are present even after the re-computation of the region in further validation experiments. As the division polynomial computation is the main running time component, we conclude the regions are a result of the particular Sage implementation, depending on

the class number. Currently, we have no detailed explanation of the phenomena, and it remains an open problem.

# 6 THE 4p-1 METHOD AS A BACKDOOR

The analysis from the previous section shows that if the RSA primes are sufficiently long and generated randomly, it is almost impossible for the resulting public key to be 4p-1 factorable in practice. Taking the contrapositive, if a public RSA key is 4p-1 factorable, there is an overwhelming probability that at least one of the primes was generated in this way on purpose, instead of being vulnerable by chance.

This could be interesting from the viewpoint of kleptography (Young and Yung, 1997). It would be possible to backdoor the prime number generation methods in black-box devices (such as smartcards or Hardware Security Modules (HSMs) to generate prime(s) p such that the square-free part of 4p-1 is relatively small (as generating such primes is very easy). We first describe the backdoor construction process and later elaborate on the prospective detection methods, showing that the existence of the backdoor cannot be ruled out for the longer key lengths like 2048 bits, if only keys (including private primes) are available for the analysis.

In contrast, the RSA prime number generation in a wide range of open-source cryptographic libraries was already analyzed with no such backdoor found (Svenda et al., 2016).

#### 6.1 The Backdoor Construction

In this section, we investigate the properties of Cheng's 4p-1 method when used as a cryptographic backdoor intentionally producing moduli that are factorable. Namely, we analyze the possibility that the backdoor with a particular choice of D will be both reasonably efficient to exploit for an attacker with the knowledge of chosen D (so he can compute the factorization), yet very hard to detect by an *Inquirer*. We define the Inquirer according to (Young and Yung, 1997) as a person examining the (large number of) generated keys from a potentially backdoored implementation for the statistical presence of any characteristics hinting at the existence of the backdoor. The Inquirer wins if the backdoor is detected with nonnegligible probability. The attacker wins if the presence of the backdoor is not detected, yet the attacker can still factorize the resulting keys in a reasonable time frame.

The use of the method as a backdoor has three phases: 1) selection of suitable backdoor parameters, 2) generation of backdoored prime(s), and 3) factorization of a given (backdoored) public key:

- 1. An attacker selects a value D with a suitably small class number h(-D). An attacker can use either a single fixed D (or a small number of them) for all backdoored primes or generate a separate D for every backdoored key.
- 2. During the RSA keypair generation, the first prime is generated at random (non-backdoored), while the second one is constructed as follows:
  - (a) Generate randomly an odd number s with the length corresponding to the required length of prime.
  - (b) Compute candidate prime p as p = D·s²+1/4.
    (c) Check if candidate p is probable prime using,
  - e.g., the Miller-Rabin primality test.
  - (d) Output p if probable prime, or repeat the construction with a different value of s if not.
- 3. The given public key is factorized using Algorithm 1 as described in Section 3.

#### Method Advantages for Use as a Backdoor.

- All standard RSA key lengths now assumed secure can be backdoored (including 2048, 4096 and 8192-bit lengths).
- No observable bias present in the public keys (if the second prime is chosen at random and the proper distribution of s is chosen).
- A favorable ratio between the factorization time with the knowledge of D (an attacker) and the time required by *Inquirer* to detect the existence of such a D (see Figure 8).
- The adjustable factorization difficulty using value D with suitable class number h(-D).
- The good parallelizability for the Hilbert polynomial computation part of the factorization (Sutherland, 2011) which dominates for the sufficiently large class number – see Figure 7.
- The expected number of invocations of the Miller-Rabin primality test during the keypair generation is heuristically same as for the situation with truly random (non-backdoored) primes.

#### Method Disadvantages (for use as a backdoor).

• Easy detection of the backdoor presence if private keys are available for inspection and same D is reused (two methods are discussed in Section 6.2).

- Need for quick establishment of the D used for the key attempted for the factorization (as unique D has to be used for every keypair).
- The backdooring of keys with short lengths (1280 bits and below) is detectable even when unique D is used (Method 1).
- If the used value D is leaked, the backdoored keys with this specific D become exploitable by anyone (not "only us").

### **Inquirer Detection Strategies**

We propose three principally different methods to detect the presence of backdoor for the different scenarios concerning the availability of private keys for inspection and the length of the inspected keys.

Method 1: Inquirer with Access to the Public Keys

#### **Only.** An *Inquirer* picks a candidate $D_i$ value, assumes the key being backdoored with this $D_i$ attempts to perform the factorization using 4p-1 method. If successful, both the presence as well as the actual parameter $D_i$ used is revealed. The naïve method would be to examine all possible values $D_i$ , starting from 11 until the allowed examination period is exhausted (e.g., at least 1000 vCPU years worth of computa-

tion). Note that an attacker aims to use such a D that has the corresponding class number h(-D) as small as possible to achieve as fast factorization as possible. Figure 3 shows the relation between the value D and its h(-D).

Even if unsuccessful, this examination establishes a lower limit on the computational time that an actual attacker needs for the factorization of a key as seen from Figure 3.

Figure 2 shows the running time to factor a composite n with a particular choice of D, which is only known to the attacker who generated n in this way, i.e., using it as a potential backdoor. The experiment illustrates the growth of the factorization complexity for an attacker knowing the D. On the other hand, an Inquirer trying to detect such a backdoor and without the knowledge of particular D has to try all possible D's up to the  $D_{max}$ . The detection complexity is thus the sum of all factorization times up to the  $D_{max}$  (or surface under the curve up to the  $D_{max}$ ). For an illustration of such case, see Figure 8.

#### Method 2: Inquirer with Access to the Private Key(s) with Shorter Primes (up to $\sim$ 768 bits). An *Inquirer* performs the direct factorization of 4p – 1 value by generic-purpose factorization method. The resulting factors are then checked for the existence of unexpectedly small D (or its multiplies), which would

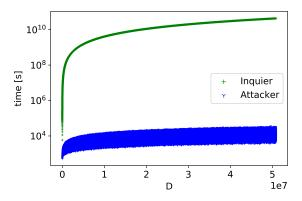


Figure 8: Estimated factorization times for an Inquirer (without knowing D) and an attacker (knowing D) up to the lowest D for class number 5000 and bit-size 1024. The inquirer tries all D's up to the actual D.

implicate the possibility to use 4p-1 method for factorization and thus a presence of the backdoor. The remaining part must be also eligible for square root computation. The expected size of D for a truly random (non-backdoored) prime is large (around the bitlength of the tested prime, see Figure 9 for the experimental results from 10000 random primes), so a small D is unexpected from non-backdoored keys.

Method 3: Inquirer with Access to a Large Number of Private Keys. An Inquirer collects large number of private keys generated by inspected blackbox implementations and computes the batch-GCD algorithm (Heninger et al., 2012) over all 4p-1 values constructed from the corresponding primes. Would the same D be used for any two primes, batch-GCD will succeed in factorization, revealing the presence of the backdoor as well as D used. This method is usable also for larger key lengths than would be Method 2, efficiently analyzing 2048-bits keys and longer.

Here we describe the batch-GCD method. Let have  $g_i = \gcd\left(4p_i - 1, \prod_{i \neq j} 4p_j - 1\right)$  for all primes  $p_i$ . Then for any two primes:  $4p_i - 1 = D_i s_i^2$  and  $4p_j - 1 = D_j s_j^2$  it holds that if  $D_i = D_j \implies D_i | g_i$ .

Thus, we factorize each  $g_i = \prod q_k^{e_k}$ , compute a candidate  $D_i' = \prod q_k^{h_k}$ ,  $0 \le h_k \le e_k$ , i.e., a divisor of  $g_i$ , such that  $D_i' \equiv 3 \pmod{8}$  and  $D_i'$  is square-free. If  $\frac{4p_i-1}{D_i'}$  is a perfect square for some  $D_i'$ , we found  $D_i$ , a square-free part of the  $4p_i-1$ .

As an *Inquirer* can collect and investigate a large number of private keys during batch-GCD, the probability of not investigating at least one pair of two primes with the same *D* quickly decreases due to the Birthday paradox. This motivates any sensible backdooring attacker to use different *D* for every new

prime generated. Having a unique *D* generated in turn creates the need for efficient reconstruction of the *D*'s value on an attacker's side, e.g., leaking it in additional information like padding or maintaining the large database of all the *D*s used.

### **6.3** Audit of Real-world Keys

We collected a large dataset of 512, 1024 and 2048-bit RSA keypairs generated by fifteen different cryptographic smartcards and three HSMs with both public and private keys stored (44.7 million keypairs in total). As we knew the keypair primes, we directly use *Inquirer* methods 2 and 3 to search for a *D* and attempt to detect a potential backdoor.

**Application of Method 2: Factorization of 4p-1.** We used a randomly selected subset from all keys collected with 5 000 512-bit RSA keypairs and 100 public 1024-bit RSA keys for every inspected device. Each prime is analyzed for vulnerability to the 4p-1 factorization method, using Algorithm 1 implemented by the Sage computer algebra system for the actual computation.

We factored 4p-1 (and 4q-1) and computed their square-free parts. In the majority of cases, the square-free parts were the numbers themselves, and the smallest square-free part found having 490 bits in the 1024-bit case and 229 bits in the 512-bit case. Thus these public keys are far from being 4p - 1 facto rable, and it would be impractical to use the 4p-1factorization method on these keys. In fact, if these keys could be factored with the method, then so would be any randomly generated keys of the same bit-size. The section 6.3.1 further discusses the observed results. Note, that we were not able to completely factor a small portion of these numbers in the given time frame (2 hours for one number), but since the Sage factorization algorithm contains a square test and revealed prime factors as large as 110 bits in other cases, we can be reasonably sure that the square-free parts of these unfactored numbers are much larger than 2<sup>54</sup> as

**Application of Method 3: Batch-GCD.** We used all 44.7M collected private keys, including the 2048-bit keys (these keys are not eligible for Method 2 due to their length) to search for the shared value of D using the batch-GCD algorithm (Heninger et al., 2012). Moreover, we added  $\#D = \prod_{D \le 50868011} D$ , i.e., the product of all square-free D's congruent to 3 modulo 8 up to the minimal D with h(-D) = 5000 to a batch-GCD dataset.

We found that no two primes share a common square-free part D in 4p-1 and due to #D all Ds used have to be greater than 50868011. Therefore, we can conclude that if the the backdoor is present, each prime has to have its own unique D (as reusing any D is very unlikely to be missed as it would have to be drawn from a set of  $(44.7M)^2$  possible Ds due to the Birthday paradox to evade detection on our dataset). Note that a unique D also means, that an attacker must be able to 1) infer the D used for the given public key and 2) compute the Hilbert polynomial for this specific D, slowing down the subsequent factorization.

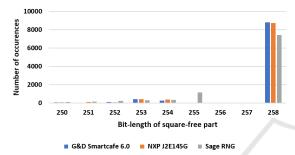


Figure 9: Histogram of bit-lengths of square-free parts obtained from the factorization of 4p-1 values constructed from 10000 primes found in 512-bit RSA keys. All other devices than explicitly listed produced a distribution undistinguishable from the one of the random primes generated by Sage (Sage RNG). The reason for the observed differences are explained in Section 6.3.1.

#### 6.3.1 Distribution of Square-free Parts

We compared the distribution of the square-free parts of 4p-1 and 4q-1 obtained by application of Method 2 for every analyzed device and compared these to the reference distribution for p and q generated randomly by Sage. No significant differences were found, with two exceptions – G&D SmartCafe 6.0 and NXP J2E145G smartcards, as shown on Figure 9. Here, we explain the reason for the observed differences

The expected probability that the number 4p-1 is square-free for a large random prime p is

$$1 - \sum_{r \text{ an odd prime}} \frac{1}{r(r-1)} \approx 0.748$$

(established experimentally from  $10^6$  random primes generated by Sage), because for any (small) odd prime r, 4 is invertible modulo  $r^2$  and we have  $4p \equiv 1 \pmod{r^2}$  iff  $p \equiv \frac{1}{4} \pmod{r^2}$  and there are exactly r(r-1) residue classes modulo  $r^2$  that can contain p. This is consistent with the experimental results obtained from both Sage and most cards. However, we observed from (Svenda et al., 2016) that G&D Smart-Cafe 6.0 avoids primes p such that p-1 is divisible

by 3 or 5, while NXP J2E145G avoids primes p such that p-1 is divisible by any number between 3 and 251 inclusive. If  $p \not\equiv 1 \pmod{3}$ , then

$$4p - 1 \equiv p - 1 \not\equiv 0 \pmod{3}$$

(so that 4p-1 cannot be divisible by 9, which would otherwise happen with probability  $\frac{1}{2\cdot 3}$ ). However, we did not account for the effect of this condition on other primes r, so the probability that 4p-1 is squarefree will not increase by  $\frac{1}{6}$  in this case, but only by 0.148 (for convenience again found experimentally). Yet still, forbidding the case  $p \equiv 1 \pmod{3}$  increases the resistance to the factorization (even if only very slightly). This case is special because

$$4p-1-(p-1)=3p \equiv 0 \pmod{3}$$
.

On the contrary, forbidding the case  $p \equiv 1 \pmod{r}$  for  $r \neq 3$  decreases this resistance (although even more marginally), because 1 is coprime to r and this leads to forbidding r "good" possible residue classes of 4p-1 modulo  $r^2$  (note that  $1 \not\equiv \frac{1}{4} \pmod{r^2}$ ), so that the probability that 4p-1 will be divisible by  $r^2$  will be  $\frac{1}{r(r-1)-r} = \frac{1}{r(r-2)}$  instead of  $\frac{1}{r(r-1)}$  in the case that the condition  $p \not\equiv 1 \pmod{r}$  would not be imposed.

Experimentally (and for the sufficiently large primes), we found that if p-1 has neither the factor 3 nor the factor 5, the probability that 4p-1 is square-free is approximately 0.88. If a prime has no factor between 3 and 251, the probability is approximately 0.875, which closely matches the results obtained from G&D SmartCafe 6.0 and NXP J2E145G smartcards, respectively.

#### 7 CONCLUSIONS

We proposed an improved version of Cheng's 4p-1 method and performed a thorough analysis both theoretically and empirically. The conclusion is that even though the 4p-1 factorization method is powerful in theory, it does not seem to have any impact on realworld applications due to a very limited set of numbers on which it can be applied, occurring extremely rarely if the primes are randomly generated.

However, an attacker may *intentionally* generate the primes to result in the factorable keys to form so-called *kleptographic* attack, especially in the blackbox devices like cryptographic smartcards. We therefore analyzed more than 44 millions of keypairs generated by 15 smartcards and 3 HSMs and found no indication of the backdoor presence in any of the analyzed devices. We were able to rule out the existence of this backdoor for the key lengths of 512 and 1024

bits, where the detection method based on the full factorization (Method 2) is applicable as no small *D* was found

Unfortunately, we cannot rule out the presence of the backdoor in keys with longer lengths, like 2048 bits, despite of the availability and inspection of the private keys. An attacker may use a unique *D* for every prime generated, thus evading the detection by batch-GCD based method (Method 3). The complete backdoor detection (or its exclusion) is still an open question.

As already mentioned in (Cheng, 2002b), there are several other possibilities for future work on the topic of 4p-1 factorization, including the exploration of the possibility of using Weber polynomials instead of Hilbert polynomials (whose coefficients do not grow as quickly), using curves of a higher genus or studying the discrete logarithm problem for primes of the same structure. Moreover, the inherent asymmetry of the factorization with and without the knowledge of D could prove useful in the construction of some cryptosystems.

#### **ACKNOWLEDGEMENTS**

We acknowledge the support of the Czech Science Foundation, project GA16-08565S. The access to the computing and storage resources of National Grid Infrastructure MetaCentrum (CESNET LM2015042) is greatly appreciated.

### **REFERENCES**

- Adrian, D., Bhargavan, K., et al. (2015). Imperfect forward secrecy: How Diffie-Hellman Fails in Practice. In 22nd ACM SIGSAC Conference on Computer and Communications Security, 2015, pages 5–17.
- Bach, E. and Shallit, J. (1985). Factoring with cyclotomic polynomials. In *Mathematics of Computation*, volume 52, pages 443–450. IEEE.
- Boneh, D., Durfee, G., and Howgrave-Graham, N. (1999). Factoring  $n = p^r q$  for large r. In *CRYPTO '99*, pages 326–337. Springer-Verlag.
- Bröker, R. and Stevenhagen, P. (2007). Efficient CM-constructions of elliptic curves over finite fields. In *Mathematics of Computation*, volume 76, pages 2161–2179. AMS.
- Bundesamt fur Sicherheit in der Informationstechnik (2018). Cryptographic Mechanisms: Recommendations and Key Lengths. Technical Guideline: TR-02102-1, BSI.
- Cheng, Q. (2002a). A New Class of Unsafe Primes. *IACR Cryptology ePrint Archive*, 2002:109.
- Cheng, Q. (2002b). A New Special-Purpose Factorization Algorithm. Citeseer. http:

- //citeseerx.ist.psu.edu/viewdoc/download?doi=10.1. 1.8.9071&rep=rep1&type=pdf[Accessed 6.2.2019].
- Coron, J.-S., Faugère, J.-C., Renault, G., and Zeitoun, R. (2016). Factoring  $n = p^r q^s$  for large r and s. In RSA Conference on Topics in Cryptology CT-RSA 2016 Volume 9610, pages 448–464. Springer-Verlag.
- Giry, D. (2019). Cryptography Key Length Recommendations. http://www.keylength.com.
- Heninger, N., Durumeric, Z., Wustrow, E., and Halderman, J. A. (2012). Mining your Ps and Qs: Detection of Widespread Weak Keys in Network Devices. In 21st USENIX Security Symposium (USENIX Security 12), pages 205–220. USENIX.
- Kleinjung, T., Aoki, K., et al. (2010). Factorization of a 768-bit RSA modulus. In *Annual Cryptology Conference*, pages 333–350. Springer-Verlag.
- Lenstra, H. W. (1987). Factoring Integers with Elliptic Curves. In *Annals of Mathematics*, volume 126, pages 649–673. Princeton University.
- National Institute of Standards and Technology (2007). Security Requirements for Cryptographic Modules. FIPS 140-2, NIST.
- Nemec, M., Sys, M., Svenda, P., Klinec, D., and Matyas, V. (2017). The Return of Coppersmith's Attack: Practical Factorization of Widely Used RSA Moduli. In ACM'2017 SIGSAC Conference on Computer and Communications Security, CCS '17, pages 1631– 1648. ACM.
- Pollard, J. M. (1974). Theorems on factorization and primality testing. *Mathematical Proceedings of the Cam*bridge Philosophical Society, 76(3):521–528.
- Pollard, J. M. (1975). A Monte Carlo method for factorization. In *BIT Numerical Mathematics*, volume 15, pages 331–334. Springer-Verlag.
- Pollard, J. M. (1993). Factoring with cubic integers. In *The development of the number field sieve*, pages 4–10. Springer-Verlag.
- Pomerance, C. (1985). The Quadratic Sieve Factoring Algorithm. In *Advances in Cryptology: EUROCRYPT* '84., pages 169–182. Springer-Verlag.
- Rubin, K. and Silverberg, A. (2007). Choosing the correct elliptic curve in the CM method. In *Mathematics of Computation*, volume 79, pages 545–561. AMS.
- Shirase, M. (2017). Condition on composite numbers easily factored with elliptic curve method. *IACR Cryptology ePrint Archive*, 2017:403.
- Sutherland, A. V. (2011). Computing Hilbert class polynomials with the Chinese remainder theorem. In *Mathematics of Computation*, volume 80, pages 501–538. AMS.
- Svenda, P., Nemec, M., Sekan, P., Kvasnovsky, R., Formanek, D., Komarek, D., and Matyas, V. (2016). The Million-Key Question Investigating the Origins of RSA Public Keys. In *The 25th USENIX Security Symposium (UsenixSec'2016)*, pages 893–910. USENIX.
- Williams, H. C. (1982). A p+1 Method of Factoring. In *Mathematics of Computation*, volume 39, pages 225–234. AMS.
- Young, A. L. and Yung, M. (1997). Kleptography: Using Cryptography Against Cryptography. In Advances in Cryptology - EUROCRYPT '97, International Conference on the Theory and Application of Cryptographic Techniques, Konstanz, Germany, 1997, pages 62–74.