Reinforcement Learning for Modeling Large-Scale Cognitive Reasoning

Ying Zhao¹, Emily Mooren¹ and Nate Derbinsky²

Naval Postgraduate School, Monterey, CA, U.S.A.

Northeastern University, Boston, MA, U.S.A.

Keywords: Reinforcement Learning, Combat Identification, Soar, Cognitive Functions, Decision Making, Machine

Learning.

Abstract: Accurate, relevant, and timely combat identification (CID) enables warfighters to locate and identify critical

airborne targets with high precision. The current CID processes included a wide combination of platforms, sensors, networks, and decision makers. There are diversified doctrines, rules of engagements, knowledge databases, and expert systems used in the current process to make the decision making very complex. Furthermore, the CID decision process is still very manual. Decision makers are constantly overwhelmed with the cognitive reasoning required. Soar is a cognitive architecture that can be used to model complex reasoning, cognitive functions, and decision making for warfighting processes like the ones in a kill chain. In this paper, we present a feasibility study of Soar, and in particular the reinforcement learning (RL) module, for optimal decision making using existing expert systems and smart data. The system has the potential to scale up and automate CID decision-making to reduce the cognitive load of human operators.

1 INTRODUCTION

Accurate, relevant, and timely combat identification (CID) enables warfighters to locate and identify critical airborne targets with high precision. The current CID processes include the use multiple platforms, sensors, networks and decision makers. There are diversified doctrines, rules of engagements, knowledge repositories, and expert systems used in the current process to address the complexity of decision making challenges.

Figure 1 shows many people (watch stations) that are involved in a CID decision-making process for a Combat Information Center (CIC). However, the process is still very manual. Decision makers such as Tactical Action Officers (TAOs) and Air Defense Officers (ADOs) are constantly overwhelmed with the cognitive reasoning required (Scruggs, 2009).

The core for the research presented in this paper is to investigate the efficacy of artificial intelligence (AI) systems that utilize Machine Learning (ML) for using, fusing, and improving on existing knowledge models for CID cognitive functions that lead to timely and automatic decision-making, such as to reduce cognitive burden in the operational environment. The contribution of the paper is that

demonstrate present and working implementation: it applies the rule-based Soar system jointly with the reinforcement learning algorithm that is suitable for the CID application domain. While we know Soar can handle large of rules (Laird, 2012), this a position/opinion, rather than fact, which we will require future work to prove, that the methodology and framework can be potentially scaled up to large amount of knowledge bases and ontologies related to CID.

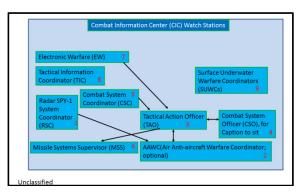


Figure 1: Complex decision making in the CID current process.

2 METHODS

2.1 Soar and Reinforcement Learning

Soar (Laird, 2012) is a cognitive architecture that scalably integrates a rule-based system with many other capabilities, including RL and long-term memory. The main decision cycle involves rules that propose new operators, as well as preferences for selecting amongst them; an architectural operator-selection process; and application rules that modify agent state. The reinforcement learning module (Soar-RL) modifies numeric preferences for selecting operators based on a reward signal, either via internal or external source(s). Soar has been used in modeling large-scale complex cognitive functions for warfighting processes like the ones in a kill chain (Jones et al., 1999).

In this paper, we will show how to use Soar and specifically the reinforcement learning (Soar-RL) module to learn an effective combination of existing CID features for decision-making, as identified by experts and systems, in an operational environment.

2.2 Combat ID

There are many challenges in the CID process, including 1) an extremely short time for fusion, decision-making, and targeting; 2) uncertain and/or missing data outside sensor (e.g., radar, radio) ranges; 3) manual decision-making; 4) heterogeneous data sources for decision making; and 5) multiple decision-makers in the loop.

Existing CID methods, sensors, and systems include basic CID categories and methodologies as follows:

- 1. Procedural. Procedural methods involve analysis of a target's "behaviors," to include such things as flight profile and point of original
- 2. Non-cooperative. These methods gather ID information on a target without that target's intentional cooperation/participation.
- 3. Cooperative Cooperative CID requires active participation on the part of the target. A common example would be an identification friend or foe (IFF) transponder.
- 4. Intelligence and ID Fusion methods. Information derived from various networks comprises the final CID method.

The existing methods involve wide ranges of participating platforms such as Destroyers, Cruisers, Carriers, F/A-18s and E-2Ds; Participating Sensors such as Radar, Forward Looking Infrared (FLIR), Identification Friend or Foe (IFF), Precision

Participation Location Identifier (PPLI), National Technical Means (NTM); and Participating Networks and Systems such as the Aegis combat system, Cooperative Engagement Capability (CEC) and Link-16. There are diversified doctrines, rules of engagements (ROE), knowledge databases and expert systems, as *smart data* used in the current process. Many existing rules, expert systems and smart data may be obselete, incomplete, or have low confidence levels. Some models may be conflicted with each other, even wrong or not adapative to a local environment. There is a critical need to research methodologies to better use, fuse and improve on all these models to advance the art of CID a higher symbolic level.

This paper evaluates Soar-RL as a tool for this purpose due to the fact it can train and fuse the system at a symbolic level. The complex CID cognitive functions are mapped to the models including decision-making, sensor fusion, analytic processes and workflow initially and then Soar-RL is applied to integrate them together.

CID decision-making requires a fusion of existing rules. For example, as shown in Figure 2, a state at time t can be a track profile of a flying object with observable data containing longitude/latitude (x/y position), altitude (z), speed, acceleration, IFF, point of origin, heading, type, class, etc. The goal is to classify the CID of the object as friendly, foe or unknown. So an existing model can be "if an unknown object is at the position x,y, there is a probability of p_{11} , p_{12} or p_{13} that the object's point of origin to be A, B or C respectively. There is another model saying "if an unknown object's point of origin is from A or B there is probability of p_{2l} , p_{22} or p_{23} that the object is a foe respectively. So when an object is observed at (x,y), then the probability of the object being a foe is the maximum of the combined $p_{11}*p_{21}$, $p_{11}*p_{22}$, $p_{11}*p_{23}$, $p_{12}*p_{21}$ $p_{12}*p_{22}, p_{12}*p_{23}, p_{13}*p_{21}, p_{13}*p_{22}, and p_{13}*p_{23}.$

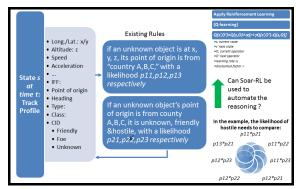


Figure 2: Example of CID requires a fusion of existing

3 SIMULATION

In order to provide a case for feasibility, Table 1 shows simple three rules, with which a Probability of Hostile (POH) is specified initially as existing CID rules. We also assume Probability of Non-Hostile (PONH)=1-POH. These rules are not real-life CID rules but used as examples in the simulation.

Table 1: Simple Rules Used in Simulation.

State	Existing CID Rules		
X,Y	1.If X<10 && Y<10 then POH=0.0001		
Z	2. If Z<6 then POH=0.2		
Mode	3. If mode=4 then POH=0.00001		

The goal for Soar-RL was to learn and adjust the preferences of these rules dynamically which are the same as POH in this case. The actions for the reinforcement learning are the two decisions (hostile or non-hostile) for a flying object based on the observable data (i.e., State s) for the object at time t. The preference of a decision (i.e., hostile or non-hostile) is the expected total POH for each decision (action) at time t, computed using a recursive formula in Soar-RL. For example, when x=9, y=9, z=4 and mode=4 at time t

- POH for Rule 1: 0.0001
- POH for Rule 2: 0.2
- POH for Rule 3: 0.00001

So the combined POH or the preference Q(t+1) for the decision hostile is 0.20011

Similarly,

- PONH for Rule 1: 0.9999
- PONH for Rule 2: 0.8
- PONH for Rule 3: 0.99999

The combined PONH is 2.79998. The normalized POH and PONH is 0.933 and 0.067 respectively. In the greedy algorithm of Soar-RL, if POH >PONH, the decision is hostile; else non-hostile. The Soar-RL decides non-hostile for the current state. Then the preference of deciding hostile or non-hostile that has been updated or learned from the formula below:

$$\begin{split} Q(s_{t+1}, a_{t+1}) &= Q(s_t, a_t) + \alpha(r + y \max_{a \in A} Q(s_{t+1}, a) - Q(s_t, a_t)) \end{split}$$

The default learning-rate α =0.3 and discount-rate γ =0.9. The learning formula requires a teacher's

feedback (correct decision is rewarded with r=1 and incorrect decision r=-1). The POH or preference is computed as follows;

- Preference $Q(s_{t+l}, a_{t+l})$ for Rule 1 with the decision a_{t+l} hostile= 0.0001 since this rule is not activated
- Preference $Q(s_{t+1}, a_{t+1})$ for Rule 1 with the decision a_{t+1} non-hostile = 0.9999+0.3(1-2.79989)/3=0.819911 where $Q(s_{t+1}, a)$ =0; $Q(s_t, a_t)$ =2.79989. Since all three rules contributed to the Q-value for the decision, the change of Q-value 0.3(1-2.79989) is divided among the three rules. Similarly:
- Preference $Q(s_{t+1}, a_{t+1})$ for Rule 2 with the decision a_{t+1} hostile= 0.2
- Preference $Q(s_{t+1}, a_{t+1})$ for Rule 2 with the decision a_{t+1} non-hostile = 0.8+0.3(1-2.79989)/3=0.620011.
- Preference $Q(s_{t+1}, a_{t+1})$ for Rule 3 with the decision a_{t+1} hostile = 0.00001
- Preference $Q(s_{t+1}, a_{t+1})$ for Rule 3 with the decision a_{t+1} non-hostile = 0.99999+0.3(1-2.79989)/3=0.820001

For the three simple rules, Table 2 shows the total 8 possible training examples and their ground truths were used to train a Soar-RL agent.

Table 2: Total 8 training examples and ground truths of hostility were used in the simulation: for the purposes of the experiment, the truthful "hostility" is annotated.. "Y" means *hostile* and "N" means *non-hostile*. (Mooren, 2017).

Track #	X-value	Y-value	Z-value	MODE	Hostility
1	5	5	5	0	Y
2	12	12	5	0	Y
3	5	5	12	0	Y
4	5	5	5	4	N
5	5	5	12	4	N
6	12	12	12	4	N
7	12	12	5	4	N
8	12	12	12	0	N

Figure 3 shows the screen shots of the examples when the Soar-RL agent made correct and incorrect decisions and how they are rewarded from the environment by the teacher who knows ground truth.

4 RESULTS

Table 3 shows the 8 data points in Table 2 were fed sequentially to the Soar-RL agent in Figure 3. Soar made decisions (i.e., the "Soar says" column) without any learning. This is a baseline run where the percentage of overall correctness (PAC) is 62.5%. The baseline PAC was used for comparison to further runs and parameter testing. Table 4 shows the same 8 data points were used in the first iteration of the Soar-RL learning. The PAC increased to 75%.



Figure 3: Examples of the Soar-RL training when Soar-RL agents made correct and incorrect decisions.

Figure 4 shows the 8 data points were ingested sequentially and iteratively (5 times, a total of 40 data points) to the Soar-RL agent. The first three iterations were considered as learning phases (LP). In a LP, the Soar-RL agent's decision accuracy was not good, Soar-RL parameter was set ϵ =0.1 so the agent can explore, i.e., 10% of the time the agent made a decision randomly instead of considering the POHs. In an operational phase, the agent's decision accuracy was dramatically improved (due to the

learning in the previous phase) and ready to operate the parameters set to be greedy with $\varepsilon=0$ (see Section 4 for the discussion of the parameters). The agent makes decisions strictly based on the predicted POHs. The PAC went from 62.5% to 87.5% for the 4 track iterations (total 32 training data points) as shown in Figure 4. The statistical significance pvalue was 0.04, where the null hypothesis was that there is no difference of a PAC after a Soar-RL run compared to the baseline run with any learning. When 100 iterations (total 800 training data points) were applied, the PAC increased to 100% (See Figure 6). Considering the number of rules in the feasibility study is very small, the possible different data points for the rules are only 8, the Soar-RL prototype proved that the system can gradually turn a learning agent into an operational one using the 8 data points iteratively.

Table 3: Baseline Run - No Learning: The results from a Soar CID run where no RL was applied.

Tra	ıck	Soar Says	Ground Truth (Hostile Y/N)	Correct (Teacher's Feedback)	Overall Correctness
	1	not hostile	Y	N	
	2	not hostile	Y	N	
	3	not hostile	Y	N	
	4	not hostile	N	Y	(2.500/
	5	not hostile	= _N	Y	62.50%
	6	not hostile	N	Y	
	7	not hostile	N	Y	
	8	not hostile	N	Y	

Table 4: The results from the 1st iteration Soar CID run of using the 8 data points. The percentage of overall correction (PAC) increased to 75%.

Track	Soar Says	Ground Truth (Hostile Y/N)	Correct (Teacher's Feedback)	Percentage of Overall Correctness (PAC)
1	hostile	Y	Y	
2	hostile	Y	Y	
3	not hostile	Y	N	
4	hostile	N	N	75%
5	not hostile	N	Y	7370
6	not hostile	N	Y	
7	not hostile	N	Y	
8	not hostile	N	Y	

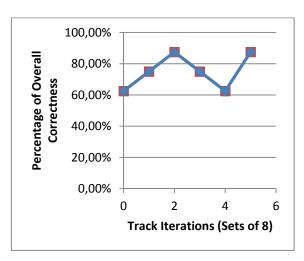


Figure 4: Simulation results of using the 8 data points in Table 2 for learning with 4 iterations of learning phases (LP) where ϵ =0.1 The last iteration (5th) was used as an operational phase (OP) where ϵ =0. By changing the RL parameters, the Soar-RL agent is gradually changed from LPs to an OP.

5 DISCUSSION (MOOREN 2017)

There are two learning-policies available in Soar/RL: Q-Learning and SARSA. The two algorithms control how the data will be treated and how the expected future reward is chosen (Laird, 2012). Both are based on the concept of Temporal Difference (TD) learning, where specific methods estimate value functions prior to user input to modify the final reward (Sutton & Barto, 1998). Q-learning is an off-policy TD method where the future reward is maximized and SARSA is a TD method where the future reward is the value of the selected operator.

Once the learning policy has been established the important parameter decides how the actions will be chosen. As an agent can only improve when integrated with an environment, the environment needs to be explored. There are multiple exploration strategies in Soar. An exploration policy allows for decision making based on numeric preferences. There are two main methods: \(\varepsilon\)-greedy and softmax.

Greedy strategies look to exploit immediate maximized rewards (Sutton & Barto, 1998). The integration of ε adds a randomness to the selection. As ε decreases there is less randomness in selection, as it increases more. E-greedy strategies seek to maximize reward return, but may sometimes select an action at random. The utility of randomness has been proven in certain scenarios and in fact certain

optimality proofs require non-zero probability of exploring some states.

Figure 5 displays performance improvement overall with a higher degree of randomness, ε =0.1 in comparison to the other two depicted selections. The ε -greedy methods perform better due to their continued exploration (Sutton & Barto, 1998).

The second exploration strategy is softmax. Softmax behaves like greedy strategies in selecting the maximum reward but ranks and weighs the remaining actions depending on associated value estimates (Sutton & Barto, 1998). A variation of softmax is the Boltzmann distribution. Which uses an additional variable called "temperature" to further effect the possibility of randomness. Soar sets a default temperature value of 25.

Deciding which exploration strategy would be most useful is important because it will determine if an environment is still being explored or if it is being exploited. In terms of the two main strategies discussed earlier there may be benefits of one over the other based on variable settings. ε-greedy is primarily an exploitation strategy, but as ε increases, there is more exploration due to the randomness. Softmax/Boltzmann is a combination determined by the temperature setting. Exploration versus exploitation has long been considered a dilemma (Tokic, 2010).

The selection of the learning rate is also important to developing a stable RL system. The default value for learning rate in Soar is 0.3, with a range of 0–1. If the learning rate is set approaching one, the system will learn quickly. If the learning rate is set approaching zero, the system will learn more slowly; when set at 0, the system will not update reward values. To stabilize a RL application it is feasible to lower the learning rate once the percentage of correct decisions has maximized.

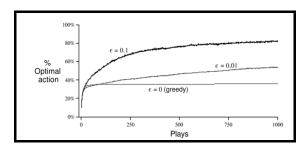


Figure 5: ε -greedy performance comparison. (Sutton & Barto, 1998).

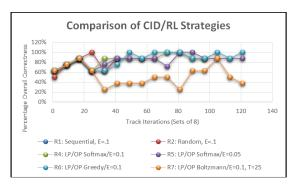


Figure 6: A comparison of ε-greedy action-value methods for the CID problem (Mooren, 2017).

Figure 6 shows statistical analysis of the PACs including both the LP and OP. The hypothesis test was there is no difference of a combined PAC after a Soar-RL run compared to the baseline run (no learning). The one-tail p-value for the combined LP and OP Run 4 is p=0.0027. Run 6 had the highest overall LP/OP due to the amount of samples (100 iterations for 800 data points); p=0.0006. The p-values in all cases of extended sampling, less Run 7 (p=0.1206) was proven to be statistically significant and less than the alpha value of 0.05. Therefore, we reject the null hypothesis and accept the alternative hypothesis. The integration of RL into a rudimentary CID problem was successful.

6 CONCLUSIONS

In conclusion, we characterized the CID problem and apply the Soar-RL method to learn, adapt, incorporate existing knowledge, models and expert systems as production rules the CID decision making application. Specifically, we showed it is feasible that it is feasible that Soar-RL incorporated in a combat system can learn from the feedback of human operators and leverage the existing knowledge bases. The trained Soar agent can be used to adapt to the future situations and reduce the cognitive burdens of human operators. While the scope of this initial research is limited, the results are favorable to a dramatic modernization of CID. In addition to establishing proof of concept, these findings can aid future research to develop a robust system that can mimic and/or aid the decisionmaking abilities of a human operator. While this research does focus on a sea-based naval application, the framework and methodology can also be expanded and scaled up to DOD-wide implementations.

ACKNOWLEDGEMENTS

Thanks to the Naval Postgraduate School's Naval Research Program for funding this research. Thanks to Mr. Tom Starai from National Maritime Intelligence Center who provided insightful discussion

REFERENCES

Jones et al., R. M. (1999). Automated Intelligent Pilots for Combat Flight Simulation. *AI Magazine 20.1*, 27-41.

Laird, J. E. (2012). *The Soar Cognitive Architecture*. Cambridge, MA: The MIT Press.

Mooren, E. (2017). Reinforcement Learning Applications to Combat Identification. Monterey: Naval Postgraduate School. Monterey: Naval Postgraduate School.

Scruggs, V. a. (2009). Combat Identification Training in the Navy. Center for Naval Analyses Report D0020254.A3.

Sutton, R. S., & Barto, A. G. (1998). Reinforcement Learning: An Introduction. Cambridge, MA: The MIT Press. Retrieved from https://libsearch.nps.edu/vufind/Record/1124447

Tokic, M. (2010). Adaptive e-greedy exploration in reinforcement learning based value. Lecture notes in computer science Vol. 6359. Advances in artificial intelligence, 203-210.