Automatic Concepts Classification based on Bloom's Taxonomy using Text Analysis and the Naïve Bayes Classifier Method

Fatema Nafa, Salem Othman and Javed Khan

Department of Computer Sciences Kent State University, Media Communications and Networking Research Laboratory, Kent, Ohio, U.S.A.

Keywords: Relationships Extraction, Higher Order Thinking Skills, Domain Knowledge, Feature.

Abstract:

This paper aims to add Bloom's Taxonomy levels as tags to the contents (e.g. concepts) of any given text-book which is written in formal English and given as a course material. Bloom's Taxonomy levels defines concepts and knowledge of learning as six levels. Preparing the material of any course based on these six could help the students to better understand the course's concepts and their interrelationships. However, the relations between concepts are highly sophisticated and require a human judgment. A set of methods have been proposed to extract the relations among concepts. We use the naïve Bayes classifier which is the best known and most successful classification technique in Machine Learning (Mahesh Kini M et al., 2015). This work presents a naïve classifier method which identifies the Bloom's Taxonomy levels in text paragraphs based on some rules in the training set. We evaluate and validate the proposed method on a text-book. By utilizing the concepts of computer science for determining its knowledge domain. As a result of the proposed method achieves an accuracy of average 70-85%, which is significantly high. Furthermore, we show that taking Bloom's Taxonomy levels into account in course design is valuable and our method can be used to achieve.

1—INTRODUCTION

Text analysis is one of the most important and complicated research topics. One of its goals is trying to extract the hidden relations between concepts in a text which might be useful for realistic use. There exist several types of relations between concepts. In this work we extract Bloom's taxonomy relations between concepts. One of the application is reordering of the content of a given text based on its concepts relatedness. Bloom's taxonomy is a model of classifying thinking according to six cognitive levels of complexity. Bloom's Taxonomy has been functional in many educational fields, such as computer science. Educational taxonomies can be deployed in education research, to classify concepts and investigate the range of learning. Bloom's taxonomy (Bloom and Krathwohl, 1956) attempts to provide a set of levels of the cognitive skills engagement with the material being learned. It is usually presented as a generic framework. However, taxonomies are not simple to use and researchers find it challenging to reach agreement on the classification of concepts (Johnson and Fuller, 2006).

Bloom's Taxonomy provides a shared language for describing what we learn and how we perform learning. Bloom's Taxonomy is generally used to describe the learning steps at which a learner is. It is important to develop a common understanding of how the revised Bloom's taxonomy (Anderson et al., 2001) is interpreted in the domain of computer science. In this paper we present a supervised learning naive classifier method to classify Bloom's Taxonomy relations among noun concepts in text-paragraphs for the book which is used as a reference for courses. Overview of the process method illustrated in Figure 1.

This paper presents the naïve Bayes classifier which is a method that uses sample probabilities to make the prediction and it is one of the most tested methods for the classification task (Mahesh Kini M et al., 2015). Actually, it is a supervised learning method we used to classify relations between concepts based on Bloom's Taxonomy levels, using some features that are extracted from text-paragraphs.

The rest of the paper is structured as follows. Section 2 provides an overview of the related work. Section 3, presents the pre-processing step to our text. Sections 4 and 5 present how features are extracted

and naïve classifier respectively. Section 6 illustrates Bloom's Taxonomy relations. Section 7 cross validation and then Section 8 presents results which demonstrate the dramatic improvement in the extracted Bloom's Taxonomy relations between the noun concepts. Section 9 presents the conclusion and the future work.

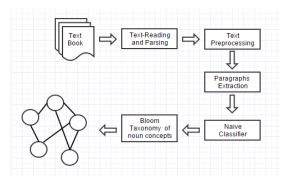


Figure 1: A text-paragraphs classification model.

2 RELATED WORK

In this section we briefly introduce the related work from two different perspective, Relation Extractions and Bloom's taxonomy.

From the relation extraction view, we investigated a number of techniques for extracting the relations between concepts link-based, WordNet based and machine learning based methods, including unsupervised, supervised learning and semi-supervised techniques. There is also a mixed approach which achieves good performance for the extraction. Some studies have been performed on a specific domain (Ben Abacha and Zweigenbaum, 2011). We present a verb based relations extraction. Algorithm (Nafa F., and Khan J, 2015) to extract relations between concepts in the text.

From the Bloom's Taxonomy perspective, theorists developed three different taxonomies to represent the three domains of learning: a cognitive taxonomy focused on intellectual learning, an affective taxonomy concerned with the learning of values and attitudes, and a psychomotor taxonomy that addressed the motor skills related to learning. One cognitive taxonomy (Bloom et al., 1956) is known widely as the Bloom's taxonomy. This taxonomy recognized six levels of cognitive skills ranging from the lowest level of knowledge to the highest level of evaluation. Bloom's taxonomy is developed to Bloom's Revised Taxonomy (Anderson et al., 2001). Bloom's Revised Taxonomy not only improved the usability of Bloom's taxonomy by using

action words, but added a cognitive and knowledge matrix which has widely used in the domain of computer science.

Bloom's taxonomy has been applied to the computer science for course design (Scott, 2003), comparing the cognitive difficulty levels of computer science courses (Oliver et al., 2004), and structuring assessments (Lister et al., 2003). They recommended grading using Bloom's Taxonomy rather than grading on a curve. (Johnson et al., 2006) asked whether the Bloom taxonomy is appropriate for computer science. More recent research was done by others.

We think that it is significantly important to develop a common understanding of how the revised Bloom's taxonomy is interpreted in the domain of computer science. In this paper we provide an interpretation of the taxonomy as it applies to a text book. We will limit the discussion to the cognitive domain. The analysis of Bloom's Taxonomy will be discussed in a future paper.

3 TEXT PRE-PROCESSING

Text pre-processing is an important step to give us more control over our data (text book). Preprocessing steps are as follows:

i) Tokenization: in this step the text book is divided into paragraphs using a TextTiling technique (Baeza-Yates, 1999) and then we divide each paragraph into a group of sentences then we divide sentences into noun concepts and verb concepts by removing punctuations encoded letters and numbers. ii) Removing stop words, the words that are not related to the domain to reduce noise from the data. iii) Verb extraction: converting a paragraph into two groups based on the verb in each sentence in the paragraphs into Bloom's Taxonomy sentences based on the Bloom's Taxonomy verb list (Anderson et al., 2001) which can be used for further tasks effectively.

4 FEATURES SELECTIONS

Feature selection is one of the most important steps for the classification task (Loga Soumiya, and et al., 2014). To classify the knowledge domain as one of Bloom's Taxonomy tags. We need to choose a good set of features which provide the differences between Bloom's Taxonomy tags. The following three features are used:

First, the suffixes (ing and ed) for noun concepts are useful for identifying Bloom Taxonomy tags in

the paragraphs for the concepts. *Second*, the verbs that relate the noun concepts connected with Bloom's Taxonomy verbs (Bloom, and Krathwohl, 1956) are the best feature to classify concepts as Bloom's Taxonomy. *Third*, the position of the noun concepts according to the paragraph they exist in is the best sign to extract the Bloom's Taxonomy tags. This is because we notice that the noun concepts in the beginning and the end of a paragraph are the most important ones.

In extracting the values for each of the three attributes we followed some rules. To extract all the features from text-paragraphs we pre-processed the text as explained in Section 3.As for the second attribute, we implemented and refined our verb extraction algorithm (Nafa F., and Khan J, 2015). We split the text into (paragraphs), and estimated the probability of a verb occurring in two given noun concepts. The verb relation is considered valid if the probability of the specific verb occurring in the two given noun concepts is equal to or greater than the alpha threshold 0.5.

For the third attribute Hearst's TextTiling algorithm (Baeza-Yates, 1999) is used to divide text data into paragraphs. It is a moving window approach that uses lexical overlap as a means of detecting the topic in the text. We use the features number as an index to refer to the used attributes.

5 NAIVE BAYES CLASSIFIER

In this section we present a Machine Learning techniques as a method to classify Bloom's Taxonomy relations within concepts in the paragraphs. There are concept domains in a paragraph and our purpose is to identify whether concepts in text-paragraphs belong to a tags (class) of Bloom's Taxonomy because each text-paragraph represents a topic or sub-topic and we need to map each topic to different Bloom Taxonomy tags in order to reorganize the text-paragraphs according to the required cognitive skills and this will guide us to reorganize the whole book according to the required cognitive skills.

As with other machine learning methods (Mahesh Kini M et al., 2015), we assume that there is a training set that can be used to learn how to identify Bloom's Taxonomy tags at the paragraph level and use the knowledge gained from the training set to learn the model. Bayesian Theory (C. Tseng, N. Patel, and H. Paranjape, 2012) is a fundamental statistical approach. It assumes that the problem is given in probabilistic form and the necessary values are

already given. Then it decides on the best class that gives the minimum error with the given text's paragraphs. In cases where there is no distinction made in terms of cost between classes for the classification of errors, Bayesian Theory chooses the class that is most likely with the highest probability.

We use the naïve Bayesian classifier to classify concepts as Bloom's relations by using the features value that map the training set. We focus on the classification task to classify the concepts into one of the Classes (Bloom Taxonomy Tag) as shown in Table 1.

Table 1: Bloom Taxonomy Tags for Concepts.

Bloom Taxonomy Tag	Concepts
Remember and	Program, search, table,
Understanding	sorting,algorithm,tree
Analyzing	Running time,
	Polynomial time,
	Worst-case
Apply and Evaluate	Linear program, Spanning
	tree
Creation	Hash table,
	Merge sort

The input is labelled paragraphs as in Bloom's Taxonomy using verbs that are included in paragraphs. Each paragraph contains a group of concepts (nouns and verbs) that are connected by a Bloom's thinking tag which is labelled in the following form:

$$P(Ai|Bj) = \frac{Count(Ai,Bj) + \infty}{Count(Bj) + X \infty} \tag{1}$$

Where

Count (A_i, B_j) is the number of occurrences of the attribute value A_i present in the text with Bloom class B_j , Count (B_j) is the number of texts classified as Bloom B_j , and α : A smoothing parameter to control the behave of our text.

6 EXTRACTED BLOOM TAXONOMY RELATIONS

A concept graph G (N, L) is a Bloom Taxonomy graph with nodes N and links L where each node represents a concept and each link represent a verb.

Figure 2 and Figure 3 explained Bloom's Taxonomy relations extracted by the naïve Bayes classifier for two topics just with most five frequencies concepts in two paragraphs from the book and those concepts are in Bloom's Taxonomy Level

1 which is the Understanding level, which means that those concepts are in the basic level .If we need to introduce those concepts to the learner it must be in the beginning of the course.

Relations extraction analysis for the paragraphs is using the proposed methodology for paragraph 1, and paragraph 2 in Table 3 and Table 4 respectively. Using this way the ordering of book paragraphs will be changed according to Bloom's Taxonomy tags. It means that connecting text-paragraphs concepts using Bloom's Taxonomy relations will help connect the sequence of learning from the text book. For example, the book introduction to Algorithm introduces some concepts in different text-paragraphs without explaining them clearly. Consequently, it wasn't needed for anything later.

Noun	verb	Noun
Graphs	are	adjacency-matrices
Edges	connect	vertices
Edges	give	vertices
Graph	is	Edges
Graph	is	adjacency-lists
vertices	are	Edges

adjacency-lists

Adjacency matrices

Table 2: Bloom Taxonomy Relations Topic 1.

Table 3: Bloom Taxonomy Relations Topic 2

represent

use

Graph

adjacency-

lists

Concept1	Verb	Concept2
Graphs	discover	vertices
adjacency-lists	discover	vertices
vertices	explores	Edges
breadth-first- search	is	discovered- vertices
Graphs	is	path
vertices	represented	adjacency-lists

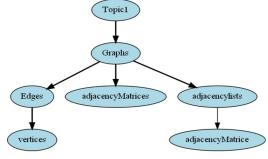


Figure 2: Graphical representation of the Topic 1 for most five frequency concepts.

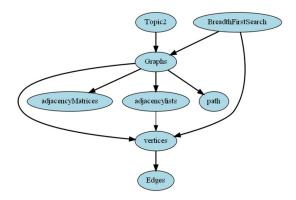


Figure 3: Graphical representation of the Topic 2 for most five frequency concepts.

7 CROSS VALIDATION

Using the same set of texts for the training and validation of an algorithm yields an overoptimistic result (S. C. Larson, 1931). Cross Validation is based on the principle that testing the algorithm on a new set of data yields a better estimate of its performance. The dataset is split into half creating the training set and the test set. The training sample is used to train the algorithm and the validation sample is used to evaluate the performance of the algorithm (S. Arlot, 2010). We used a holdout method for cross validation. The holdout method of the dataset is split into halves creating the training set and the test set.

In our preliminary experiments we used the training set of the text-book (Introduction to Algorithm) during the training phases. We divided the text-book into paragraphs 18444 and we used some of the paragraphs as a training set to label the test set as Bloom's Taxonomy tags .A feature extractor is used to convert each paragraph to a feature set. Here we used three features which are discussed in Section 4. These feature sets, capture the basic information that should be used to classify each paragraph. The feature sets and labels are fed into the naïve classifier to generate a model. These feature sets are then fed into the model, which generates the predicted Bloom Taxonomy tags. The training set contains 6, 400 paragraphs, which were tagged with the following values: Tag1 :(Remembering and Understanding), Tag2:(Analyzing) Tag3: (Appling and Evaluating) and Tag4: (Creation).

8 EVALUATION AND RESULTS

One of the most important support to obtain and improve the result is the dissuasion in (Mahesh Kini

M et al., 2015) and (Loga Soumiya et al., 2014).

To test and evaluate the model, 90% of the Book is used and 10% was removed as noise while we preprocessing the text book. Pre-processing and feature selection are extracted and then served as input data for machine learning algorithm. The system can be measured using recall, and precision. The mathematical form is:

Precision = (Number of extracted Bloom relations that are correct)/ (Total number of all extracted relations)

Some good sample relations extracted are shown in Table 3, and Table 4. We extended the Extraction algorithm to improve the precision of predicting verbs given nouns. With this extension, the precision improved from 75% to 85% and we noticed that the system can improved each time by improving the input.

9 CONCLUSIONS

Adding Bloom's Taxonomy tags for concepts provide various interesting aspects. The goal is to present any given book materials according to Bloom's Taxonomy of the cognitive domain. Our results show that by using the best features, a Naive Bayes classifier can be used to do the classification the task perfectly.

The ideas used in this paper are to present a text book in a modified way using Bloom's Taxonomy tags. We can gather all tags that represent the lower tags of Bloom's Taxonomy as a definitions and basic concepts then the intermediate concepts are the theoretical part of the book, and the high tags are the designing techniques that we can apply to algorithms. It means that sequencing of the concepts by their tags in this orders consistent with the Bloom's Taxonomy strategy. Results were interesting, because the ordering of the book changed. Several topics which were described as advanced levels in the book now became intermediate level. As a result, it is possible to conclude that by using Bloom's Taxonomy we can decide which parts of the prescribed book to use and at which level of Bloom to match the skills. This generates a way that can be used to identify a range of different learning trajectories. We obtain strong results on strength relations. Experimental results show an accuracy of 85.5%, which is significantly high.

REFERENCES

Anderson, L. W., Krathwohl, 2001. A taxonomy for learning, teaching, and assessing: A revision of

- Bloom's taxonomy of educational objectives, abridged edition. White Plains, NY: Longman.
- Baeza-Yates, R. and Ribeiro-Neto, B. 1999. *Modern Information Retrieval*. Addison Wesley.
- Ben Abacha, A., Zweigenbaum, P., 2011. A hybrid approach for the extraction of semantic relations from MEDLINE abstracts. In: 12th International Conference on Intelligent Text Processing and Computational Linguistics CICLING2011, Tokyo, Japan, pp. 139– 150
- Bloom, B. S., & Krathwohl, D. R. 1956. Taxonomy of educational objectives: The classification of educational goals. *Handbook I: Cognitive domain.*
- Hearst, M.A, 1993. TextTiling: A quantitative approach to discourse segmentation. *Technical report, University of California*, Berkeley, Sequoia.
- Johnson, C.G. and Fuller, U., 2006, February. Is Bloom's taxonomy appropriate for computer science?. In Proceedings of the 6th Baltic Sea conference on Computing education research: Koli Calling 2006 (pp. 120-123). ACM.
- Lister, R., & Leaney, J. 2003. Introductory programming, criterion-referencing, and bloom. In *ACM SIGCSE Bulletin (Vol. 35, No. 1, pp. 143-147). ACM.*
- Loga Soumiya, Miraclin Joyce Pamila 2014 Performance Evaluation and Experiment with Data-Driven Techniques to Sentiment Classification of Movie Review using Naïve Bayes classification *International Journal of Advances in Computer Science and Communication Engineering*.
- Machanick, P. 2000. Experience of applying Bloom's Taxonomy in three courses. In Proc. Southern African Computer Lecturers' Association Conference (pp. 135-144).
- Mahesh Kini M, Saroja Devi H, Prashant G Desai, Niranjan Chiplunkar 2015 Text Mining Approach to Classify Technical Research Documents using Naïve Bayes International Journal of Advanced Research in Computer and Communication Engineering.
- Manaris, B. and McCauley, R. 2004. Incorporating HCI into the undergraduate curriculum: Bloom's taxonomy meets the CC'01 curricular guidelines. *Frontiers in Education. FIE 34th Annual Meeting, 2004, T2H/10-T2H/15.*
- Marie-Catherine de Marneffe, Bill MacCartney and Christopher D. Manning. 2006. Generating Typed Dependency Parses from Phrase Structure Parses. In *LREC* 2006.
- McCallum, Andrew, and Kamal Nigam. 1998 A comparison of event models for naive bayes text classification. AAAI-98 workshop on learning for text categorization.
- Nafa F. and Khan J. 2015. Conceptualize the Domain Knowledge Space in the Light of Cognitive Skills. In *Proceedings of the 7th International Conference on Computer Supported Education.*
- Oliver, D, Dobele, T., Greber, M. and Roberts, T., 2004, January. This course has a Bloom Rating of 3.9. In Proceedings of the Sixth Australasian Conference on

- Computing Education-Volume 30 pp. 227-231 Australian Computer Society, Inc.
- Pang, Bo, and Lillian Lee. 2004. A sentimental education: Sentiment analysis using subjectivity summarization based on minimum cuts. Proceedings of the 42nd annual meeting on Association for Computational Linguistics. Association for Computational Linguistics,
- S. Arlot and A. Celisse, 2010 A survey of cross-validation procedures for model selection, in *Statistics Surveys*.
- Scott, T., 2003. Bloom's taxonomy applied to testing in computer science classes. *Journal of Computing Sciences in Colleges*, 19(1), pp.267-274.

