# **GR-TNCES:** New Extensions of R-TNCES for Modelling and Verification of Flexible Systems under Energy and Memory Constraints

Oussama Khlifi<sup>1,2</sup>, Olfa Mosbahi<sup>1</sup>, Mohamed Khalgui<sup>1</sup> and Georg Frey<sup>3</sup>

<sup>1</sup>LISI Laboratory, INSAT, University of Carthage, Tunis, Tunisia <sup>2</sup>Polytechnic School of Tunisia, University of Carthage, Tunis, Tunisia

<sup>3</sup>Chair of Automation, Saarland University, Saarbrücken, Germany

Keywords: Distributed Discrete Event Control System, Adaptive System, Reconfiguration, Modeling, Formal Verification, Model Checking, Energy Control, Memory Control.

Abstract: This study deals with the formal modeling and verification of Adaptive Probabilistic Discrete Event Control Systems (APDECS). A new formalism called Generalized Reconfigurable Timed Net Condition Event Systems (GR-TNCES) is proposed for the optimal functional and temporal specification of APDECS. It is composed of behavior and control modules. This formalism is used for the modeling and control of unpredictable as well as predictable reconfiguration processes under memory and energy constraints. A formal case study is proposed to illustrate the necessity of this formalism and a formal verification based on the probabilistic model checker Prism.

### **1 INTRODUCTION**

Adaptive Probabilistic Discrete Event Control Systems (APDECS) such as chirurgical robots are able to change their behaviors with an unpredictable way during run-time processes. Reconfiguration is the qualitative change in the structure, functionality, and algorithms of the control systems (Radu et al., 2011). This is due to qualitative changes of goals of control, the controlled system or of the environment the system behaves within. Partial failures, breakdowns, or even human intervention may cause such changes (Yang et al., 2013). Thus, the development of Probabilistic Reconfigurable Discrete Event Control Systems (PRDECS) is not an easy activity to perform since they should be adapted to their environment under functional, memory, energy and real-time constraints. Many systems and protocols run under devices with limited memory and energy resources, so the system could violate them during an adaptation process. For this reason, we should have real-time reconfigurable supervised control architecture in order to evaluate and improve its performance. In this work, we focus on the optimal modeling and verification of PRDECS running under memory and energy constraints.

In general, all requirements for DECS can be reduced to two general properties: value correctness and temporal correctness (Kopetz, 2003). These can be further split up into two corresponding questions: Will the system respond to an input change with the correct output change (value correctness)? and Will it do so within the correct time bounds (temporal correctness)?

Many researchers have tried to deal with the formal modeling of control systems with potential reconfigurations. Wu and Zhou (2011) presented intelligent token Petri nets. In their model, tokens represent job instances to carry real-time knowledge about system states and changes. It is like smart cards in practice such that the dynamical changes of a system can be easily modeled. Dumitrache et al., (2000) developed a real-time reconfigurable supervised control architecture for large-scale manufacturing systems in order to evaluate performance of the control architecture. Ohashi and Shin (2011) established a model based control design for reconfigurable manufacturing systems (RMS) using state transition diagrams and a general graph representation. Kalita and Khargonekar (2002) defined a hierarchical structure. It allows reusability and rapid reconfigurability of the controller while the machining system is reconfigured.

Khlifi O., Mosbahi O., Khalgui M. and Frey G.

GR-TNCES: New Extensions of R-TNCES for Modelling and Verification of Flexible Systems under Energy and Memory Constraints. DOI: 10.5220/0005523503730380

In Proceedings of the 10th International Conference on Software Engineering and Applications (ICSOFT-EA-2015), pages 373-380 ISBN: 978-989-758-114-4

All the aforementioned studies have tried to describe the reconfigurability and reflect the characteristics of APDECS. Nevertheless, some of them do not consider the temporal constraints. Most of them do not treat unpredictable, probabilistic and infinite characteristics of APDECS. Since these formalisms are not able to cope with these systems, this study tries to model APDECS using a direct method by defining a new formalism that is an extension of R-TNCES. We assign new controllers for the memory and energy resources at run-time process to cover the problem of resources violation. We should not have a deadlock problems caused by lack of resources at reconfiguration process. We suppose that each firing transition consumes one token from the energy and memory reserves. A new formalism called Generalized Reconfigurable Timed Net Condition/Event Systems (GR-TNCES) is proposed for the optimal functional and temporal specification of systems. It is defined by a behavior module and a control module. This formalism is used to model and verify a formal case study to show its suitability.

The paper is organized as follows: the next section describes the preliminaries on top of which our new formalism is built. Section 3 introduces our new formalism and its formalization. A case study is provided in section 4. Finally, section 5 concludes the paper.

### 2 BACKGROUND

In this section, we present reconfigurable probabilistic discrete event systems and their formal verification. We thereafter expose the formalisms TNCES (Hanisch et al., 1997) and R-TNCES (Zhang et al., 2013), which extend Petri nets for the modeling of adaptive control systems, and the related existing tools.

#### 2.1 Verification of Reconfigurable Probabilistic Systems

Adaptive probabilistic systems are modular, extensible and reconfigurable (Sharifloo and Spoletini, 2013). These systems have an unpredictable behavior that could change during a run-time process (Forejt et al., 2012). Hence, we need an expressive formalism for their optimal modeling and verification. CTL is used to specify functional properties of a reconfigurable system (Zhang et al., 2013). It offers facilities for the specification of properties to be checked. The process of checking whether a temporal formula holds for a system is called model checking (Martin and Christian, 2009). Probabilistic model checking is an automated method to verify quantitative properties based on Probabilistic Computation Tree Logic (PCTL) (Forejt et al., 2012). Due to qualitative changes of goals of system control or of the environment the system behaves within, we are focusing on a new method for the optimal modeling of probabilistic reconfigurable systems under memory and energy constraints.

#### 2.2 Modeling Formalisms and Tools

In this section, we introduce two formalisms extending Petri nets which are useful to model distributed reconfigurable control systems.

#### 2.2.1 Timed Net Condition/Event System

A Timed Net Condition/Event Systems (TNCES) have modular structures which can be basic or composite (Salem et al., 2014). It allows the representation of hierarchical models and provides a way to express exchange of event and the state of information. It is a suitable formalism for systematic structured modeling of automated objects, machines and processes (Hanisch et al., 1997). A TNCES, as shown in Figure 1 is formalized as a tuple as follows:

#### NCES = $(P, T, F, W, CN, EN, C^{in}, E^{in}, C^{out}, E^{out}, V, m_0)$

Where:

- P (*respectively*, T) is a non-empty finite set of places (*respectively*, transitions),
- F is a set of flow arcs  $F \subseteq (P \times T) \cup (T \times P)$ ,
- W :(P × T) ∪ (T × P) →{0, 1} maps a weight to a flow arc, W(x, y) > 0 if (x, y) ∈ F, and W(x, y)=0 otherwise, where x, y ∈ P ∪ T,
- CN (*respectively*, EN) is a set of condition (*respectively*, event) signals with CN ⊆ (P × T) (respectively, EN ⊆ (T × T)),
- C<sup>in</sup> (*respectively*, E<sup>in</sup>) is a set of condition (*respectively*, event) inputs,
- C<sup>out</sup> (*respectively*, E<sup>out</sup>) is a set of condition (*respectively*, event) outputs
- V : T  $\rightarrow$  {V, A} maps an event-processing mode (AND or OR) to each transition,
- mo:  $P \rightarrow \{0, 1\}$  is the initial marking.

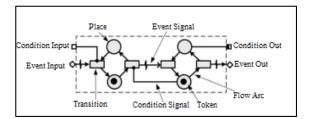


Figure 1: Example of a TNCES.

#### 2.2.2 Reconfigurable Timed Net Condition/Event Systems

An R-TNCES, as defined in (Zhang et al., 2013) is an extension of the formalism TNCES with a specific function of self-reconfiguration. It is a structure RTN = (B, R), where R is the control module consisting of a set of reconfiguration functions  $R = \{r_{1},...,r_{m}\}$ . The reconfiguration function is a structure r= (Cond, S, X). Cond  $\rightarrow$  (true, false) is the precondition of r. S is the structure modification instruction. X is the state processing function that links the states before and after the reconfiguration process. *B* is the behavior module which is a union of multi TNCES, represented as follows:

$$B = (P, T, F, W, CN, EN, DC, V, Z_0)$$
 (3)

where: (i) P (respectively, T) is a superset of places (respectively, transitions), (ii)  $F \subseteq (P \times T) \cup (T \times P)$ is a superset of flow arcs, (iii)  $W: (P \times T) \cup (T \times P)$  $\rightarrow \{0, 1\}$  maps a weight to a flow arc, W(x, y) > 0 if  $(x, y) \in F$ , and W(x, y) = 0 otherwise, where  $x, y \in P$  $\cup$  T, (iv)  $CN \subseteq (P \times T)$  (respectively,  $EN \subseteq (T \times T)$ ) is a superset of condition signals (respectively, event signals), (v) DC:  $F \cap (P \times T) \rightarrow \{[l1, h1], \dots, [l]_{|F|n|}(P \times T)\}$ T),  $h_{|F|n|}(P \times T)$  is a superset of time constraints on output arcs, where  $\forall i \in [1, |F \cap (P \times T)|], l_i, h_i \in$ N, and  $l_i$ ,  $\langle h_i$ , (vi)  $V: T \rightarrow \{ \forall , \land \}$  maps an eventprocessing mode (AND or OR) for every transition, (vii)  $Z_0 = (M_0, D_0)$ , where  $M_0 : P \rightarrow \{0, 1\}$  is the initial marking and  $D_0: P \rightarrow \{0\}$  is the initial clock position. R-TNCES is a novel formalism for adaptive systems. But this formalism cannot deal with probabilistic running under memory and energy constraints.

# **3 CONTRIBUTION: GR-TNCES**

System modeling and control is not a trivial activity because a failure can be critical for the safety of human beings, e.g., air and railway traffic control (Suender et al., 2011). This process consumes an amount of memory and energy resources that is estimated depending on the chosen scenario. To cover these goals, a new formalism, called (GR-TNCES), which is an extension of Petri Nets, is proposed. It is defined by behavior and control modules. It is necessary to guarantee the state feasibility before and after probabilistic reconfigurations under memory and energy constraints. We aim to guarantee the optimal functional and to be sure that never we will face a scenario in which the system has to establish a reconfiguration process with insufficient memory or energy resources.

### 3.1 Motivation

Reconfiguration can be unpredictable, i.e., we do not have any idea about the behavior of the system in the future (Carlo, 2011). Memory and Energy resources are mandatory to run all processes. So, before running the system and applying a reconfiguration, we have to check that there are enough memory and energy resources. We propose a real-time probabilistic reconfigurable supervised control architecture. We add a new parameter on the arcs of the model to design the probability of this TNCES branch. We design also controllers for the supervision of the memory and energy resources during running processes.

#### 3.2 Formalization

We present in this section the formalism (GR-TNCES) for the optimal modeling of unpredictable systems under memory and energy constraints.

#### 3.2.1 Generalized R-TNCES

We define the formalism GR-TNCES that is a network of R-TNCES. It is a structure  $G = \{\sum R-TNCES\}$ . R-TNCES = (B, R), where R is the control module consisting of a set of reconfiguration functions {r1, r2, r3, r4,.}. B is the behavior module that is a union of multi TNCES, represented as follows:

$$B = (P, T, F, W, CN, EN, DC, V, Z_0)$$

Where:

- **P** (*respectively*, T) is a non-empty finite set of places (*respectively*, transitions),
- **F** is a set of flow arcs  $F \subseteq (P \times T) \cup (T \times P)$ ,
- W :  $(P \times T) \cup (T \times P) \rightarrow \{0, 1\}$  maps a weight to a flow arc, W(x, y) > 0 if (x, y)  $\in$  F, and W(x, y)=0 otherwise, where x, y  $\in$  P  $\cup$  T,

- CN (respectively, EN) is a set of condition (respectively, event) signals with  $CN \subseteq (P \times T)$ (respectively,  $EN \subseteq (T \times T)$ ),
- **DC**: F (P ×T) → {[l, h]} is a superset of time constraints on output arcs,
- V:  $T \rightarrow \{V, \Lambda\}$  maps an event-processing mode (AND or OR) to each transition,
- $\mathbb{Z}_0 = (T_0, D_0)$  where  $T_0 : P \to \{0, 1\}$  is the initial marking and  $D_0 : P \to \{0\}$  is the initial clock position.

Let  $TN = P \times T \times F \times W \times CN \times EN \times DC \times V$ be the set of all feasible net structures that can be performed by a system. Given a TNCES:

 $\beta = (P', T', F', W', CN', V', DC', Z'_0), TN(\beta) = (P', T', F', W', CN', EN', DC', Z'_0), TN(\beta) = (P', T', F' , W', CN', EN', DC', V') denotes its net structure, where TN(<math>\beta$ )  $\in \Sigma$  TN. We have P'  $\subseteq$  P, T'  $\subseteq$  T, F'  $\subseteq$  F, W'  $\subseteq$  W, CN'  $\subseteq$  CN, EN'  $\subseteq$  EN, DC'  $\subseteq$  DC, and  $\forall t \in$  T, V' (t) =V (t). Each reconfiguration is controlled by the controller. It is a structure:

R = {Condition Cond, Probability P<sub>0</sub>', Energy E', Memory M', Structure S, State X}

Let •r (respectively, r•) denotes the original (respectively, target) TNCES before (respectively, after) the reconfiguration function r is applied, where TN(•r), TN(r•)  $\in \sum$  TN. A reconfiguration function r is a structure r = (Cond,  $P_{0}$ , E, M, S, X). A reconfiguration r is enabled at a state if the following conditions are fulfilled.

*Cond*  $\rightarrow$  {true, false}: the precondition of r,

 $P_{\theta}$ :  $P_{\theta}$ :  $F \rightarrow [0..1]$  TNCES probability which could be a functional (internal to the TNCES) or a reconfiguration probability,

 $E_{\theta}$ : P $\rightarrow$  [0..max] : controls the energy requirements by the TNCES to token number of energy in the controller, else the second reconfiguration probability is chosen,

 $M_{\theta}$ ': P  $\rightarrow$  [0..max]: controls the memory requirements by the TNCES to token number of memory, else the second adaptation probability is chosen,

S : TN(•r)  $\rightarrow$  TN(r•) : is the structure modification instruction for reconfiguration scenario,

X: last state (•r)  $\rightarrow$  initial state (r•) : is the state processing function, where last state (•r) (respectively, initial state (r•)) denotes the last (respectively, initial) state of •r (respectively, r•) before (respectively, after) the application of r.

A state machine specified by an TNCES, which is called *Structure\_changer*, is defined to describe the control module. In this state machine, each place corresponds to a specific TNCES of the GR-TNCES model. Thus, each transition corresponds to a reconfiguration function. The fact that a place sp gets a token implies that the TNCES, to which sp corresponds, is selected. If a transition st ( $\forall$ st  $\in$  sp·) fires, then it removes the token away from sp and brings it into a place sp' with sp'  $\in$  st•. Firing st implies that a reconfiguration function is applied. The *Structure changer* is formalized as follows:

#### Structure\_changer = $(P, T, F, V, M_0, P_0)$

Where  $\forall t \in T$ ,  $|\bullet t| = |t \bullet| = 1$ ,  $\sum M_0(P) = 1$ , which means state and only one TNCES is performed at any time. The controller manages the GR-TNCES model using the Structure changer model. Each place of this structure contains the whole information about the corresponding TNCES e.g. its energy and memory requirements (number of states in this TNCES). Each state consumes one token from the energy and memory reserve. So before enabling the reconfiguration, tokens are removed from the reserve. Only memory tokens are added to the model's memory at the end of the adaptation process. Energy reserve will be removed from the battery. Then, the battery will be charged periodically.

# 3.2.2 Dynamics of GR-TNCES

The dynamic describes the behavior of this control operation. Before moving the token from one place to the next state, The structure modification instruction *S* guides the GR-TNCES from TN(•r) to TN( $\cdot$ ), including the condition/event signals among them. The state processing function *X* maps the last state of •r before the application of r to a feasible initial state of r•, from which the reconfigured system goes on running. The dynamics of an GR-TNCES is represented in this section by referring to self-modification nets and net rewriting systems. The states of an GR-TNCES are defined as follows.

A state of G is a pair  $(TN(\beta), State(\beta))$ , where  $TN(\beta)$  denotes the net structure of G and  $State(\beta)$  denotes a state of G. The evolution of an GR-TNCES depends on what events, energy and memory constraints (reconfiguration functions or transitions) take place. Using this GR-TNCES, a reconfiguration function r = (Cond, P', E', M, S, X) is enabled at state  $(TN(\beta), State(\beta))$  if the new original following conditions are met.

- 1)  $TN(\beta) = TN(\bullet r)$ , i.e.,  $TN(\beta)$  is equal to the net structure of  $\bullet r$  and if the firing time constraints are fulfilled,
- 2) Cond = true: its precondition is fulfilled,
- E<sub>0</sub> > Cost TNCES (E<sub>0</sub>'): E<sub>0</sub>' (token number) is removed from the energy reserve,
- 4)  $M_0 > \text{Cost TNCES } (M_0'), M_0'$  (token cost) is removed from the memory controller. When the reconfiguration is over, these memory

tokens are added to the memory initial reserve.

After firing a reconfiguration function  $\mathbf{r}$  at the state (TN( $\beta$ ), State( $\beta$ )), the system evolves into a new state (TN( $\beta$ '), State( $\beta$ ')), M<sub>0</sub>' : the memory reserve is returned to the memory controller but the consumed energy E<sub>0</sub>' is removed from the reserve E<sub>0</sub>. This reserve will be charged after a time period. For a transition t in an GR-TNCES, the first condition of its firing is that it must be in the current active TNCES. It should be enabled. On this basis, the firing rule of a transition in an GR-TNCES is the same as that in a TNCES. Note that, in an GR-TNCES, a reconfiguration function always has a higher priority than a transition.

# 4 CASE STUDY

In this paper, the authors aim just to expose this new formalism using a simple case study. Let's assume a formal reconfigurable probabilistic system to be composed of two Modules: Module1 labeled as GRTN1 and Module2 named as GRTN2 communicating by an event signal ev0. P1 is the initial state. The first module contains Three TNCES with different probabilities. The first TNCES TN1 is labeled with the probability 0.3. It is composed of 4 states (p2, p3, p4, p5) and 4 transitions (t2, t3, t4, t5). The second TNCES TN2 has 0.1 as a reachable probability, contains 3 states (p6, p7, p8). The last one is composed of (p10, p11, p12, p13).

The second module GRTN2 is activated once the third TNCES TN3 is selected by module1. It sends an event ev0 for the activation of module2. We

suppose that during this reconfiguration process at the transition t1, our system has to run 5 successive cycles of the chosen TNCES. Initially, this controller contains 12 tokens in its energy reserve and 10 tokens in its memory reserve as shown in Figure 2. Before applying the reconfiguration scenario, the controller uses the *Struture\_changer* for the selection of the adaptation process. Figure 3 shows the *Structure\_changer* of the use case model. It contains two state machines that correspond to these two modules GRTN1 and GRTN2.

Rec1, Rec2 and Rec3 are the different reconfiguration processes and TN1, TN2 and TN3 are respectively the 3 TNCES of the probabilistic model. For the second module GRTN2, we have 2 places N1 and N3 to represent the TNCES. Using this *Structure\_changer* the memory and energy controllers could easily supervise the general model. This control is done through the estimation of the amount of resources located in the places of this TNCES. During the reconfiguration process, the system removes the tokens of the chosen TNCES from the system reserve (energy and memory). After this reconfiguration the memory tokens are added to the system's memory once it is free and not used by the system.

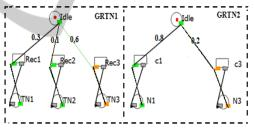


Figure 2: Use Case Controller Model.

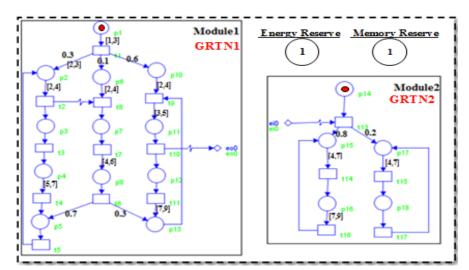


Figure 3: Running Example Model.

This case study is a useful example to present the necessity of this new formalism for modeling finite, probabilistic and reconfigurable systems. We start by the deactivation of the memory and energy controllers to test its results on the system behavior. Then, we activate the control process. Therefore, we explain and discuss its role and how it affects the system's model. A based verification model checking technique using Prism is applied to validate this new modeling formalism.

#### 4.1 Verification of GR-TNCES

We use Prism as a model checker to check the safety of each reconfiguration scenario that can be applied to the system. The Computation Tree Logic (CTL) (Zhang et al., 2013) and the probabilistic computation tree logic (PCTL) (Forejt et al., 2012) are used to specify the deadlock and the probability of properties which will be verified on the system. Typical properties which can be verified are boundedness of places, liveness of transitions, and reachability of states (Dubinin et al., 2006). We could detect if there is a deadlock and be sure that the model meets user requirements. To evaluate the interest of the controllers, we should disable it to check its effects on the system. The following CTL formula is applied for the deadlock detection:

This formula is proven to be true by Prism as shown in the screenshot in Figure 4. So, there is a deadlock (ticked with the green color) at the state p16. It is because the controller was inactive. It is due to the violation of memory resources at run-time process as shown at step 10. There are no memory resources. The system does not manage its resources in the optimal way. We notice that there is no addition of the memory tokens to the memory resources at the end of each TNCES cycle. So it is quickly exhausted by a false using way.

When the simulation progresses to establish the adaptation process that is composed of 5 successive cycles, we have a blocking situation caused by the lack of these resources. At the fifth cycle, at state p16 the system becomes in deadlock and cannot progress during this critical reconfiguration scenario. This is our dangerous problem, we consider it as a critical situation at run-time adaptation process e.g., the system has to fulfill a list of tasks, but it could not establish the whole operation due to the violation of its memory, or energy resources.

The former case shows that the system is blocked when we disable the energy and memory controllers. Now, we reactivate these controllers. Using this new configuration, we try to check the system at a new unpredictable adaptation scenario using Prism model checker. By the activation of the control, we hope to run all the reconfiguration processes.

We aim that the system finishes this adaptation situation successfully without any blocking situations. After a successful simulation, we reach the end of the adaptation scenario. We verify that the model meets users' requirements. So any adaptation process does not lead to a deadlock state as proven by the Red Cross.

true (property satisfied		R	Generate time automatically			
	Okay					
Step		Globals		module1		module
Action		Mem	Eng	st	cond	st
	0	10	22	1	true	14
module1	1	9	21	10	true	14
module1	2	8	20	11	true	14
1110-9-919-1			19		true	15
module2	3	/	1.0			
	3 4	6	18	11	true	16
module2		7 6 5		11	true true	16
module2 module2	4	-	18			
module2 module2 module2	4 5	5	18 17	11	true	15
module2 module2 module2 module2	4 5 6	5 4	18 17 16	11	tue tue	15
module2 module2 module2 module2 module2	4 5 6 7	5 4	18 17 16 15	11 51 51	true true true	15 16 15

Figure 4: Prism Deadlock State Detection.

GR-TNCES: New Extensions of R-TNCES for Modelling and Verification of Flexible Systems under Energy and Memory Constraints

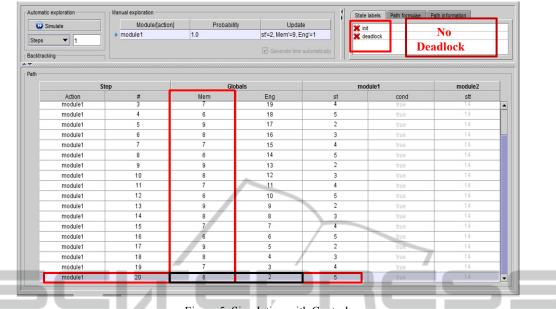


Figure 5: Simulation with Control.

We see also that the reconfiguration process is 4.2 Discussion: Comparison to Other finished and the amount of memory resources increases at the end of each TNCES as mentioned in the logic of this controller. The following CTL formula is checked and proven to be false.

We use now the probabilistic logic PCTL for probabilistic quantification of described properties (Forejt et al., 2012). We have proven that there is no chance for the system to reach the end of the TNCES without memory or energy resources. Prism certifies that the probability to reach this state is zero. The following PCTL formula is an example of the checked properties:

This formula is evaluated and proven by Prism with zero probability that the system reaches state 13which is the last state of the reconfiguration process with no resources in reserves.

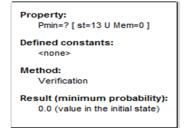


Figure 6: Prism Screenshot for Memory Verification.

# Works

As shown in this Figure 5 and Figure 6, all user requirements are satisfied: we have done all the reconfiguration processes without any deadlock (the five successive cycles). The controllers run well, they manage the memory and energy resources as predicted before. Thanks to this new formalism GR-TNCES, we could model and control all unpredictable reconfigurable systems running under memory and energy constraints. R-TNCES or its previous extension could not deal with this kind of systems. **R-TNCES** just deals with finite reconfigurable systems; it could not model probabilistic systems under resource constraints. It cannot control system's resources during a running process or an adaptation scenario. High level Petri Nets could also not deal with this kind of systems. They could not express the probabilistic aspects and the unpredictable behaviors during the running processes.

#### 5 CONCLUSIONS

This paper has proposed GR-TNCES, a new formalism for modeling and verification of adaptive probabilistic discrete event control systems running under memory, energy and real-time constraints. Compared to the previous studies on formal methods, the functional and temporal specifications

are optimized; new modeling formalism to cover this systems with resources control is developed. Therefore an GR-TNCES is a new extension of the formalism R-TNCES. It focuses on probabilistic, adaptive, distributed event control systems running under some constraints. Formalization and the dynamics of GR-TNCES are proposed. A formal case study is taken as a whole running example. Prism as a probabilistic model checker was used to show that GR-TNCES is a convenient formalism for modeling and analyzing APDECS thanks to the formal case study. A visual environment named ZiZo is now under building to concretize these contributions for the modeling and control of infinite adaptive probabilistic systems running under various constraints. In our future works, we will apply this formalism to model the protocol IPV4 Zeroconf that is an adaptive probabilistic system.

#### REFERENCES

- Zhang, J., Khalgui, M., Li, Z., Mosbahi, O., and Al-Ahmari, A.M. (2013). "R-TNCES: A Novel Formalism for Reconfigurable Discrete Event Control Systems." Systems, Man, and Cybernetics: Systems, IEEE Transactions on 43.4 (2013): 757-772.
- Radu, C., Senior, IEEE, M., Lars, G., Marta, K., Raffaela, M., "Dynamic QoS Management and Optimization in Service-Based Systems", In Software Engineering, IEEE Transactions, May. 2011.
- Salem, M. O. B., Mosbahi, O., and Khalgui, M.,"Pcpbased solution for resource sharing in reconfigurable timed net condition/event systems". ADECS 2014,
- Hanisch, H.-M., Thieme, J., Luder, A., and Wienhold, O. (1997). "Modeling of plc behavior by means of timed net condition/event systems", In Emerging Technologies and Factory Automation Proceedings, 1997. ETFA '97., 1997 6th International Conference.
- Wu. N. Q. and Zhou, M. C. "Intelligent token Petri nets for modelling and control of reconfigurable automated manufacturing systems with dynamical changes," Trans. Inst. Meas. Control, vol. 33, no. 1, pp. 9–29, Feb. 2011.
- Dumitrache, I., Caramihai, S. I. and Stanescu, A. M. "Intelligent agent based control systems in manufacturing," in Proc. IEEE Int. Symp. Intell. Control, 2000, vol. 1, pp. 369–374.
- Ohashi, K. and Shin, K. G "Model-based control for reconfigurable manufacturing systems," in Proc. IEEE Int. Conf. Robot. Autom., 2011, pp. 553–558.
- Kalita, D. and Khargonekar, P. P. "Formal verification for analysis and design of logic controllers for reconfigurable machining systems," IEEE Trans. Robot. Autom., vol. 18, no. 4, pp. 463–474, Aug. 2002.

- H. Kopetz, "Time-triggered real-time computing". Annual Reviews in Control 27 (2003) 3–13, 2003.
- Forejt, V., Kwiatkowska, M., Parker, D. Qu, H., and Ujma. M., "Incremental Runtime Verification of Probabilistic Systems", Proc. 3rd International Conference on Runtime Verification (RV'12), 2012.
- Yang, L., Huai-Kou, M., Senior, M., Yan, M., Pan, L., "Nondeterministic Probabilistic Petri Net — A New Method to Study Qualitative and Quantitative Behaviors of System ",Journal of Computer Science and Technology, Jan. 2013.
- Suender, C., Vyatkin, V., and Zoitl, "A. Formal validation of downtime less system evolution in embedded automation controllers". ACM Transactions on Embedded Control Systems, 2011.
- Dubinin, V., Hanisch, H., and Karras, S. "Building of reachability graph extractions using a graph rewriting system". In proceedings of the 7th International Conference of Science and Technology, NITis 2006.
- Sharifloo, A.M, and Spoletini, P, "LOVER: Light-weight fOrmal Verification of adaptivE systems at Run time" Formal Aspects of Component Software, pp 170-177, 2013.
- Carlo Ghezzi. "Engineering evolving and self-adaptive
- systems: An overview". In Software and Systems Safety - Specification and Verification, pages 88 {102. 2011.
- Martin L. and Christian S., "A brief account of runtime verification". Journal of Logic and Algebraic Programming, 78(5):293 {303, 2009}.