Wireless Sensor Network for Remote Monitoring and Detection of Explosives (W-ReMADE)

Simi S. and Maneesha V. Ramesh

Amrita Centre for Wireless Network and Applications, Amrita School of Engineering Amrita University, Ettimadai, Coimbatore, India

Abstract. Recent years have shown a worldwide increase in terrorist bombings. Continuous monitoring for the presence of explosives in public places can improve security of the public and infrastructure. The objective of this research work is to reduce, control, and warn about the forthcoming terrorist activity by precise and quick detection of explosives. This paper proposes a wide area monitoring system using a multi phase wireless sensor network design. W-ReMADE uses multiple wireless sensor nodes integrated with different types of sensors to identify the explosives. Based on diverse orthogonal techniques, the system collects data from the sensing nodes, dynamically aggregates the data and forward to the sink node for further analysis. A mobile node has been introduced to further confirm the suspected objects, thus offering an enhanced target tracking mechanism that reduces number of false alarms. W-ReMADE provides an effective warning mechanism for security threats in public places so that immediate action can be taken against bomb threats.

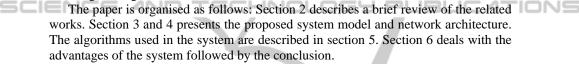
1 Introduction

In today's world terrorism is a main threat to the security of the world. Continuous monitoring systems can improve the security of infrastructure and general public in urban areas. A wireless sensor network is a solution for continuously monitoring and identifying explosive materials. Currently, effective systems were not developed to operate remotely in open environments over a wide area. The difficulty with the existing techniques is that the suspected items have to bring nearer to the detecting instrument. This involves more human involvement in the detection and cannot be continuously monitored. Here comes the significance of remotely detecting the explosives were the process of detection is taking place at a reasonable distance from the suspected material without affecting the other people occupied in suspected area.

This paper mainly concentrates on detection of explosive materials in public places with the help of wireless sensor network technology [1-2]. The area under study is monitored in real time, collect data, aggregate it and send to the sink node. The main constituent of explosives is chemical components. By analyzing the chemical signatures, it is almost possible to predict whether a material is explosive or not. In an open environment, a single type of sensor may not be adequate in confirming the explosive material presence. Also the concentration of these materials

will be very less in the atmosphere because of its well packing. These may cause wrong alarms and destroy the usefulness of the system. To meet this limitation, the W-ReMADE uses more than one mutually independent technology for the detection scheme. As the signal strength is less in field, the system uses a mobile node to reach the suspected area, collect signals and confirm the presence of explosives and thus provide an enhanced target tracking. Sensor nodes of the wireless sensor network are planned to deploy in Indian airports. Multiple sensors of varying type are deployed in such a way that the network can cover the whole region. Sensed data is send to the sink node for processing.

According to global terrorism data base [3], the terrorist attacks are increasing in recent years. In terms of total terrorist attacks between 1970 and 2007, India is ranked in the fifth position in the list of top ranking countries. It is also found that nearly 50% of weapons used were explosives. The explosives used were readily available, especially dynamite, grenades, and improvised devices placed inside vehicles. The security measures in airport are not much effective to detect the presence of explosives. W-ReMADE is designed to set up not only in the inside areas of airports, but also to provide an effective way to identify the presence of explosives outside the rooms. Even if it is designed for this particular scenario, this can be applicable to other public places such as railway stations, bus stations, parks, embassies, hotels etc. with slight design modifications.



2 Related Work

In conventional systems, biosensors like dogs and honey bees were used to detect explosives. But they have restricted attention span and are very expensive. So, various instruments have been developed. The problems with those approaches were the complexity and bulk size. Several existing detection methods that can be utilized for remote explosive detection are mentioned in [4]. The development of explosive detection with Micro Electro Mechanical Systems(MEMS) technology was briefly reviewed in [5] MEMS is a micro fabrication technology that combines mechanical elements, sensors, and electronics in a chip. For commercial application of potential MEMS based explosive detectors, require high sensitivity and excellent selectivity. Here also standoff distance is a main problem to apply in open environments.

In [6] authors developed a technique for stand-off detection of trace explosives using infrared photo-thermal imaging. They used a set of infrared quantum cascade lasers which is tuned to the absorption bands of explosive traces .When the lasers illuminate the object, an infrared camera detects the small increase in thermal signal. The main problem with this approach is the standoff distance limit. Also in a noisy environment, it is very difficult to detect the increase in thermal energy. The authors of [7] utilize terahertz technology for explosive detection. The system uses very low levels of non ionizing radiation to detect and identify objects hidden under clothing. Many chemical substances and explosive materials exhibit characteristic spectral responses at THz frequencies that can be used for threat object identification. This technique is able to sense through several layers of clothing with the help of safe non ionizing radiations. As the maximum standoff distance that can be achieved from this method is 1m, in an open environment it is difficult to apply this method.

Some of the stand-off methods currently developed is focused on chemical identification. The main challenge includes the distances from which effective detection can be conducted in presence of various interferences from environments. Bourzac, Katherine describes a method to detect explosive materials using magnetic sensors developed for use in the battlefield [8]. The National Institute of Standards and Technology (NIST) have developed magnetometer for detecting the presence of magnetic materials [9]. But it does not consider the information about the chemicals used in explosives and it cannot be applied to scenarios where more metallic presence is found. German researchers developed a sensor system [10] to monitor people carrying explosive in public places. The system consists of two separate sensor networks to find chemical properties and kinetic information of the person. They are using their own chemical sensors for the sensor network. The cost of developing such type of sensors is comparatively high. In the proposed design, the system uses already existing components for sensing purpose. As one type of sensor is not sufficient to detect the explosive presence, the proposed design utilizes more than one independent technology. Also W-ReMADE allows to continuously monitoring the area without

affecting the passengers going through the monitoring area.

3 W-ReMADE System Design

3.1 Sensing Components

As the system is using more than one technique is used to identify the explosive and the joint result is used for decision making, the probability of false alarms are comparatively less. Even if one of the sensor readings is wrong, the system can work well by selecting the correct reading from other sensors. An explosive material can be identified chemically, magnetically, thermally and electrically. But thermal and electrical measurements will not improve performance because of the noisy environment. So the proposed design utilizes the chemical and magnetic properties of the material. W-ReMADE combines imaging technology, optical technology and chemical as well as magnetic identification techniques.

In W-ReMADE, we used a set of image sensors to locate unattended objects. Theses image sensors will capture the pictures of the scene periodically and send to the image analyzing server to identify unattended objects. To support chemical identification of the explosives, W-ReMADE makes use of vapor sensors to collect the vapour concentration present in the air. An air collecting system and a filter is used to collect large volumes of air and to filter the commonly present particles of air. The vapour sensor is connected to the mote using an interface board and it can transmit the sensed data for analysis. To magnetically identify the explosives, the system used the MicaZ magnetometer. The system also employs an optical technique in which it uses a LIDAR emitting infra red radiations that will excite the molecules of air and reflected back. To collect the response patterns, the system is

equipped with additional light collectors and detectors. The corresponding frequencies of vibration are calculated and send to the sink node for further analysis.

3.2 System Architecture

The proposed wide area monitoring system is applicable to any public places such as railway stations, airports, bus stations, supermarkets, embassies etc. Even if the system is applicable to all urban areas, this project mainly focuses on the airports in India. The area under testing is equipped with LIDAR, image sensors, magnetic sensors and chemical sensors. These sensing components are deployed in the roof of the passenger areas. The system will continuously monitor the area and if the strength of signal collected from the sensors is greater than a particular threshold, the system will immediately give indication to the security personnel through internet or mobile network. If the collected signal strength is less than the predefined threshold, the system will perform second phase operations for the confirmation. The following figure 1 gives an overview of the system.

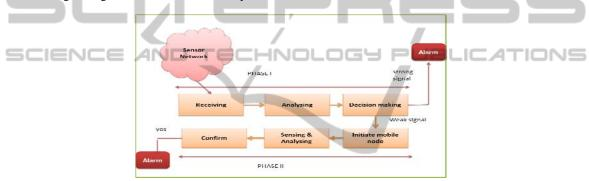


Fig. 1. Overview of the system.

Phase 1

To monitor the presence of explosives, W-ReMADE uses vision based method, chemical identification and magnetic identification. All these methods are done in parallel in order to provide more precise results and to reduce number of false alarms. The system will compares the data collected from different techniques and make an appropriate decision whether any of the data is false or not. Even if the result from one technique is wrong, the system is able to distinguish it by using the correlation between historical data and data from sensors using a different technique. Image sensors will periodically take pictures of the scene and send to the image analysing server. The background images of the test area are already stored in the server. By running the object identification algorithm, the system is able to find out unattended objects. If any unattended object is found, the area under that image sensor will be close monitored by initiating phase II operations for the confirmation of suspected object.

The concentration of explosive molecules may be low in the test environment. To get more concentrated vapors of the air, W-ReMADE uses a vacuum system which will collect large volume of air from the test area. These air molecules are filtered

using a concentrator and fed to a vapour sensor. From the concentrated air molecules, the vapour sensor can effectively find the chemical composition of particles present in that air sample. The sensed data is send to the sink for analysis. Using a magnetometer, the system will find the metallic presence in the area. The laser beam from the LIDAR scans the entire area with the IR beam and excites the particles present in air. The system is equipped with additional light collectors and detectors to capture the response patterns. These response patterns are fed to a vibration sensor tuned to the resonant frequency of chemicals in the explosive. From the vibrations of the sensor, the system will find the corresponding wavelength. These detected wavelengths are forwarded to the sink for further analysis. Sink node contains a data base that stores the chemical signatures of the already known chemicals present in the explosives. Sink node will compare the received chemical signature with one in the data base and take appropriate decisions by considering all other measurements.

The system uses two thresholds to process strong and weak signals. A strong signal is identified by a high threshold t_{high} and to discard the weak signal the system uses a low threshold t_{low} . If the sensed data is greater than the high threshold t_{high} , it will give immediate indications to the security personnel's. If the comparison result is less than t_{high} and greater than t_{low} , it will initiate phase II operations for the confirmation of presence or absence. If the calculated result is less than t_{low} , the system will ignore the data. Figure 2 gives the design details of W-ReMADE.

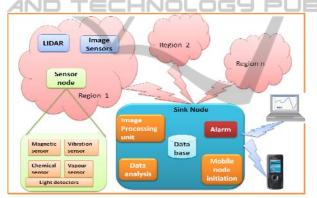


Fig. 2. W-ReMADE system design.

Phase II

Operations in phase II will be initiated whenever the sink node receives some suspicious data. Then sink node initiates a mobile node with more sensitivity for close observation. A special track made of steel rope is provided in the roof for the uninterrupted movement of mobile node. To deploy such a path is cheap in test area like airports. This node will reach the suspected area and scan the area for explosives. The sensed data is immediately sent to the sink for verification of suspicious data. If the sink node confirms the presence of explosives, it will give indications to the security personnel through e-mail or internet or sms services so that they can take immediate actions. This mobile node can also be utilized, if any anonymous phone call about bomb threats is received.

4 W-ReMADE Algorithm Design

4.1 Network Topology

For efficient routing of packets within the network, the entire area is divided into a number of clusters. Based on the communication range, the sensing nodes will create clusters. The proposed design uses a hierarchical architecture. In a cluster, there are multiple sensors of same type. Even if the data collected from one sensor is erroneous, the system can effectively calculate correct results by using data from alternate sensor. W-ReMADE will correlate the data coming from the sensors in a particular area, find the deviations of data and can ignore data accordingly. This allows the system to reduce wrong data processing. Also if any one of the sensor is not working properly, the remaining set of same type sensors can contribute data and can manage sensor faults. The following figure 3 illustrates the network topology.

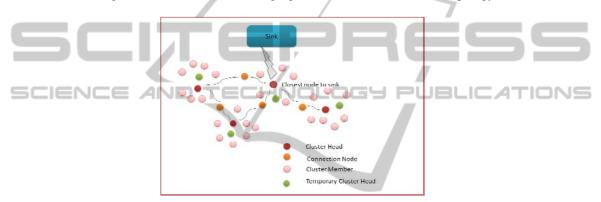


Fig. 3. Network Topology.

There are mainly four types of nodes in a cluster. These nodes are cluster member node, cluster head, temporary cluster head and connection node. The low level nodes which sense the data are called cluster members. Each cluster is associated with a special node with more computational capacity called cluster head. The main functions of these nodes are to aggregate the data coming from cluster members and to forward to sink node. A small number of alternative cluster heads are provided to the network which can be shared among clusters to handle cluster head failures if any. Connection nodes in the network act as communication link between two clusters.

4.2 Algorithms

Cluster Generation Phase

This phase mainly focuses to generate clusters of sensor nodes for effective communication. The algorithm will select one of the available special nodes as cluster head for each region. Initially, in each cluster head, the administrator of the network will load the number of hops from that cluster head to the sink node. This is for computing the shortest route to the sink node from each cluster head. To set up a

cluster, the nodes in the network will exchange a set of messages. These messages are invitation message, response message, confirmation message, negotiation message and acknowledgement. Invitation message is a broadcast message used by the cluster heads to invite other nodes in its communication range to create clusters. This message contains the ID of the cluster head. Response message is send by the nodes who receives invitation message. This is an indication that the node is reachable from the cluster head and it is ready to join the cluster. The message includes the node ID, number of invitations, and the IDs of inviting nodes and corresponding signal strengths. Negotiation message is transferred between the cluster heads to compromise the number of cluster members and link nodes in each cluster. This maintains a minimum and maximum limit in the number of nodes in the cluster. Confirmation message is send by the cluster heads to confirm the membership in the cluster by specifying the ID of the cluster head. After receiving confirmation message, the cluster members will send an acknowledgement to the cluster head.

In the cluster generation process, cluster heads will broadcast an invitation message to all the neighboring nodes. The nodes receiving invitation will send a response message to all the inviting nodes. If the signal strength of any of the invitation message is less then it will ignore the invitation otherwise send a response. The cluster head will store the details of response messages in a table. The nodes receiving invitation from more than one cluster head are the candidate of a connection node which is a bridge between the communications of two cluster heads. Using any one of the connection nodes, the neighboring cluster heads will communicate with each other to make an agreement between numbers of cluster members and connection nodes. The network design supports only at most two connection nodes between two clusters in order to avoid energy wastage of these nodes. Depending on the total number of cluster members of neighboring cluster heads, the extra connection nodes will be changed to cluster members of any one of the cluster head and update the cluster table. The cluster heads will send a confirmation message to all nodes in its cluster table. By receiving this confirmation message, the member nodes will store the ID of cluster head and send an acknowledgement to the cluster head. If the cluster head is not receiving the acknowledgement after the timeout period, it will retransmit the confirmation message. All cluster heads in the network knows the number of hops to the sink node from that node. These cluster heads have to forward the aggregated data to the sink node. For fast and effective forwarding, the number of hops travelled by the packet should be less. We used Dijkstra's shortest path algorithm [11] to find the shortest path from each cluster head to sink node. It uses number of hops to the sink as metric of the algorithm. The shortest path information is added to the routing table of each cluster head and connection node.

Communication Phase

In this phase, the actual communication between nodes takes place. The cluster members will send the sensed the data periodically to the cluster head. The sampling rate can be changed by the sink node in case of any suspect in that particular area. Cluster heads aggregates the data coming from different sensors and forwards it to the sink. The sink will receive the aggregated message from all cluster heads and analyze the data. The messages exchanged in this phase are synchronization message, data message containing sensed data from cluster members and aggregated data message that is to be forwarded to the sink node. The cluster members will send the data message to the cluster heads. Cluster heads will check the message type when it receives a packet. If the message is a data message from one of its cluster member, it will store the data for further processing, aggregate data, create a packet destined for sink, find the shortest path node to sink, and forward the data. If the message type is an aggregated message to the sink, the node will find next shortest path node to the sink and forward the aggregated message. If it is a synchronization message, the node will reset its clock and forward to neighboring cluster heads.

Data Aggregation Phase

All the cluster members will collect data periodically and send to the cluster head. The main function of cluster head is to aggregate the data. There is multiple numbers of varying types of sensors in a cluster. Based on the timestamp, the cluster members will store the data from all type of sensors and create a vector. The number of such vectors in cluster heads will be different based on the number of sensing nodes in a cluster. It will compute the correlation between each vector using the following Karl Pearson's correlation coefficient.

$$r = \frac{n\sum xy - (\sum x)(\sum y)}{\sqrt{n(\sum x^2) - (\sum x)^2}\sqrt{n(\sum y^2) - (\sum y)^2}}$$
(1)

If $r \ge 0.8$ or $r \le -0.8$, then there is a strong correlation between the vectors. So it is not required to send all the incoming data, only one vector is sufficient. This will reduce the communication cost of the system. If the correlation coefficient is less than 0.5, it is required send the differing vectors. Cluster head will add a time stamp and forward the aggregated vector to the sink by selecting the shortest route in the routing table.

Data Analysis Phase

The chemical and magnetic signatures of already known explosives are stored in the database of sink node. In the sink node, the received aggregated data is compared with the signatures stored in the database. If the received data is less than the threshold t_{low} , the system will ignore the data. If the incoming data is in between t_{low} and t_{high} , the sink node will initiate a mobile node for the confirmation of explosives in the suspected area. If the data is greater than t_{high} , then the system immediately give indication to the concerned people.

Advanced Sensing Phase using Mobile Node

If the output of data analysis phase is in between t_{low} and t_{high} , we cannot surely say an explosive content in the area and cannot disseminate an alarm. It may be an erroneous/noisy data. In this situation, W-ReMADE uses an enhanced target tracking phase to confirm the presence or absence of explosive and to avoid wrong alarms. The sink node will localize the area using the node ID of incoming packets. The area under monitoring is equipped with a steel rope on the roof. The sink node will initiate a mobile which can traverse though this path and can reach the area under suspect. This node is equipped with high sensitivity components which carry out the detection process more close to the target. The mobile node will send the sensed data immediately to the sink node for the confirmation of suspected target.

Localization of Suspected Area

In case of suspicious data, the sink node will initiate a mobile node for the confirma-

tion of suspected object. The sink node will look up the distance to the corresponding cluster head from where the suspected data is obtained. It initiates the mobile node fed with the location information. Also it sends a message to the cluster head to indicate that, the sink node initiated a mobile node and it will reach the cluster head with in t seconds. The cluster head knows the location of static cluster members. It checks the previous packets and finds the coordinate position of the sensor nodes from which the suspicious data was obtained. Then it uses triangulation technique to find the approximate location of suspected target. After t seconds, the cluster head will broadcast a message with the location information, which can be received by the mobile node. By receiving this message, the mobile node is able to go more close to the suspected object. It will sense the data forwards to the sink node and provide a better tracking mechanism.

Alarm Dissemination Phase

If the presence of explosive material is confirmed by the sink node, then the system will provide an early warning to the concerned persons. For the indication of explosive material presence, it uses existing mobile network and internet. The system will automatically give sms alerts and e-mail alerts to the important security officials. The authorized persons can view all the sensed data from the sensor network in the internet in real time. Depends on the variations in the sensed data, the officials can take immediate actions. In the case of threat messages or calls, the administrator can configure the system to change the sampling period and threshold limits so that the system can provide improved results.

Time Synchronization

In a sensor network, there may be propagation delay of the packets due to some environmental factors. The sensors have to coordinate their actions for the aggregation of data. If there is no time synchronization, the aggregated data may be an erroneous. Each sensor node is associated with a clock based on its oscillator frequency. Due to atmospheric conditions such as temperature, pressure, there may be slight difference in the oscillating frequency and in turn result in a drift from original clock. But the network protocol requires a common clock to avoid erroneous data. In W-ReMADE, The clock in all the nodes of the network is synchronized with respect to the clock of sink node. Sink node uses a spanning tree algorithm to find connected components of network graph. It will send a synchronization message with current clock time to the cluster heads. To handle the difference in clock value due to the delays in the network, we calculated an estimate of delay of packets. Here we considered only the transmission delay and propagation delay. Also it is assumed that the distance between two communicating nodes is a constant r. The propagation delay between two communicating nodes depends on the distance between them and the signal propagation speed. The propagation delay (prop_delay) is computed as the ratio of distance between nodes to the speed of light. Also we calculated the transmission delay, *trans_delay* as the ratio of number of bits to the transmission rate.

prop delay =
$$r / c.$$
 (2)

$$trans_delay = packet length / transmission rate.$$
 (3)

$$delta = prop_delay + trans_delay.$$
(4)

The cluster heads knows the number of hops required to reach the sink node. Whenever the cluster head receives such a synchronization message, it will multiply the number of hops and the *delay* factor to calculate propagation delay. This propagation delay will be added to the incoming clock data and the local time will be updated. After the synchronization of cluster heads, the will create a synchronization packet with updated data and broadcast to cluster members. They will add the delay factor and update the clock time.

4.2.1 Selection of Frequency of Transmission

As the sensed data in W-ReMADE is more sensitive, it is required to prevent the unauthorized capturing of data in flowing through the network. To provide security to the data transmission, we are using frequency hopping [12]. The available bandwidth is divided into a number of bands. The network operates between 2400MHz and 2483.5 MHz. It is divided into 12 nonoverlapping channels. The channel allocation algorithm randomly selects a particular channel and used for transmission. The receiver is also using the same algorithm and seed for the generation of frequency. As the algorithm randomly selecting the channel, it is very difficult for the intruder to find the sequence of frequencies used for transmission and thus provides security for the transmission.

INOLOGY PL

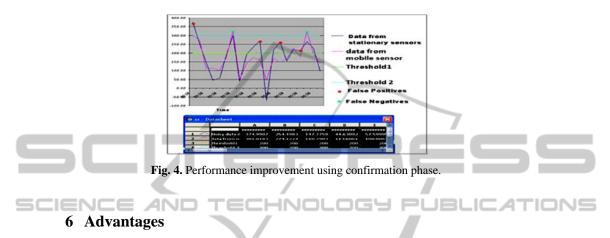
5 Implementation

To implement W-ReMADE, we used MicaZ motes and ZigBee technology. The sensor nodes and gateway in the system are using CC2420 RF transceiver. Each cluster member in the system can sense the data and communicate to higher level nodes. Also they can receive synchronization messages and other control messages from higher level nodes in the hierarchy. The transmission and reception of the messages are through MicaZ mote embedded with ZigBee compatible RF transceiver .It uses a communication frequency between 2400MHz and 2483.5 MHz. With the help of MicaZ expansion connector, the system can connect to other sensors, data acquisition boards and gateway. MIB600CA is used to connect the wireless network to wired network for streaming the sensed data to the internet. TinyOS is the operating system used for the development. The components and interfaces of TinyOS are used to communicate messages in the network.

To evaluate the performance of the proposed system, we simulated the functionality in National Instruments Lab View – Real Time software. For each type of sensor, we plotted the received data. Due to atmospheric interference, there may be noise in the collected data and it may cause wrong alarms. To reduce number of wrong alarms, W-ReMADE uses a confirmation phase where a mobile node can move closer to the suspected object and can sense data. So the data is more accurate compared to the stationary sensor data. We assumed that the noise in the stationary sensor data crosses above or below the predefined thresholds causing wrong alarms. As the mobile sensor is getting more accurate data, the probability of wrong alarms are reduced. The following graph in Figure 4 shows that the probability of wrong alarms

JBLIC*A*TIONS

is significantly reduced when we use the confirmation phase. We created a test bed in a closed air conditioned room. Sensors are placed on the roof and at the air exhausts. The sensed data is forwarded to the sink node and can be viewed in the internet. We gradually changed the metallic and chemical concentration in the room. Then the network was able to give results which exceed the threshold value. A sensor node was placed more close to the target. The data obtained from that sensor was more exact compared to the other readings.



The W-ReMADE system is applicable to any wide and highly populated areas. The detection process involves continuous monitoring with minimal human involvement and without affecting the routines of passengers. As the system uses a confirmation phase and data from more than one mutually independent technique, the probability of wrong alarms are significantly reduced. With the help of frequency hopping the network provide security to the data available in the network. The security officials need not visit the site for getting details; instead it is available in the network. W-ReMADE provides facilities for authorized persons to view the sensed data through the internet in real time.

7 Conclusions and Future Scope

W-ReMADE utilizes wireless sensor network technology to detect explosive materials present in urban areas. This is a wide area, continuous, remote monitoring system with minimal human involvement. The system can be deployed to any public places such as railway stations, airports etc. for the safety of general public and infrastructure. The accuracy and reliability of the system is maximized, and false alarms are reduced, by the use of multiple sensors of varying types ensuring coverage of the wide area. Enhanced target tracking is achieved by using a confirmation phase with the help of a mobile node. If the system confirms the presence of explosives, the concerned people are informed via the existing mobile network and internet. One of the future developments of the system is in reducing the high degree of noise, in outdoor environments, that can cause performance degradations.

References

- 1. Akyildiz I, Su W, Sankarasubramaniam Y, Cayirci E, A survey on sensor networks, IEEE Communications Magazine, 43(5), 102-114, 2002.
- Pottie G J, Kaiser W J. Embedding the Internet: Wireless integrated network sensors. 2. Communication of the ACM,,43(5), pp.51~58, 2000 DOI= http://www.ee.ucla.edu/~pottie/ papers/nae_01.pdf.
- 3. Gary LaFree and Laura Dugan "Introducing the Global Terrorism Database," Political Violence and Terrorism 19:181-204. 2007 DOI =http://www.ccjs.umd.edu/faculty/ userfiles/23/FTPV_A_224594.pdf.
- National Research Council, Existing and Potential Standoff Explosives Detection 4 Techniques The National Academies Press, Washington, D.C., 2004.
- 5. Devi Kong "MEMS Based Sensors for Explosive Detection" in Proc. 3rd IEEE Int. Conf. On Nano/Micro Engineered and Molecular Systems January 6-9, 2008, Sanya, China.
- Robert Furstenberg "Stand-off Detection of Trace Explosives by Infrared Photo-thermal 6
- Spectroscopy" *DOI* =*http://* ieeexplore.ieee.org/iel5/5159754/5168000/05168074.pdf C. Baker, T. Lo, W. R. Tribe, B. E. Cole, M. R. Hogbin, and M. C. Kemp Detection of Concealed Explosives at a Distance Using Terahertz Technology Vol. 95, 0018-9219/_2007 IEEE No. 8, August 2007 Proceedings of the IEEE 1559-1565.
- 8. Bourzac, Katherine. "Tiny, Sensitive Magnetic-Field Detectors: Arrays of cheap magnetic sensors could detect improvised explosive devices." Technology Review, Massachusetts Institute of Technology 16 November 2007.
- Subpicotesla atomic magnetometry with a microfabricated vapour cell DOI = http://tf.nist.gov/ timefreq /general/ pdf/2219.pdf. 9.
 - 10. "Hidden sensor network to detect explosives" DOI=http://www.theengineer.co.uk/news/ hidden-sensor-network-detects-explosives/1000515.article.
 - 11. Thomas H.Coreman and Charles E. Leiserson , Z (2001) Introduction to Algorithms(2nd ed.) London: MIT Press and McGraw-Hill.
 - 12. William stallings (1981). Data and computer Communications (2nd ed.), mexico: Prentice Hall.