MISUSE DETECTION An Iterative Process vs. A Genetic Algorithm Approach

Pedro A. Diaz-Gomez and Dean F. Hougen Robotics, Evolution, Adaptation, and Learning Laboratory (REAL Lab) School of Computer Science, University of Oklahoma Norman, OK, USA

Keywords: Misuse detection, genetic algorithms, iterative process, false negative, false positive.

Abstract: With the explosion of the Internet and its use, the development of security mechanims are quite important in order to preserve the confidentiality, integrity, and availability of data stored in computers. However, the growth of intrusions can make such mechanisms almost unusable, in the sense that the computation time or space needed in order to mantain them can grow exponentially. This position paper presents an iterative process for doing misuse detection, and compares it with another approach for doing that: a Genetic Algorithm.

1 INTRODUCTION

Every company or enterprise usually has a security mechanism in order to protect data. One such security mechanism is the Intrusion Detection System (IDS), which monitors and detects intrusions, or abnormal activities, in computers or computer networks. For doing that, the IDS usually knows what constitutes "normal" activity, and then a deviation of normality could be an intrusion (Denning, 1986) or the IDS has in advance patterns of suspicious activity that constitute intrusions, and those are compared with current activities, in order to determine if there is an intrusion. The former type of detection is called *anomaly* detection and the later *misuse* detection.

There have been various mechanisms proposed for doing intrusion detection. One of the most important is the seminal work of Dorothy Denning, which proposes a real-time statistical rule base system (Bace, 2000), which is an anomaly detector that builds the rule base system based on user activity. Another mechanism proposed is expert systems, where the knowledge usually is entered as if-then-clauses (Bace, 2000) and that constitutes principally misuse detection. Other mechanisms include neural networks, which could be anomaly detectors in the sense that they are usually trained with "normal" activity and then the neural network can find abnormal activity, Genetic Algorithms (GAs), which evolve the possible intrusions and could be misuse detectors, and so forth (Bace, 2000).

Besides the possible drawbacks of almost any IDS in storage and computation time used, is the problem of false positives and false negatives. A *false positive* is when the IDS sets an alarm indicating an intrusion that, in reality, did not happen. A *false negative* is when the IDS did not detect an intrusion or a deviation from normality that constitutes an intrusion but the intrusion really happened (Tjaden, 2004). Both types of problems are critical. On one side, if the IDS has many false positives, then the attention to a possible intrusion is diminished. On the other side, if the IDS missed many possible intrusions, then it is almost useless, and great damage can be caused to the system it monitors if intrusions are not detected.

The iterative process used in this article is the result of our experience in working with GAs in doing misuse detection in log files. It uses the concept of a fitness function used in a GA for finding intrusions (Diaz-Gomez and Hougen, 2006).

A GA has a fitness function that guides evolution, operators that try to simulate mating and selection of some natural systems, and parameters like the crossover and mutation probabilities (Mitchell, 1998). However, the fitness function used and the setting of parameters is at the same time a difficulty, in the sense that a "good" choice of those can give approximate "good" solutions, but an incorrect choice of those can give "bad" solutions, i.e., the algorithm could give a high rate of false positives and/or negatives (Diaz-Gomez and Hougen, 2005c). Heuristic tools, like a GA, have been considered for doing misuse detection, because the problem is NP-Complete (Mé, 1998) and/or because the search space is huge, in which case an exhaustive search of possible intrusions would be almost impossible in an affordable computation time.

2 MISUSE DETECTION

Usually an IDS processes log records received from the operating system for a specific period of time in order to have a complete set of user activity (Bace, 2000; Crosbie and Spafford, 1995). After that, the IDS performs analysis of the current activity, using a rule base system, statistics, or a corresponding heuristic, in order to determine the possible occurrence of abnormality or intrusion.

For the present, the misuse mechanism uses a predefined matrix of intrusion patterns (Mé, 1998), so the system knows in advance the appearance of misuse and/or abuse. The bigger this table, the more space and computation time is spent in the analysis. Previous work with a GA used a table of size 28x48 (Diaz-Gomez and Hougen, 2006), where 28 was the number of activities to be considered—an *activity* could be a user logging, reading of a specific file, executing a program, and so forth—and 48 was the number of intrusion patterns. Present work uses hundreds and more than one thousand intrusions, validates previous work, and suggests an iterative system as another alternative.

An intrusion can be specified by an array of activities to check, where each entry specifies the number of activities of a specific type that should occur in order to have an intrusion. Likewise, the results of the user records gathered can be seen as an array, where each entry specifies the total number of activities of that specific type performed by a user. Figure 1 shows an example of arrays P of intrusion patterns and an array UA of user activity.

If an intrusion array pattern P is such that each entry of it is less or equal than each entry of the user's activity UA, then, it is possible that intrusion P has occurred. However, looking at some possible intrusions together, it is possible that one or several can occur, but not all together, because adding each corresponding entry, some results could be greater than the corresponding entry of the user activity vector UA (Mé, 1993; Diaz-Gomez and Hougen, 2006; Diaz-Gomez and Hougen, 2005c). This is called a *violation of the constraint*.

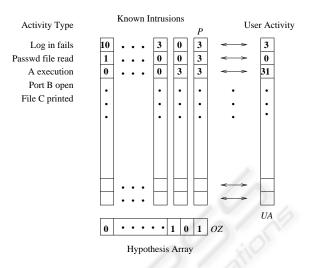


Figure 1: Arrays of intrusions *P*, array of user activity *UA*, and hypothesis array *OZ*.

2.1 Iterative Misuse Detection

The iterative process first checks each intrusion pattern P to determine if it may have occurred. For doing that, each entry of each P array is compared with the corresponding UA entry. If there is no violation of the constraint, i.e., if $I_j \leq UA_j \forall 1 \leq j \leq M$, where M is the number of activities monitored, then P is a possible intrusion. After finding all the possible intrusions, the iterative process begins to build two sets. It adds iteratively the corresponding entries of the possible intrusions found, in order to check for a violation of the constraint when considered together. If in doing such addition, an entry of an intrusion violates the constraint, then that possible intrusion is marked as an exclusive intrusion. So, the result is going to be a set of possible intrusions that can occur together and a set of exclusive intrusions.

2.2 Genetic Misuse Detection

The genetic algorithm approach checks all possible intrusions together, using an hypothesis array of ones and zeros *OZ*, where a one in an entry means that that type of intrusion may have occurred—see Figure 1. Previous work uses an operator called the *union operator* (Diaz-Gomez and Hougen, 2006). With the union operator, the GA stores possible intrusions—if any—and checks for violation of the constraint. The result then—as the iterative process shows—is two sets of possible intrusions, ones that can occur together (i.e., with no violation of the constraint) and the others that in conjunction with the previous ones

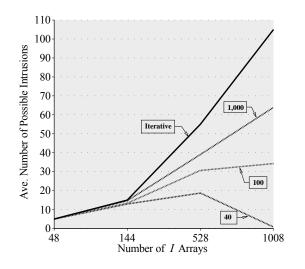


Figure 2: Average number of possible intrusions found by a GA and total found by an iterative process. 40, 100 and 1,000 individuals in the initial population. 30 runs on each population size.

violate the constraint—if that is the case.

The GAs' parameters used in these tests are the following: 60% probability of one-point crossover, 2.4% probability of mutation per chromosome, 20,000 generations, selection pressure of 1.5 (tournament selection of size 2 with 75% of choosing the fittest), and a population size of 40. With this configuration of parameters the tests were performed 30 times for 48, 144, 528, and 1008 intrusions.

3 ITERATIVE VS. GENETIC APPROACH

Figure 2 shows the average number of possible intrusions found by the GA and the total number of intrusions found by the iterative process. There were no false positives given by either algorithm and the iterative process had no false negatives in these tests.

If the number of individuals in the GA's population is changed from 40 to 100 and 1,000 (keeping other parameters the same) the GA's false negative percentage is better, as expected (see Figure 3 for the average number of false negatives when using 40, 100 and 1,000 individuals). However, setting parameters so that the quality of the solution is better is one of the difficulties in working with GAs.

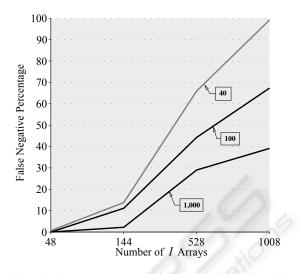


Figure 3: Average percentage of false negatives using a GA with 40, 100, and 1,000 individuals in the initial population. 30 runs on each population size.

3.1 Exclusive Intrusions

As stated in Section 2, the result of both algorithms is two sets: one of possible intrusions (Y) and the other of possible intrusions that could not happen at the same time as the previous ones because of violations of the constraint (Mé, 1993; Diaz-Gomez and Hougen, 2006; Diaz-Gomez and Hougen, 2005c). This is called *exclusive set* (X) (Diaz-Gomez and Hougen, 2005c). For the case of the iterative process, these two sets (Y and X) are always the same, but for the GA case, the two sets could be different because of the randomness involved in the process.

In this work, the exclusive set *X* was disaggregated, i.e., the algorithm continues looking for constraints until a set of disjoint sets $X_1, X_2, ..., X_h$ is found, the union of which is the set *X*, so the entire set of possible intrusions is $Y \cup X_1 \cup X_2 \cup ... \cup X_h$, where $Y \cap X_1 \cap X_2 \cap ... \cap X_h = \emptyset$.

It should be emphasized that exclusive intrusions makes this an NP-Complete problem because the solution set $Y \cup X_1 \cup X_2 \cup ... \cup X_h$ is not unique. However, the algorithms presented in this paper are finding one solution, not all possible solutions.

3.2 Computational Complexity

The iterative process performs, for each *P* array, *M* comparisons (*M* is the number of types of user activity), and as there are *N* such arrays, then it spends M * N computation time. For the second step of looking at the exclusive intrusions, that depends on the ac-

tual number of possible intrusions found *K*. For each type of activity *M*, it checks the common type of activity in order to check for violations of constraints. So for this case it spends M * K computation time, where K < N. In conclusion, the iterative process is O(MN).

For the case of the GA, it depends on the population size *S*, number of generations *G* and length *M* of each *P* array. So, for each hypothesized array *OZ*—of length *N*, and the ones that belong to the population the algorithm performs *N* calculations for each type of activity, and as there are *M* types of activity, this gives M * N calculations. As the population size is *S*, for each generation the algorithm performs M * N * P calculations. As the algorithm has *G* generations, it gives a total computational complexity of order O(MNSG). Clearly, the GA cost is higher by O(PG) with the down side of a false negative ratio that depends in part on the population size (see Fig 3).

The computational complexity done by both algorithms in finding the disjointed sets of possible intrusions is $O(K^2M)$, where K is the cardinality of the disjointed set X (see section 3.1).

The space complexity is such that both algorithms have to store the matrix of known intrusions and the user activity (see Figure 1). The GA, additionally, has to store the population that is of order O(SN).

4 CONCLUSIONS AND FUTURE WORK

In this position paper we continue our previous work (Diaz-Gomez and Hougen, 2005a; Diaz-Gomez and Hougen, 2006; Diaz-Gomez and Hougen, 2005c; Diaz-Gomez and Hougen, 2005b) using a GA for doing misuse detection in log files, expanding the number of intrusion arrays from 48 to 1,008. Besides that, the performance of an iterative process was compared with a current implementation of a GA, looking at the false negative ratio and computational complexity of both algorithms. The iterative process outperformed the GA for the test set, as established by the false negative ratio and in computational and space complexity. The population size of the GA was increased in order to improve the quality of the solution-fewer false negatives-but other parameters may be changed in the GA as well, such as the number of generations and the probability of the operators, in trying to improve its performance. However, some of those possible changes may or may not improve the quality of the solution and some may expend more computation time. The correct setting of parameters is one of the difficulties in working with

GAs. Other heuristic methods, like neural networks, can be addressed in order to continue comparing the iterative process and the GA examined in this paper.

REFERENCES

- Bace, R. G. (2000). *Intrusion Detection*. MacMillan Technical Publishing, USA.
- Crosbie, M. and Spafford, G. (1995). Applying genetic programming to intrusion detection. In *Proceedings of the AAAI Fall Symposium*, pages 1–8.
- Denning, D. E. (1986). An intrusion-detection model. In *Proceedings of the IEEE Symposium on Security and Privacy*, pages 118–131.
- Diaz-Gomez, P. A. and Hougen, D. F. (2005a). Analysis and mathematical justification of a fitness function used in an intrusion detection system. In *Proceedings of the Genetic and Evolutionary Computation Conference*, pages 1591–1592.
- Diaz-Gomez, P. A. and Hougen, D. F. (2005b). Analysis of an off-line intrusion detection system: A case study in multi-objective genetic algorithms. In *Proceedings* of the Florida Artificial Intelligence Research Society Conference, pages 822–823.
- Diaz-Gomez, P. A. and Hougen, D. F. (2005c). Improved off-line intrusion detection using a genetic algorithm. In Proceedings of the 7th International Conference on Enterprise Information Systems, pages 66–73.
- Diaz-Gomez, P. A. and Hougen, D. F. (2006). A genetic algorithm approach for doing misuse detection in audit trail files. In *Proceedings of the CIC-2006 International Conference on Computing*, pages 329–335.
- Mé, L. (1993). Security audit trail analysis using genetic algorithms. In Proceedings of the 12th. International Conference on Computer Safety, Reliability, and Security, pages 329–340.
- Mé, L. (1998). GASSATA, a genetic algorithm as an alternative tool for security audit trail analysis. In *Proceedings of the First International Workshop on the Recent Advances in Intrusion Detection.*
- Mitchell, M. (1998). An Introduction to Genetic Algorithms. MIT Press.
- Tjaden, B. C. (2004). *Fundamentals of Secure Computer Systems*. Franklin and Beedle & Associates.