Comparative Evaluation of Metaheuristic Algorithms for Hyperparameter Selection in Short-Term Weather Forecasting

Anuvab Sen¹[®]^a, Arul Rhik Mazumder²[®]^b, Dibyarup Dutta³[®]^c, Udayon Sen⁴[®]^d, Pathikrit Syam¹[®]^e and Sandipan Dhar⁵[®]^f

¹Electronics and Telecommunication, Indian Institute of Engineering Science and Technology, Shibpur, Howrah, India ²School of Computer Science, Carnegie Mellon University, Pittsburgh, Pennsylvania, U.S.A.

³Information Technology, Indian Institute of Engineering Science and Technology, Shibpur, Howrah, India

⁴Computer Science and Technology, Indian Institute of Engineering Science and Technology, Shibpur, Howrah, India

⁵Computer Science and Engineering, National Institute of Technology, Durgapur, West Bengal, India

Keywords: Genetic Algorithm, Differential Evolution, Particle Swarm Optimization, Meta-Heuristics, Artificial Neural Network, Long Short Memory Networks, Gated Recurrent Unit, Auto-Regressive Integrated Moving Average.

Abstract: Weather forecasting plays a vital role in numerous sectors, but accurately capturing the complex dynamics of weather systems remains a challenge for traditional statistical models. Apart from Auto Regressive time forecasting models like ARIMA, deep learning techniques (Vanilla ANNs, LSTM and GRU networks) have shown promise in improving forecasting accuracy by capturing temporal dependencies. This paper explores the application of metaheuristic algorithms, namely Genetic Algorithm (GA), Differential Evolution (DE), and Particle Swarm Optimization (PSO) to automate the search for optimal hyperparameters in these model architectures. Metaheuristic algorithms excel in global optimization, offering robustness, versatility, and scalability in handling non-linear problems. We present a comparative analysis of different model architectures integrated with metaheuristic optimization, evaluating their performance in weather forecasting based on metrics such as Mean Squared Error (MSE) and Mean Absolute Percentage Error (MAPE). The results demonstrate the potential of metaheuristic algorithms in enhancing weather forecasting accuracy & helps in determining the optimal set of hyper-parameters for each model. The paper underscores the importance of harnessing advanced optimization techniques to select the most suitable metaheuristic algorithm for the given weather forecasting task.

1 INTRODUCTION

Weather forecasting is the use of science and technology to predict future weather conditions in a specific geographical area. It plays a vital role in agriculture, transportation, and disaster management. Traditional methods rely on physical models, but they may struggle to capture the complex dynamics of weather systems accurately. To address this, deep learning techniques have emerged, leveraging large datasets to improve forecasting accuracy by uncovering hidden patterns.

Recently, time series models like recurrent neural networks (RNNs) have become popular in weather forecasting due to their ability to capture temporal dependencies. However, the standard RNN model often faces challenges like exploding and vanishing gradient problems, making it difficult to capture longterm dependencies. To address this, Long Short-Term Memory (LSTM) models have emerged as superior alternatives (Hochreiter and Schmidhuber, 1997), excelling at capturing sequential information from longterm dependencies. Additionally, Gated Recurrent Unit (GRU) networks (Jing et al., 2019), another class of RNNs, have shown promise in sequence prediction problems. GRUs mitigate the vanishing gradient problem by employing update and reset gates, signif-

238

Sen, A., Mazumder, A., Dutta, D., Sen, U., Syam, P. and Dhar, S.

Comparative Evaluation of Metaheuristic Algorithms for Hyperparameter Selection in Short-Term Weather Forecasting. DOI: 10.5220/0012187300003595

In Proceedings of the 15th International Joint Conference on Computational Intelligence (IJCCI 2023), pages 238-245 ISBN: 978-989-758-674-3; ISSN: 2184-3236

Copyright © 2023 by SCITEPRESS - Science and Technology Publications, Lda. Under CC license (CC BY-NC-ND 4.0)

^a https://orcid.org/0009-0001-8688-8287

^b https://orcid.org/0000-0002-2395-4400

[°] https://orcid.org/0009-0008-9012-2816

^d https://orcid.org/0009-0006-6575-6759

^e https://orcid.org/0009-0003-2370-182X

f https://orcid.org/0000-0002-3606-6664

icantly improving the modeling of long-term dependencies. Moreover, due to their reduced parameter count, GRUs generally require less training time than LSTMs.

Achieving optimal performance with GRUs often requires manual tuning of hyperparameters such as learning rate, batch size, and number of epochs, which is time-consuming and labor-intensive. To overcome this, the paper proposes the use of metaheuristic algorithms like Genetic Algorithm (GA), Differential Evolution (DE), and Particle Swarm Optimization (PSO) to automate the search for the best hyperparameter settings, ultimately enhancing forecasting accuracy. These metaheuristic algorithms offer advantages in tackling challenges related to training and optimizing complex neural network architectures.

Weather forecasting saw a notable improvement with the introduction of metaheuristic algorithms to optimize deep learning models like GRU. Leveraging the global optimization capabilities of these algorithms, weather forecasting models achieved better performance by efficiently exploring and exploiting the search space to find optimal solutions. This is essential for accurately predicting complex and dynamic weather systems. Moreover, metaheuristic algorithms exhibit robustness, versatility, and scalability, enabling them to handle non-linear and nonconvex problems effectively. Integrating them with existing models facilitates adaptation to evolving challenges in weather prediction.

Genetic Algorithm (GA) (Man et al., 1996), based on the Darwinian theory of Natural Selection, was developed in the 1960s but gained popularity in the late 20th Century. It falls under the broader class of Evolutionary Algorithms and is widely used to solve search problems through bio-inspired processes like mutation, recombination, and selection. Differential Evolution (DE) (Storn and Price, 1997) is another population-based metaheuristic algorithm that iteratively improves a population of candidate solutions to optimize a problem. Particle Swarm Optimization (PSO) (Kennedy and Eberhart, 1995), inspired by bird flocking or fish schooling behavior, maintains a swarm of particles that move in the search space to find the optimal solution.

This paper presents a comparative analysis of architectures for weather forecasting using a metaheuristic optimization algorithm. We evaluate these architectures based on metrics like Mean Squared Error (MSE) and Mean Absolute Percentage Error (MAPE). Additionally, we curate a comprehensive weather dataset spanning 10 years to train our best forecasting model. Leveraging the Gated Recurrent Unit (GRU) architecture with Differential Evolution optimization, we achieve superior accuracy and performance in predicting weather conditions.

2 RELATED WORK

Hyperparameter optimization is a critical research area for achieving high-performance models. Techniques like Random Search (Radzi et al., 2021), Grid Search (Shekar and Dagnew, 2019), Bayesian Optimization (Masum et al., 2021), and Gradient-based Optimization (Maclaurin et al., 2015) are used to find optimal hyperparameter configurations. Each method offers trade-offs in computational efficiency, exploration of search space, and exploitation of solutions.

Genetic Algorithms were first utilized for modifying Artificial Neural Network architectures in 1993 (Bäck and Schwefel, 1993), inspiring various naturebased algorithms' applications to deep-learning models (Katoch et al., 2020). While many works compare evolutionary algorithms on computational models, no previous study comprehensively compares the three most promising evolutionary algorithms: Genetic Algorithm, Differential Evolution, and Particle Swarm Optimization, across multiple computational architectures. These algorithms stand out due to their iterative population-based approaches, stochastic and global search implementation, and versatility in optimizing various problems. Moreover, no research has explored these metaheuristics across such a diverse range of models. Although many papers analyze metaheuristic hyperparameter tuning on Artificial Neural Networks (Orive et al., 2014), (Nematzadeh et al., 2022) and Long Short-Term Memory Models (Wang et al., 2022), they are few metaheuristic hyperparameter tuning methods for Auto-Regressive Integrated Moving Average and Gated Recurrent Networks. Additionally, a thorough investigation of papers on metaheuristic applications for ARIMA and GRU tuning reveals that none of them utilize the three evolutionary algorithms (GA, DE, PSO) discussed in this study.

3 BACKGROUND

3.1 Metaheuristics

3.1.1 Genetic Algorithm

Genetic Algorithm (GA) is a metaheuristic algorithm based on the evolutionary process of natural selection, the key driver of biological evolution mentioned in Darwin's theory of evolution. Similar to how evolution generates successful individuals in a population, GA generates optimal solutions to constrained and unconstrained optimization problems. The summarized pseudocode of the Genetic Algorithm is shown in Algorithm 1.

Algorithm 1: Genetic Algorithm.Input: Population Size $N \in (5, 10)$,
Charmon and the Tom

Chromosome Length L, Termination						
Criterion						
Output: Best Individual						
1 Initialize the population with N random						
	individuals;					
2 while Termination Criterion is not met do						
3	Evaluate fitness $f(x_i)$ for all individual x_i					
	in population;					
4	Select parents p_1, p_2 from the population					
	for mating. Use a Roulette Wheel					
	Selection scheme.;					
5	Create a new population by applying					
	uniform crossover: and mutation					
	operations on the selected parents to get					
	$c_i;$					
6	Replace the current population with the					
	new population;					
7 end						

8 return best individual in the final population;

Genetic Algorithm initializes a population, selects parents for mating using a custom fitness function, and produces new candidate solutions by applying mutations and crossover to previous solutions. We utilized a Roulette Wheel Selection scheme and a Uniform Crossover scheme and ran Genetic Algorithm for 10 generations.

3.1.2 Differential Evolution

Differential Evolution (DE) is a population-based metaheuristic used to solve non-differentiable and non-linear optimizations. DE obtains an optimal solution by maintaining a population of candidate solutions and iteratively improving these solutions by applying genetic operators.

Similar to the Genetic Algorithm, Differential Evolution begins by randomly initializing a population and then generating new solutions using crossover and mutation operators, shown below. It uses a custom fitness function when deciding to replace previous solutions.

A pseudocode implementation for Differential Evolution is provided in Algorithm 2. We cycled through the selection, mutation, and crossover operations of Differential Evolution for 10 generations be-

Algorithm 2: Differential Evolution.						
Input : Population Size $N \in (5, 10)$,						
Dimension D , Scale Factor F ,						
Crossover Probability CR,						
Termination Criterion						
Output: Best individual						
1 Initialize the population with N random						
individuals in the search space;						
2 while Termination Criterion is not met do						
3 for each individual x_i in the population						
do						
4 Select three distinct individuals x_{r_1} ,						
x_{r_2} , and x_{r_3} from the population;						
5 Generate a trial vector v_i by mutating						
x_{r_1}, x_{r_2} , and x_{r_3} using the differential						
weight F;						
$v_i = x_{r_1} + F \times (x_{r_2} - x_{r_3}) (1)$						
6 Perform crossover between x_i and v_i						
to produce a trial individual u_i with						
the crossover probability CR;						
$u_{j,i} = \left\{ \begin{array}{c} v_{j,i}, & \text{if } p_{rand}(0,1) \leq CR \\ x_{j,i} & \text{else} \end{array} \right\} $ (2)						
$u_{j,i} = \left\{\begin{array}{c} v_{j,i}, & \text{If } p_{rand}(0,1) \leq CK \\ r_{i,i}, & \text{also} \end{array}\right\}$						
$\left(\begin{array}{c} x_{j,l} \\ \end{array}\right)$						
7 if the fitness of u_i is better than the						
fitness of x_i then						
8 Replace x_i with u_i in the						
population;						
9 end						
10 end						
11 end						
12 return the best individual in the final						
population;						

fore terminating the number of runs.

3.1.3 Particle Swarm Optimisation

Particle Swarm Optimization (PSO) is a populationbased metaheuristic algorithm inspired by the social behavior of bird flocking or fish schooling. It aims to find optimal solutions by simulating the movement and interaction of particles in a multidimensional search space. Like other metaheuristic algorithms, PSO begins with the initialization of particles and arbitrarily sets their position and velocity. Each particle represents a potential solution, and their positions and velocities are updated iteratively based on a fitness function and the global best solution found by the swarm. The summarized pseudocode of PSO is displayed in Algorithm 3. Algorithm 3: Particle Swarm Optimization.

Aigonullii 5. Farucie Swarin Opulliization.						
Input : Number of particles $N \in (5, 10)$,						
Max Iterations M, Termination						
Criterion						
Output: Global Best Fitness						
1 Initialize the particle's position with a						
uniformly distributed random vector:						
$x_i \sim U(b_{lo}, b_{up});$						
2 Initialize the particle's velocity:						
$v_i \sim U(- b_{up} - b_{lo} , b_{up} - b_{lo});$						
3 Calculate Global Best Fitness $f(g)$;						
4 for $i = 1$ to M do						
5 for $j = 1$ to N do						
6 Update the particle's position:						
$x_i \leftarrow x_i + v_i;$						
7 Update the particle's velocity: $v_i \leftarrow$						
$\omega v_i + c_1 r_1 (p_i - x_i) + c_2 r_2 (p_g - x_i);$						
8 Evaluate fitness $f(p_i)$;						
9 if $f(p_i) < f(g)$ then						
10 $f(g) = f(p_i)$						
10 $f(g) = f(p_i)$ 11 $x_n = x_{n+1}$						
12 end						
13 end						
14 end						

In Algorithm 3, $b_{lo} \& b_{up}$ are bounds on the range of values within which the initialization parameters will be initialized.

3.2 Models

3.2.1 Auto-Regressive Integrated Moving Average

The Auto-Regressive Integrated Moving Average (ARIMA) (Harvey, 1990) is a time series forecasting model that extends the autoregressive moving average (ARMA) model (Brockwell and Davis, 1996). Their advantage, is that they can reduce a non-stationary series into a stationary series and thus provide a broader scope of forecasting capabilities. An ARIMA model is composed of three components:

1. Auto-regression (AR) measures a variable's dependence on its past values, enabling predictions of future values. In ARIMA, the *p* hyperparameter represents this order and the number of past values used for current observations. A time series $\{x_i\}$ is said to be autoregressive of order *p* if:

$$x_i = \sum_{j=1}^p \alpha_j x_{i-j} + w_i \tag{3}$$

where w_i is the white noise and α_i are non-zero constant real coefficients.

- Integration (I) assimilates time series data, transforming non-stationary series into stationary ones through differencing current and previous values. The hyperparameter *d* denotes the magnitude of differencing needed for data stationarity.
- 3. Moving Average (MA) accounts for past error residuals' impact on the variable value. Like the AR component, it predicts current values using past error combinations. The q hyperparameter determines the number of lagged error terms for the prediction. A time series has a moving average of order q if:

$$x_i = w_i + \beta_1 w_{i-1} + \dots + \beta_q w_{i-q}$$
 (4)

where $\{w_i\}$ is the set of white noise and β_i are non-zero constant real coefficients.

3.2.2 Artificial Neural Network

Artificial Neural Network (ANN) is a computational model inspired by the human brain's neural circuits. A core part of Deep Learning, ANNs detect patterns, learn from historical data, and make informed decisions.

Neural networks consist of artificial neurons arranged in a multilayer graph. There are three types of layers: input, hidden, and output. Input data is processed through at least one hidden layer, and each neuron in the hidden layer learns patterns from inputs x_i (size n) and produces output h using Equation 5.

$$h = \rho(b_j + \sum_{i=1}^n w_i x_i) \tag{5}$$

In the equation above b_j and w_i represent the biases and weights from each input node respectively. The function ρ is the activation function designed to introduce nonlinearity and bound output values.

Training the neural network follows supervised learning, where biases b_j and weights w_i are adjusted to achieve the optimal output. During training, an error function f compares the ANN's output with the desired output for each data point in the training set. The errors are then corrected through Backpropagation (Kelley, 1960), a stochastic gradient descent algorithm. The initial weights are adjusted according to Equations 6 and 7 below:

$$w := w - \varepsilon_1 \frac{\partial f}{\partial w} \tag{6}$$

$$b := b - \varepsilon_2 \frac{\partial f}{\partial b} \tag{7}$$

3.2.3 Long Short-Term Memory

Long Short-Term Memory (LSTM) is a type of Recurrent Neural Network (RNN) that maintains shortterm memory over time by preserving activation patterns. Unlike standard feed-forward neural networks, LSTM's feedback connections allow it to handle data sequences, making it ideal for time series analysis (Hochreiter and Schmidhuber, 1997).

LSTM utilizes specialized memory cells that retain activation patterns across iterations. Each LSTM memory cell comprises four components: a cell, an input gate, a forget gate, and an output gate. The cell serves as the memory for the network. It retains essential information throughout the processing of the sequence. The Input Gate updates the cell. This process is done by passing the previously hidden layer (h_{t-1}) information (weights w_i and biases b_i) and current state x_t into a sigmoid function σ as outlined in the Equation 8.

$$i = \sigma(w_i[h_{t-1}, x_t] + b_i) \tag{8}$$

The Forget Gate is responsible for deciding which information is thrown away or retained. This function is very similar to the Input Gate and outlined in Equation 9 below.

$$f = \sigma(w_f[h_{t-1}, x_t] + b_f) \tag{9}$$

The Output Gate is responsible for determining the next hidden state and is important for predictions. The output function follows from the same functions described with the Input Gate and Forget Gate.

$$o = \sigma(w_o[h_{t-1}, x_t] + b_o) \tag{10}$$

3.2.4 Gated Recurrent Unit Networks

The Gated Recurrent Unit (GRU) is an RNN architecture that overcomes some limitations of LSTM while delivering comparable performance. GRUs excel at capturing long-term dependencies in sequential data.

GRUs are computationally less expensive and easier to train than LSTMs due to their simpler architecture. They merge the cell and hidden state, removing the need for a separate memory unit. GRUs also use gating mechanisms to control information flow within the network. The GRU relies on a series of gates similar to the LSTM. The Update gate determines how much of the previous hidden state to keep and how much of the new input to incorporate. It is computed as:

$$z_t = \sigma(W_z \cdot [h_{t-1}, x_t]) \tag{11}$$

where W_z is the weight matrix associated with the update gate, $h_t - 1$ is the previous-hidden state, x_t is the input at time step t and σ is the sigmoid activation

function. The Reset Gate determines how much of the previous hidden state to forget. It is computed as:

$$r_t = \sigma(W_r \cdot [h_{t-1}, x_t]) \tag{12}$$

where W_r is the weight matrix associated with the reset gate. The smaller the value of the reset gate r_t is, the more the state information is ignored. The Current Memory Content is calculated as a combination of the previous hidden state and the new input, controlled by the update gate:

$$\tilde{h}_t = \tanh(W \cdot [r_t \odot h_{t-1}, x_t]) \tag{13}$$

where *W* is the weight matrix and \odot denotes elementwise multiplication. The Hidden State at time step *t* is updated by considering the current memory content.

$$h_t = (1 - z_t) \odot h_{t-1} + z_t \odot \tilde{h}_t \tag{14}$$

where \odot denotes element-wise multiplication.

4 DATASET DESCRIPTION

We have created a dataset ¹ by scraping from the official website of Government of Canada (Canada and Change, 2023), by taking weather related data for the region of Ottawa from date 1st January 2010 to 31st December 2020. It has the following features: date, time (in 24 hours), temperature (in ° Celsius), dew point temperature (in ° Celsius), relative humidity (in %), wind speed (in kilometers/hours), visibility (in kilometers), pressure (in kilopascals) and precipitation amounts (in millimeters). It also had a few derived features like humidity index and wind chill, which we did not take into account to keep our list of features as independent as possible from each other. The compiled data set comprised 96,408 rows of data for 8 variables, where each row represents an hour.

5 PROPOSED APPROACH

This section describes the implementation of metaheuristic algorithms from Section 2 for time series forecasting using various models. Each model is trained on a training set to find optimal hyperparameters, evaluated by mean average percentage error (MAPE) on the test data.In preprocessing, missing data was handled. The precipitation amount column had significant missing data and was dropped. The temperature column had a small amount of missing data (0.03% of total data). Models forecasted 24 hours into the future based on every 3 hours of

¹Dataset link: https://doi.org/10.7910/DVN/PJISJU

data. The StandardScaler function from sklearn.preprocessing library (Pedregosa et al., 2011) was used for standardization. The dataset was split into train dataset (D_{train}), validation dataset (D_{val}), and test dataset (D_{test}). Train data was from Jan 1, 2010, to Dec 31, 2015; validation data from Jan 1, 2016, to Dec 31, 2016; and test data from Jan 1, 2017, to Dec 31, 2020.

5.1 Auto-Regressive Integrated Moving Average

We employed the ARIMA (p,d,q) model from statsmodels.tsa.arima.model, utilizing temperature as the sole feature due to its univariate nature. Mean squared error (MSE) served as the fitness function for metaheuristic algorithms such as GA, DE, & PSO. The hyperparameter search space for each algorithm was limited to (0,5) for p, (0,3) for d, and (0,5) for q, considering our machine's limitations. Differential Evolution yielded the best MAPE of 2.31.

5.2 Artificial Neural Networks, Long Short Term Memory, Gated Recurrent Networks

To ensure consistency among the deep learning models, we maintained a 3-layer architecture with varying neuron counts for input, GRU/LSTM layers, and output. GRU and LSTM models used 8 features from the previous three timesteps (3 hours) as input, with 36, 64, and 24 neurons for input, GRU/LSTM layers, and output, respectively. The ANN model had 24 input features, with 64, 36, and 24 neurons for input, hidden layer, and output, respectively.

Table 1: Best set of hyperparameters (in the order learning rate, batch size, and epochs, respectively) for ANN, LSTM, and GRU averaged over 5 runs.

Metaheuristics	Hyperparameters	ANN	LSTM	GRU
	Learning Rate	0.0001	0.0001	0.0001
GA	Batch Size	80	80	80
	Epochs	527	860	758
	Learning Rate	0.0005	0.75	0.075
DE	Batch Size	200	24	20
	Epochs	8	1000	200
	Learning Rate	0.1061	0.2964	0.4176
PSO	Batch Size	41	66	202
	Epochs	84	33	61

For the ANN model, the dataset shapes were: x_{train} : (52558, 24), y_{train} : (52558, 24), x_{val} : (8760, 24), y_{val} : (8760, 24), x_{test} : (35016, 24), and y_{test} : (35016, 24). For GRU and LSTM models, the dataset

shapes considered time steps: x_{train} : (53558, 3, 8) and similar shapes for other splits. All networks utilized the ReLU activation function & employed implemented metaheuristic algorithms to optimize batch size, epochs, and learning rates using Mean Squared Error as the loss metric. The best hyperparameter sets for each model are summarized in Table 1. MAPE plots were generated for each set of hyperparameters.

6 RESULTS AND DISCUSSION

We implemented the proposed metaheuristics-based optimal hyperparameters' selection, evaluating three deep learning models (ANN, GRU, LSTM) for algorithm suitability while maintaining consistent three-layer architecture. All values shown were averaged over five trials, and all figures displayed used standardized units. Additionally, we explored other models, including the machine learning model ARIMA. The paper's code can be found below.²

Table 2: MAPE comparison of different meta-heuristics for ANN, ARIMA, GRU, and LSTM averaged over 5 runs.

MAPE - Mean Absolute Percentage Error							
Meta-heuristics	ANN	ARIMA	GRU	LSTM			
Differential Evolution	1.15	2.31	1.75	1.65			
Particle Swarm (PSO)	1.95	2.85	1.86	1.98			
Genetic Algorithm (GA)	1.97	3.28	1.93	1.97			
Manual Selection	2.09	4.34	1.98	1.99			

We utilized Standard Scaler for improved convergence and stability during model training with seasonal data. Scaling prevents dominant features and enhances the models' learning effectiveness. Data preprocessing, including scaling and handling seasonal patterns, is crucial for boosting forecasting model performance. The deep learning model's input and output layers have different neuron counts based on requirements. GRU and LSTM use eight features from previous time steps, including the current one, leading to 36, 64, and 24 neurons in the input, neural network, and output layers, respectively. For the ANN model, features from three-hour time steps are concatenated, resulting in an input feature size of 24. Consequently, the input layer has 64 neurons, while the hidden and output layers contain 36 and 24 neurons, respectively. Mean Squared Error (MSE) is employed to minimize training loss. The experiments show that the ANN model optimized with Differential Evolution (DE) outperforms other models with different optimization algorithms. DE with

²Code link: https://github.com/pathikritsyam/ECTA

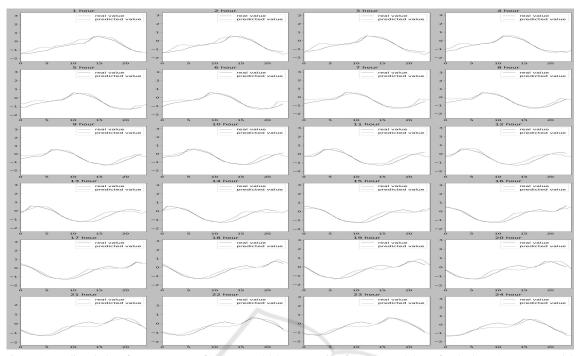


Figure 1: Predicted plots for temperature for the next 24 hours starting from the N-th hour for the best ANN DE Model.

ANN achieves the lowest Mean Absolute Percentage Error (MAPE) of 1.15, followed by DE with LSTM. DE consistently outperforms GA and PSO in terms of MAPE for each model, and performs superiorly across all models compared to GA and PSO. DE is

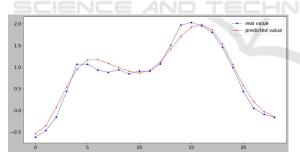


Figure 2: 24-hour ahead forecast plot for the best performing model.

chosen as the effective metaheuristic algorithm due to its efficient search space exploration and adaptability across generations. Its capability to handle continuous parameter spaces makes it well-suited for optimizing neural network hyperparameters. Nevertheless, the optimal optimization algorithm choice may vary depending on the dataset and task. The metaheuristic algorithms consistently outperform manual hyperparameter search. Additionally, deep learning models (ANN, GRU, LSTM) outperform ARIMA in forecasting accuracy. ARIMA's limitation is its inability to capture complex non-linear patterns in data, resulting in inferior performance. The results clearly show that Differential Evolution (DE) outperforms both Particle Swarm Optimization (PSO) and Genetic Algorithm (GA) in terms of Mean Absolute Percentage Error (MAPE) across different models used in the study. DE's superior performance can be attributed to several key factors. It effectively explores the search space and exploits promising regions for optimal solutions. The mutation operator introduces random perturbations to prevent early convergence. The crossover operator facilitates the exchange of promising features, speeding up the convergence process. The selection operator preserves the fittest individuals, enhancing the quality of solutions. PSO demonstrates good performance but falls slightly behind DE. It suffers from premature convergence, limiting its ability to reach the global optimum, which could be an explanation for its performance. GA, on the other hand, shows relatively poor performance compared to both DE and PSO. It could possibly be due to slow convergence, and the fixed encoding scheme may limit its ability to effectively search through the vast hyperparameter space if the solution requires a specific combination of hyperparameters. The findings indicate that deep learning models (ANN, GRU, LSTM) outperform the ARIMA model in forecasting accuracy.

Metaheuristic algorithms (DE, GA, PSO) consistently outperform manual hyperparameter search. Among the three, DE proves to be the most effective

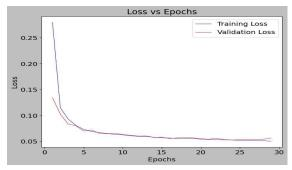


Figure 3: Training & Validation loss plots vs Epochs for the Best ANN DE Model.

algorithm, outperforming both GA and PSO.

7 CONCLUSION

This paper applies metaheuristic algorithms to optimize hyperparameters in deep learning models like Artificial Neural Networks, GRUs, LSTMs, and ARIMA for better performance. We find that Differential Evolution (DE) outperforms Genetic Algorithm (GA) and Particle Swarm Optimization (PSO) in short-term weather forecasting. DE's ability to explore and exploit the search space effectively leads to optimal solutions. While PSO performs well, it can suffer from premature convergence, and GA may have slow convergence and limitations for hyperparameter configurations. In the future, this approach can be extended to explore other evolutionary-based feature selections for various time series applications.

REFERENCES

- Brockwell, P. J. and Davis, R. A. (1996). Arma models. *Introduction to Time Series and Forecasting*, page 81–108.
- Bäck, T. and Schwefel, H.-P. (1993). An overview of evolutionary algorithms for parameter optimization. *Evolutionary Computation*, 1(1):1–23.
- Canada, E. and Change, C. (2023). Government of canada / gouvernement du canada.
- Harvey, A. C. (1990). Arima models. *Time Series and Statistics*, page 22–24.
- Hochreiter, S. and Schmidhuber, J. (1997). Long short-term memory. *Neural Computation*, 9(8):1735–1780.
- Jing, L., Gulcehre, C., Peurifoy, J., Shen, Y., Tegmark, M., Soljacic, M., and Bengio, Y. (2019). Gated orthogonal recurrent units: On learning to forget. *Neural Computation*, 31(4):765–783.
- Katoch, S., Chauhan, S. S., and Kumar, V. (2020). A review on genetic algorithm: Past, present, and future. *Multimedia Tools and Applications*, 80(5):8091–8126.

- Kelley, H. J. (1960). Gradient theory of optimal flight paths. *ARS Journal*, 30(10):947–954.
- Kennedy, J. and Eberhart, R. (1995). Particle swarm optimization. Proceedings of ICNN'95 - International Conference on Neural Networks, 4:1942–1948.
- Maclaurin, D., Duvenaud, D., and Adams, R. P. (2015). Gradient-based hyperparameter optimization through reversible learning.
- Man, K., Tang, K., and Kwong, S. (1996). Genetic algorithms: Concepts and applications [in engineering design]. *IEEE Transactions on Industrial Electronics*, 43(5):519–534.
- Masum, M., Shahriar, H., Haddad, H., Faruk, M. J., Valero, M., Khan, M. A., Rahman, M. A., Adnan, M. I., Cuzzocrea, A., and Wu, F. (2021). Bayesian hyperparameter optimization for deep neural network-based network intrusion detection. 2021 IEEE International Conference on Big Data (Big Data).
- Nematzadeh, S., Kiani, F., Torkamanian-Afshar, M., and Aydin, N. (2022). Tuning hyperparameters of machine learning algorithms and deep neural networks using metaheuristics: A bioinformatics study on biomedical and biological cases. *Computational Biology and Chemistry*, 97:107619.
- Orive, D., Sorrosal, G., Borges, C., Martin, C., and Alonso-Vicario, A. (2014). Evolutionary algorithms for hyperparameter tuning on neural networks models. 26th European Modeling and Simulation Symposium, EMSS 2014, pages 402–409.
- Pedregosa, F., Varoquaux, G., Gramfort, A., Michel, V., Thirion, B., Grisel, O., Blondel, M., Prettenhofer, P., Weiss, R., Dubourg, V., et al. (2011). Scikitlearn: Machine learning in python. *Journal of machine learning research*, 12(Oct):2825–2830.
- Radzi, S. F., Karim, M. K., Saripan, M. I., Rahman, M. A., Isa, I. N., and Ibahim, M. J. (2021). Hyperparameter tuning and pipeline optimization via grid search method and tree-based automl in breast cancer prediction. *Journal of Personalized Medicine*, 11(10):978.
- Shekar, B. H. and Dagnew, G. (2019). Grid search-based hyperparameter tuning and classification of microarray cancer data. In 2019 Second International Conference on Advanced Computational and Communication Paradigms (ICACCP), pages 1–8.
- Storn, R. and Price, K. (1997). Differential evolution a simple and efficient heuristic for global optimization over continuous spaces - journal of global optimization.
- Wang, S., Ma, C., Xu, Y., Wang, J., and Wu, W. (2022). A hyperparameter optimization algorithm for the lstm temperature prediction model in data center. *Scientific Programming*, 2022:1–13.