# textPrep: A Text Preprocessing Toolkit for Topic Modeling on Social Media Data

## Rob Churchill and Lisa Singh

Georgetown University, U.S.A.

Keywords: Text Preprocessing, Topic Modeling, Data Science, Social Media, textPrep.

Abstract:

With the rapid growth of social media in recent years, there has been considerable effort toward understanding the topics of online discussions. Unfortunately, state of the art topic models tend to perform poorly on this new form of data, due to their noisy and unstructured nature. There has been a lot of research focused on improving topic modeling algorithms, but very little focused on improving the quality of the data that goes into the algorithms. In this paper, we formalize the notion of preprocessing configurations and propose a standardized, modular toolkit and pipeline for performing preprocessing on social media texts for use in topic models. We perform topic modeling on three different social media data sets and in the process show the importance of preprocessing and the usefulness of our preprocessing pipeline when dealing with different social media data. We release our preprocessing toolkit code (textPrep) in a python package for others to use for advancing research on data mining and machine learning on social media text data.

## 1 INTRODUCTION

With over 500 million tweets (InternetLiveStats, 2021), over 300 million Facebook Stories, and 500 million Instagram stories daily (Noyes, 2020), social media represents a large stream of new data creation. Even smaller social media sites like Reddit sees billions of posts and comments every year (Foundation, 2021). People are publicly sharing their thoughts and opinions on different topics of interest. Unfortunately, it is challenging to determine the topics of these public posts because of high levels of noise, varying grammatical structures, and short document lengths.

Figure 1 shows examples of topics identified from tweets by state of the art topic models during the 2016 US Presidential election. When the entire tweet is used as input into a topic modeling algorithm (the first three word clouds in Figure 1), we see that the topics contain stopwords, hashtags, user handles, plural words, and even misspellings. The last word cloud (bottom right) uses preprocessed tweets and does not contain the same amount of noise. We can determine that it is about Trump refusing to release his tax returns. While a great deal of effort has been spent creating topic models with social media data in mind, little attention has been paid to the impact of preprocessing decisions made prior to generating topic models.

Researchers have found that many traditional state

of the art topic models perform poorly when little or no preprocessing occurs. Some topic models miss topics entirely. Others find topics, but the topics are often polluted with a large number of noise words (Churchill et al., 2018). To further exacerbate the situation, even though there are vast semantic differences in the types of data topic models are used on, research papers do not preprocess data consistently, and sometimes fail to say whether they do at all. This gives the impression that preprocessing does not matter for topic modeling. Or at a minimum, the choice of preprocessing does not matter.

This paper investigates the role of preprocessing, specifically for identifying high quality topics. Given a document collection  $\mathcal{D}$ , for each document  $D_i$  in  $\mathcal{D}$ , we tokenize  $D_i$  on whitespace to get a series of n tokens  $D_i = \{d_1, d_2, \dots, d_n\}$ . Tokens may be terms, punctuation, numbers, web addresses, emojis, etc. We ask two questions. First, which tokens should be removed prior to topic model creation? Second, how can we determine if we have done a good job preprocessing? To help systematically conduct preprocessing and assess the effectiveness of different preprocessing decisions, we present textPrep, a toolkit for preprocessing text data. Second, to demonstrate its value and the importance of preprocessing, we identify preprocessing rules and arrange these rules into preprocessing configurations that generate different data sets for use by topic modeling algorithms.

We find that preprocessing has significant effects

on topic model performance, but that models and data sets are not equally affected by the same amounts and types of preprocessing. Some models and data sets are more positively affected than others, and in some cases, preprocessing can hurt model performance. In general, for our case studies, doing more thorough preprocessing helps model performance far more than it hurts. Finally, we find that while certain preprocessing methods can appear to produce similar quality data sets, the quality of topics that are generated on these data sets can diverge quickly for less apt configurations. Our hope is that by building an easy to use toolkit and demonstrating the impact of certain preprocessing rules and configurations on the quality of topics generated by state of the art topic modeling algorithms on noisy social media data sets, more data scientists and researchers will add preprocessing analysis to their topic modeling pipeline, thereby enhancing their understanding of the role played by preprocessing.




Figure 1: Topic Word Clouds.

The Contributions of this Paper are as Follows: 1) we make available a Python package for topic model preprocessing that gives users the ability to easily customize preprocessing configurations 2) we define and formalize a preprocessing taxonomy that combines useful preprocessing rules and configurations, 3) we propose a simple preprocessing methodology that applies configurations of rules to document tokens to generate better quality data sets that can be used by topic modeling algorithms, 4) we conduct extensive empirical case studies of preprocessing configurations on three large social media data sets, and evaluate the data quality and topic quality of each configuration using three different topic models, and 5) we summarize our findings through a set of best practices that will help those less familiar with topic modeling determine which approaches to use with which algorithms.

## 2 RELATED LITERATURE

**Preprocessing.** In the early 2000s, there were a handful of papers related to data preprocessing from the database community that focused on enabling users to better understand the quality of their data set (Vassiliadis et al., 2000; Raman and Hellerstein, 2001), and describing data quality issues focused on storage and pruning (Rahm and Do, 2000; Knoblock et al., 2003). More recently, researchers have shown the impact of preprocessing on text classification (Srividhya and Anitha, 2010; ?). Allahyari et al. mention text preprocessing in their survey of text mining, but do not evaluate any methods (Allahyari et al., 2017). Our work considers a much larger set of preprocessing approaches and focuses on an unsupervised topic modeling task as opposed to a supervised text classification task. Denny and Spirling analyze the effects of preprocessing political text data sets on multiple different text classification tasks, including topic modeling (Denny and Spirling, 2018). However, they only analyze the effects on Latent Dirichlet Allocation (LDA), and the data sets that they use are smaller than our study, with 2000 documents being the largest data set size in their study. The authors main goal is to analyze the difference between supervised and unsupervised learning on political texts.

In the only other paper related to preprocessing and topic model performance, Schofield et al. analyze the effectiveness of removing stopwords from data sets before performing topic modeling (Schofield et al., 2017). They find that stopword removal is very helpful to topic model performance. This approach is informative but only assesses one preprocessing rule and uses speech and newspaper text, not social media text. Our work extends this literature by providing an in-depth analysis of different preprocessing configurations on topic quality in noisy, shorter data sets.

**Topic Models.** There are many types of topic models ranging from generative to graph-based, unsupervised, semi-supervised, and supervised. In this paper, we focus on the most widely used type, the unsupervised generative topic model.

The most prevalent topic model in the unsupervised generative class of models is Latent Dirichlet Allocation (Blei et al., 2003). LDA has inspired the vast majority of generative models since its inception. It uses a bag-of-words model, with the goal of finding the parameters of the topic/term distribution that maximizes the likelihood of documents in the data set over k topics. LDA has inspired the vast majority of other generative models, including HDP (Teh et al., 2006), DTM (Blei and Lafferty, 2006), CTM (Lafferty and Blei, 2006), Twitter-LDA (Zhao et al., 2011), Author-

less Topic Models (Thompson and Mimno, 2018), and Topics over Time (Wang and McCallum, 2006).

Another model, Dirichlet Multinomial Model (DMM) (Nigam et al., 2000), also known as the mixture of unigrams model, was conceived before LDA and differs in one main aspect. Whereas LDA works under the assumption that every document is generated from a distribution of topics, DMM is simpler; it assumes that each document is generated from a single topic. While LDA's ability to generate documents from a mixture of topics is superior for most traditional types of documents such as books, research papers, and newspaper articles, the simplicity of DMM's generation makes it well-suited for use in social media posts, which are much smaller and therefore more likely to truly be generated from a single topic. DMM was improved, optimized, and brought back to life by Yin and Wang in 2014 (Yin and Wang, 2014).

More recently, language models have been incorporated into topic models in an attempt to make them more coherent. Word embedding vectors, such as word2vec (Mikolov et al., 2013), are the most prevalent language model to be incorporated. In models such as lda2vec (Moody, 2016), GPUDMM and GPUPDMM (Li et al., 2016), ETM (Qiang et al., 2016), WELDA (Bunk and Krestel, 2018), ETM (Dieng et al., 2019a), and D-ETM (Dieng et al., 2019b), the language model does not replace the topic model so much as it augments the topic model. As their names indicate, GPUDMM and GPUPDMM are derived from DMM, holding on to the assumption that documents are generated from a single topic. GPUDMM uses word embeddings in a unique way. In LDA and DMM, when a word is sampled from a document, its frequency is incremented in the topic/term distribution for the topic that was drawn for its document. In GPUDMM (and GPUPDMM), when a word is sampled, not only is its frequency incremented, the frequencies of those words closest to it in the embedding space are incremented as well. This creates a "rising tide lifts all boats" effect, raising the likelihood of words similar to the sampled word, and the coherence of topics.

In our study, we use LDA (Blei et al., 2003), DMM (Yin and Wang, 2014), and GPUDMM (Li et al., 2016). These three were selected because they represent the different generative approaches well. LDA is the traditional, ubiquitous topic model, DMM represents a social media-tailored approach, and GPUDMM represents the newer wordembedding aided methods.

## 3 textPrep: PYTHON PREPROCESSING TOOLKIT

To encourage more consistent preprocessing for topic models, we have created a Python preprocessing toolkit for Topic Modeling (textPrep). The toolkit includes each preprocessing rule we use to create our configurations, as well as a streamlined pipeline for creating other configurations. The toolkit takes advantage of other standard text processing libraries, including NLTK (Bird et al., 2009), and Gensim (Řehůřek and Sojka, 2010). The rules can be easily added to configurations, or used standalone on a single document or a whole data set. Furthermore, because rule modules are designed to be used on a single document, they are ready out of the box for use in preprocessing text using PySpark pipelines.

The preprocessing pipeline is designed in a modular way that allows for others to add their own preprocessing rules and use them in place of or alongside the rules that are provided by default. The only requirement for a rule to be compatible with the pipeline is that a rule must be passed a document in the form of a list of strings, and return a document in the form of a list of strings. This format allows for pipelines, which also are passed and return a document in the same form, to be stacked, allowing one to connect multiple small pipelines in testing environments, and combine them into a larger pipeline for production environments or final stage experiments.

In addition to the preprocessing pipeline, textPrep includes data quality metrics that we use to evaluate data and topics in this paper. They include vocabulary size (unique tokens), total tokens, token frequency, average token frequency, average document length, average stopwords per document, and token cofrequency. These data quality metrics are useful when deciding on the preprocessing configuration for a given data set or experiment. It is important to balance data quality metrics. High average token frequency only matters if there is still a considerably high vocabulary size – we do not want a data set with a small number of very frequent unique tokens, nor do we want a data set with a million very infrequent unique tokens. Attaining better data quality can save time and resources before ever running topic models.

<sup>&</sup>lt;sup>1</sup>textPrep can be found at https://github.com/GU-DataLab/topic-modeling-textPrep

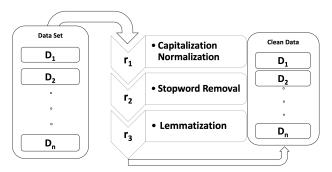


Figure 2: The Preprocessing Pipeline.

## 4 PREPROCESSING CLASSES AND RULES

A preprocessing rule,  $r_\ell$ , is an operation that changes or removes a token. We apply a configuration of rules  $C_k = r_1, r_2, \ldots, r_k$  to the set of n tokens in  $D_i$  to generate  $D_i'$ . As an example, a punctuation removal rule would return a document with all punctuation characters removed from each token. When the rules in C are applied to each document in  $\mathcal{D}$ , the result is a modified document collection  $\mathcal{D}'$  (see Figure 2). A topic model  $\mathcal{M}$  generates a set of m topics  $T = \{t_j | 1 < j < m\}$  that represent the themes present in  $\mathcal{D}$ . Each document,  $D_i'$ , will be used by  $\mathcal{M}$  to generate topics T. In our case studies, we will use different preprocessing configurations to show the importance of good preprocessing when performing topic modeling on social media data.

We divide sixteen different preprocessing rules into four different preprocessing classes: elementary pattern-based preprocessing, dictionary-based preprocessing, natural language preprocessing, and statistical preprocessing. Table 1 presents the preprocessing rules (Rule), an explanation of each rule (Rule Description), and also gives a simple example of how each preprocessing rule works.

Elementary Pattern-based Preprocessing: focuses on reducing the number of tokens (e.g. punctuation removal) and the variation (e.g. capitalization normalization) in tokens by searching for known patterns in tokens that may indicate noise in the context of topic identification. It also includes rules that join existing tokens to improve the semantic quality of the token (e.g. n-gram creation). Typically, these rules are implemented using regular expressions. Two rules - the hashtag removal and the user removal rules - within the elementary pattern-based preprocessing category are specific to Twitter data sets since both have special meanings on that platform. The rules in this category tend to be the basic, standard ones that researchers

generally apply.

Dictionary-based Preprocessing: focuses on using a predefined dictionary (typically manually created) to remove tokens (e.g. stopword removal), standardize tokens (e.g. synonym matching), or maintain tokens (whitelist cleaning). Typically, these rules are looking for tokens that match words/phrases in their dictionaries.

Natural Language Preprocessing: leverages NLP techniques to normalize or remove language tokens. These techniques tend to reduce the size of the token space by understanding the linguistic similarities and differences of tokens in each document. Within this class of preprocessing, we consider three rules: lemmatization, stemming, and part of speech (POS) removal. Lemmatization identifies linguistic roots of tokens and translates each token to that root. In order to accomplish this, algorithms consider the context and POS of the token. Stemming considers only a single token at a time (ignoring its context) and removes inflections to obtain the root form of the token. Finally, POS removal uses NLP to narrow down our vocabulary to certain parts of speech, e.g. only maintaining nouns.

Statistical Preprocessing: computes statistics about tokens using information about the entire collection to determine tokens that should be maintained or removed. In this class of preprocessing, we consider two rules: collection term frequency cleaning and TF-IDF cleaning. Collection term frequency cleaning refers to removing terms that have a particularly low frequency in a data set (minimum DF), or a particularly high one (maximum DF). TF-IDF (Term-Frequency, Inverse Document Frequency) looks at term relevance in a collection and removes tokens with a low relevance.

Defining this preprocessing taxonomy provides us with a second way to interpret the collection of rules that are most and least beneficial for topic modeling preprocessing.

Table 1: Preprocessing Rules.

Rule	Rule Description	Example Tokens	
Elementary Pattern-based Preprocessing			
URL Removal	Removal of tokens containing URLs	Removed Token: http://aaa.com/index.html	
Capitalization Normalization	Make all tokens lowercase or uppercase	Original Token: Tree Final Token: tree	
Punctuation Removal	Removal of all tokens that are punctuation	Removed Token: !	
Hashtag Removal	Removal of tokens beginning with the hashtag (#) sign	Removed Token: #ilovechocolate	
User Removal	Removal of tokens beginning with the @ sign	Removed Token: @hillary	
Malformed Word Removal	Removal of tokens accidentally created because of other rules	Removed Token: http	
N-gram Creation	N tokens are joined together to form a new token	Original: i love cats Bigrams: {i love}, {love cats}	
Dictionary-based Preprocessing			
Stopword Removal	Removal of common words that do not add content value	Removed Token: the, is, am	
Emoji Removal	Removal of emoji and emoticon tokens	Removed Token: :)	
Synonym Matching	Replace tokens that match a synonym in a given dictionary	Synonym: obama=barack obama= barack	
Whitelist Cleaning	Retain only tokens that appear on a pre-created list	Whitelist: ['covid', 'masks', 'vaccine', 'pandemic']	
Natural Language Preprocessing			
Lemmatization	Shorten a token down to its lemma using NLP	Original Token: better, Final Token: good	
Stemming	Shorten a token down to its base by removal of suffixes	Original Token: giving, Final Token: giv	
Part of Speech (POS) Removal	Removal of tokens that are tagged as a certain part of speech	Remove all adjectives	
Statistical Preprocessing			
Collection Term Frequency Cleaning	Removal of tokens with a low frequency count in the data set	Remove tokens that appear less than α times	
TF-IDF Cleaning	Removal of tokens with a low TF-IDF score	Remove tokens with a TF-IDF score below β	

## **5 EMPIRICAL ANALYSIS**

This section presents case studies that use our preprocessing toolkit to assess the value of preprocessing for topic modeling.

### 5.1 Data Sets

For our empirical evaluation, we analyze three data sets from different social media sites: Twitter, Reddit, and Hacker News. By using three different platforms, we can better understand how similar preprocessing rules are across social media sources. This analysis focuses on English post content.

The first data set, collected from Twitter between October 2020 and February 2021, contains tweets about the Covid-19 pandemic. Tweets were collected using the Twitter API, using 26 unique hashtags referring to Covid-19. The hashtags used to collect the data set were the English hashtags used by Singh et al. (Singh et al., 2020). This data set contains over 500,000 tweets.

The second data set, collected from Reddit, contains posts about the 2020 United States Presidential Election. This data set was collected using the pushshift.io library (Pushshift.io, 2021). Reddit posts were collected from subreddits related to U.S. politics and the election from September to election day on the first week of November 2020. This data set has over 1 million posts.

The third data set contains comments collected from the Hacker News platform (Moody, 2016). Hacker News is a technology and entrepreneurship news site that allows users to comment and discuss articles. Collected by Moody for testing Ida2vec (Moody, 2016), comments were only col-

lected if the article had more than ten comments, and if the commenter had made more than ten comments in total. Overall, there are over 1.1 million articles and comments. The properties of each data set are shown in Table 2.

## 5.2 Preprocessing Configurations and Baselines

To demonstrate the functionality of textPrep, we create a set of preprocessing configurations and compare the similarities and differences in the resultant vocabulary set. We choose a lightweight and heavyweight configuration for each data set, and compare each to two baseline preprocessing configurations. The first baseline consists only of tokenization and punctuation removal. This is the bare minimum that one can do to prepare data for topic modeling. The second baseline is a common set of rules used to prepare data for topic modeling, as used in the python library SciKit Learn (Buitinck et al., 2013). It entails tokenization, punctuation removal, capitalization normalization, stopword removal, and the removal of tokens that appear in less than five documents.<sup>2</sup> Our lightweight configuration consists of the following rules: 1. URL removal, 2. Punctuation removal, 3. Capitalization normalization, 4. Stopword removal.

The difference between the lightweight configuration and the second baseline is that we drop frequency thresholding and introduce of URL removal. The heavyweight configuration consists of all of the rules in the lightweight configuration, plus: 1. Short word removal, 2. Lemmatization, 3. N-gram creation.

<sup>&</sup>lt;sup>2</sup>The minimum number of documents varies by author, but usually lies between 2 and 10.

Table 2: Data Set Properties.

Data Set	# Docs	# Tokens	Tokens/Doc	Stopwords/Doc	Unique Tokens	Token Frequency
Hacker News	1,165,421	80,604,631	69.16	28.95	1,613,253	49.96
Reddit	1,022,481	28,947,427	28.31	11.54	296,132	97.75
Twitter	565,182	12,826,812	22.70	6.46	558,189	22.98

For n-gram creation, we used a minimum frequency of 512 for n-grams to replace their component words. To choose the threshold for n-gram creation, we tested values ranging from 64 to 1024 (powers of 2), and found that 512 offered the best balance between speed and number of n-grams created. If the threshold is set too low, it will take too long to create n-grams and too many n-grams will be created. If the threshold is set too high, few or no n-grams will be created. Both configurations for the Twitter data set, which we consider to be a special case, also include hashtag removal.

#### **5.3** Evaluation Methods

Given that the goal of our experiments is to evaluate the effects of preprocessing on topic models and on data quality, we separate our evaluation into intrinsic and extrinsic methods. The intrinsic evaluations are meant to directly assess data quality, and the extrinsic evaluation entails evaluating the effects of preprocessing through the downstream task of topic modeling.

Intrinsic Evaluation Methods: Our primary approach for evaluating data quality is by counting the number of tokens that are removed by preprocessing. Comparing the size of the vocabulary before and after applying certain preprocessing rules can show the relative impact that these rules have on data quality. Since all configurations except for the first baseline remove stopwords, the number of stopwords per document drops to zero for those configurations. We calculate the average frequency of individual tokens before and after certain preprocessing steps. A higher average frequency of tokens indicates that preprocessing rules are successfully removing noisy or less frequent tokens without having to use a minimum frequency threshold such as in baseline 2. Furthermore, smaller vocabularies coupled with higher average token frequency make for better topic modeling conditions. A smaller vocabulary (filled with good content words) means that less memory is required to train a topic model. Topic models also have fewer words to choose from, meaning that they will be less likely to make mistakes. A higher average token frequency means that relationships between words can be more easily reinforced in the topic-word distribution, leading to more accurate and coherent topics.

Extrinsic Evaluation Methods: We use the

downstream task of topic modeling to evaluate the effect of preprocessing on data quality. We use LDA (Blei et al., 2003),<sup>3</sup> DMM (Yin and Wang, 2014), and GPUDMM (Li et al., 2016).<sup>4</sup> These three topic models represent different approaches to generative topic modeling, as discussed in Section 2. In order to evaluate the quality of topic modeling results, we use topic coherence and topic diversity.

Topic coherence, or a model's ability to produce easily interpreted topics, can be computed using normalized pointwise mutual information (NPMI) (Lau et al., 2014). NPMI uses word co-occurrences to capture how closely related two words are. Many recent topic modeling papers have employed NPMI or one of its variants to assess the coherence of their models (Dieng et al., 2019a; Dieng et al., 2019b; Qiang et al., 2016; Quan et al., 2015; Li et al., 2016). For a pair of tokens (x,y), we define the probability of them appearing together in a document as P(x,y). We use this probability to compute the NPMI of a topic  $t \in T$  as follows:

$$NPMI(t) = \frac{\sum_{x,y \in t} \frac{\log(\frac{P(x,y)}{P(x)P(y)})}{-\log(P(x,y))}}{\binom{|t|}{2}} \tag{1}$$

Higher mutual information between pairs of words in a topic is reflected in a higher NPMI score for the topic. A high NPMI indicates high topic coherence.

The interpretability of topics is a moot point if a topic model discovers the same coherent topic over and over again. To detect redundancy in topic models, we employ topic diversity. Topic diversity is the fraction of unique words in the top 20 words of all topics in a topic set (Dieng et al., 2019b; Churchill and Singh, 2020). High topic diversity indicates that a model was successful in finding unique topics, while low diversity indicates that a model found a small number of topics multiple times.

## 5.4 Reddit Case Study

Table 3 shows the data quality statistics for each configuration on the Reddit data set. The 'Avg. Freq.'

<sup>&</sup>lt;sup>3</sup>specifically the Mallet implementation of LDA (Mc-Callum, 2002)

<sup>&</sup>lt;sup>4</sup>the implementations from the Short Text Topic Model survey (Qiang et al., 2019)

Table 3: Data Quality Statistics for each preprocessing configuration on the Reddit data set.

Configuration	# Tokens	Unique Tokens	Avg. Freq.
Baseline 1	28,947,427	296,132	97.75
Baseline 2	15,267,929	246,307	61.99
Lightweight	14,053,743	51,399	273.42
Heavyweight	11,776,937	326,874	36.02

column shows the average frequency of a token in the data set after being preprocessed using the configuration. The Reddit data quality shows that the configuration with the smallest vocabulary is the lightweight configuration. This seems counter-intuitive at first, because the heavyweight configuration includes the entire lightweight configuration, and the heavyweight configuration has over two million fewer tokens in total than the lightweight configuration.

The difference is n-gram creation. N-gram creation is one of the few preprocessing rules that adds unique tokens instead of removing them. While it may reduce the total number of tokens even further by combining multiple tokens into one, this process also adds a unique token for each n-gram that it creates. N-grams can help identify very valuable content, but they are not always a good thing. Given that most topic models excel when there is a smaller vocabulary and word co-occurrences are less sparse, creating so many n-grams may negatively impact topic model performance in the end.

In order to determine if the heavyweight configuration is negatively affected by the introduction of so many n-grams, we turn to topic quality metrics. Figure 3 shows the performance of each model on each configuration. Topic coherence is plotted on the y-axis, and topic diversity is plotted on the x-axis. LDA is represented by circles, DMM is rep-

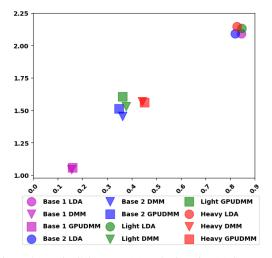


Figure 3: Topic Coherence (y) and Diversity (x) Scores on the Reddit Data Set.

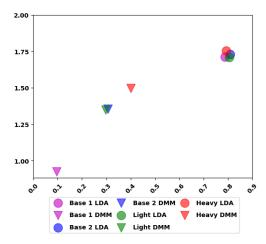


Figure 4: Topic Coherence (y) and Diversity (x) Scores on the Hacker News Data Set.

resented by triangles, and GPUDMM is represented by squares. Baseline 1 is colored purple, baseline 2 is blue, lightweight is green, and heavyweight is red. We see that the heavyweight configuration does not necessarily give worse topics than the lightweight configuration. In LDA and DMM, heavyweight gets a slightly higher topic coherence than lightweight and baseline 2. In GPUDMM, lightweight wins on coherence, but gets a lower diversity than heavyweight. Another important point that we see in Figure 3 is that preprocessing can effect models differently. In LDA, which earns the best coherence and diversity scores, baseline 1 is competitive with the rest of the configurations. However, in DMM and GPUDMM, using more thorough preprocessing configurations is important, and lifts coherence by 45-57%, and diversity by 4-30%.

#### 5.5 Hacker News Case Study

Table 4 shows the data quality statistics for each configuration on the Hacker News data set. Hacker News, despite having only about 140,000 more documents than the Reddit data set, has over 80 million tokens, making documents over 69 tokens on average. This difference in initial data size leads to different results in data quality after configurations are applied. The heavyweight configuration can only reduce the total number of tokens to 34 million, still over five million more tokens than the unprocessed Reddit data set. Second, the lightweight configuration fails to significantly lower the number of unique tokens compared to baseline 2. In fact, the two configurations lead to nearly identical data quality statistics.

Figure 4 shows the topic coherence and diversity scores for LDA and DMM on each preprocessing configuration. GPUDMM is not shown because,

Table 4: Data Quality Statistics for each preprocessing configuration on the Hacker News data set.

Configuration	# Tokens	Unique Tokens	Avg. Freq.
Baseline 1	80,604,631	1,613,253	49.96
Baseline 2	39,943,951	135,754	294.24
Lightweight	39,991,122	134,609	297.09
Heavyweight	34,374,771	1,196,609	28.72

Table 5: Data Quality Statistics for each preprocessing configuration on the Twitter data set.

Configuration	# Tokens	Unique Tokens	Avg. Freq.
Baseline 1	12,826,812	558,189	22.98
Baseline 2	7,983,422	505,170	15.80
Lightweight	7,270,421	62,879	115.63
Heavyweight	6,323,070	337,741	18.72

as a word embedding aided model that relies heavily on memory, it failed to complete on a server with 77GB of memory due to the size of the Hacker News data set. Focusing in on the baseline 2 and lightweight configurations, Figure 4 shows us that the lightweight configuration edges out baseline 2 for LDA and DMM, while the heavyweight configuration performs the best overall. The reversal of the lightweight and baseline 2 configurations on the Hacker News data set is another mark of how different it is from the Reddit and Twitter data sets. As we saw in the Reddit data set, and as we will see in the Twitter data set, the lightweight configuration beats out baseline 2 on these noisier data sets that consist of smaller documents and more URLs.

## 5.6 Twitter Case Study

Table 5 shows the data quality statistics for each configuration on the Twitter data set. Similarly to the Reddit data quality, we see that the lightweight configuration produces a far smaller vocabulary and a far higher average token frequency than any other configuration. Again, the heavyweight configuration produces the least number of total tokens, but a large vocabulary (although not as large as in Hacker News). Figure 5 shows the topic coherence and diversity scores for each topic model and configuration combination. We see similar results to those of Reddit, indicating that they have similar characteristics relative to Hacker News. However, in the Twitter data set, there is a clear benefit to thorough preprocessing for every model including LDA. Every configuration improves over baseline 1 in terms of coherence for LDA and both metrics for DMM and GPUDMM.

In order to show the flexibility of the preprocessing pipeline, we delved deeper into configurations for the Twitter data set. What if we could reduce the size of the vocabulary to a number similar to that of the

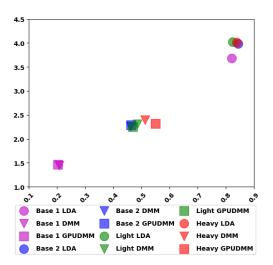


Figure 5: Topic Coherence (y) and Diversity (x) Scores on the Twitter Data Set.

Table 6: Data Quality Statistics for TF-IDF configurations on the Twitter data set.

Configuration	# Tokens	Unique Tokens	Avg. Freq.
Heavyweight	6,323,070	337,741	18.72
TF-IDF 10	5,143,060	7,292	705.30
TF-IDF 1	5,756,844	29,101	197.82
TF-IDF 0.5	5,885,067	46,091	127.68
TF-IDF 0.25	5,968001	64,950	91.88

lightweight configuration, or even more? In order to do this, we add to the heavyweight configuration a TF-IDF rule. The preprocessing pipeline's stacking ability allows us to stack another pipeline containing a TF-IDF rule without having to put the data through the rest of the pipeline, so we can quickly iterate through different thresholds for TF-IDF to get the data qualities that we desire. We tried using a TF-IDF

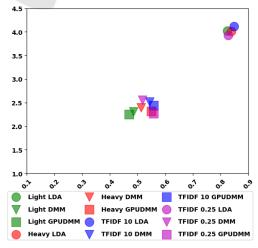


Figure 6: Topic Coherence (y) and Diversity (x) Scores on Twitter Data Set, using TF-IDF rule.

rule with a threshold of 10, 1, 0.5, and 0.25.

Table 6 shows the data quality metrics of each of these configurations compared to the original heavyweight configuration. The thresholds of 10, 1, and 0.5 were all too high, and produced very small vocabularies compared to the lightweight configuration. However, the threshold of 0.25 produced a vocabulary that is similar to that of the lightweight. The total number of tokens is similar for thresholds between 1 and 0.25, so the real difference in data quality exists between threshold 10 and the rest. We can see that while the threshold of 0.25 produces a similar size vocabulary to the lightweight configuration, its average token frequency is about 20% lower. With the preprocessing pipeline, we were able to quickly tailor the data qualities to our desired levels, allowing us to get to topic modeling faster.

Figure 6 shows the results when using the TF-IDF thresholds of 10 and 0.25, compared to the lightweight and heavyweight configurations. In the case of LDA, the TF-IDF threshold of 10 produced better coherence and diversity than the rest of the configurations. Only DMM sees a better topic coherence for the threshold of 0.25. Every model benefits most in terms of diversity when the threshold is set to 10. In this case, having the lowest number of total tokens, smallest vocabulary, and highest average token frequency resulted in the best topics.

# 6 DISCUSSION AND BEST PRACTICES

After seeing the effects of preprocessing on three unique social media data sets, it is safe to say that preprocessing is necessary, but what is the best configuration? Due to the vast differences in social media platforms in terms of data quality, we do not believe that there is truly one best configuration. Data sets can be preprocessed with a set of safe preprocessing rules, but there might be a better configuration out there that offers some significant improvements in model performance. As we saw in the Twitter Case Study, the best configuration might not be one of a few likely choices. In comparing the Hacker News data set to the Reddit and Twitter data sets, we found that what is best for one data set is not necessarily the best for the next data set. However, if we need select a "general purpose" model, LDA typically performs better than DMM and GPUDMM. This is surprising given that the latter two models should in theory be better suited for short texts.

With the textPrep preprocessing pipeline, it is much easier to quickly iterate through preprocessing

configurations, assess data quality, and produce better topics. To begin the process of finding a good preprocessing configuration, we recommend an iterative strategy that begins with a configuration similar to the lightweight configuration and stacks or removes one rule at a time until the data quality and vocabulary seems reasonable. The ability to filter by token frequency as in baseline 2 is built into the pipeline, as well as all of the rules that we used in these experiments. textPrep also allows for easy integration of new rules as new social media platforms with new types of text post content emerge.

## 7 CONCLUSIONS

In this paper, we present textPrep, a text preprocessing toolkit for topic modeling, and demonstrate the value of good preprocessing in topic modeling. We define preprocessing rules and aggregate them into preprocessing configurations that generate different data sets for use in topic models. We add preprocessing analysis to the topic modeling pipeline by providing easy to use data quality metrics in textPrep. Through three case studies on different social media data sets, we show the value of the textPrep preprocessing pipeline and its usefulness in quickly customizing and iterating through preprocessing configurations to get the best data quality possible for building topic modelings. We make this toolkit available to other researchers as an attempt to begin standardizing and elevating the importance of preprocessing for different text mining tasks. We hope that this encourages the data science community to share preprocessing configurations in their experimental results so that experiments can be replicated, and we can better understand the variability in data preparation for different data mining and machine learning tasks.

## **ACKNOWLEDGEMENTS**

This work was supported by the National Science Foundation grant numbers #1934925 and #1934494, and by the Massive Data Institute (MDI) at Georgetown University. We would like to thank our funders.

## **REFERENCES**

Allahyari, M., Pouriyeh, S., Assefi, M., Safaei, S., Trippe, E. D., Gutierrez, J. B., and Kochut, K. (2017). A brief survey of text mining: Classification, clus-

- tering and extraction techniques. arXiv preprint arXiv:1707.02919.
- Bird, S., Klein, E., and Loper, E. (2009). *Natural language* processing with Python: analyzing text with the natural language toolkit. "O'Reilly Media, Inc.".
- Blei, D. M. and Lafferty, J. D. (2006). Dynamic topic models. In *International Conference on Machine Learning* (*ICML*).
- Blei, D. M., Ng, A. Y., and Jordan, M. I. (2003). Latent dirichlet allocation. *Journal of Machine Learning Re*search, 3:993–1022.
- Buitinck, L., Louppe, G., Blondel, M., Pedregosa, F., Mueller, A., Grisel, O., Niculae, V., Prettenhofer, P., Gramfort, A., Grobler, J., Layton, R., VanderPlas, J., Joly, A., Holt, B., and Varoquaux, G. (2013). API design for machine learning software: experiences from the scikit-learn project. In ECML PKDD Workshop: Languages for Data Mining and Machine Learning, pages 108–122.
- Bunk, S. and Krestel, R. (2018). Welda: Enhancing topic models by incorporating local word context. In *ACM/IEEE on Joint Conference on Digital Libraries*, pages 293–302.
- Churchill, R. and Singh, L. (2020). Percolation-based topic modeling for tweets. In WISDOM 2020: Workshop on Issues of Sentiment Discovery and Opinion Mining.
- Churchill, R., Singh, L., and Kirov, C. (2018). A temporal topic model for noisy mediums. In *Pacific-Asia Conference on Knowledge Discovery and Data Mining (PAKDD)*.
- Denny, M. J. and Spirling, A. (2018). Text preprocessing for unsupervised learning: Why it matters, when it misleads, and what to do about it. *Political Analysis*, 26(2):168–189.
- Dieng, A. B., Ruiz, F. J., and Blei, D. M. (2019a). Topic modeling in embedding spaces. *arXiv preprint arXiv:1907.04907*.
- Dieng, A. B., Ruiz, F. J. R., and Blei, D. M. (2019b). The dynamic embedded topic model. *CoRR*, abs/1907.05545.
- Foundation, I. (2021). Reddit statistics for 2021. https://foundationinc.co/lab/reddit-statistics/. Accessed: 2021-03-01.
- InternetLiveStats (2021). Twitter usage statistics. http://www.internetlivestats.com/twitter-statistics/. Accessed: 2021-03-01.
- Knoblock, C. A., Lerman, K., Minton, S., and Muslea, I. (2003). Accurately and reliably extracting data from the web: A machine learning approach. In *Intelligent* exploration of the web, pages 275–287. Springer.
- Lafferty, J. D. and Blei, D. M. (2006). Correlated topic models. In Advances in Neural Information Processing Systems (NIPS), pages 147–154.
- Lau, J. H., Newman, D., and Baldwin, T. (2014). Machine reading tea leaves: Automatically evaluating topic coherence and topic model quality. In Conference of the European Chapter of the Association for Computational Linguistics, pages 530–539.
- Li, C., Wang, H., Zhang, Z., Sun, A., and Ma, Z. (2016). Topic modeling for short texts with auxiliary word

- embeddings. In *ACM SIGIR Conference on Research and Development in Information Retrieval*, pages 165–174.
- McCallum, A. K. (2002). Mallet: A machine learning for language toolkit.
- Mikolov, T., Sutskever, I., Chen, K., Corrado, G. S., and Dean, J. (2013). Distributed representations of words and phrases and their compositionality. In *Advances in neural information processing systems*, pages 3111–3119
- Moody, C. E. (2016). Mixing dirichlet topic models and word embeddings to make lda2vec. *CoRR*, abs/1605.02019.
- Nigam, K., McCallum, A. K., Thrun, S., and Mitchell, T. (2000). Text classification from labeled and unlabeled documents using em. *Machine learning*, 39(2-3):103– 134.
- Noyes, D. (2020). The top 20 valuable facebook statistics updated may 2017. https://zephoria.com/top-15-valuable-facebook-statistics/. Accessed: 2021-03-01.
- Pushshift.io (2021). Pushshift.io api documentation. https://pushshift.io/api-parameters/. Accessed: 2021-03-07.
- Qiang, J., Chen, P., Wang, T., and Wu, X. (2016). Topic modeling over short texts by incorporating word embeddings. *CoRR*, abs/1609.08496.
- Qiang, J., Zhenyu, Q., Li, Y., Yuan, Y., and Wu, X. (2019). Short text topic modeling techniques, applications, and performance: A survey. *arXiv preprint arXiv:1904.07695*.
- Quan, X., Kit, C., Ge, Y., and Pan, S. J. (2015). Short and sparse text topic modeling via self-aggregation. In *International Joint Conference on Artificial Intelligence*.
- Rahm, E. and Do, H. H. (2000). Data cleaning: Problems and current approaches. *IEEE Data Engineering Bulletin*, 23(4):3–13.
- Raman, V. and Hellerstein, J. M. (2001). Potter's wheel: An interactive data cleaning system. In *Very Large Data Bases (VLDB)*, volume 1, pages 381–390.
- Řehůřek, R. and Sojka, P. (2010). Software Framework for Topic Modelling with Large Corpora. In *LREC Workshop on New Challenges for NLP Frameworks*, pages 45–50.
- Schofield, A., Magnusson, M., and Mimno, D. (2017). Pulling out the stops: Rethinking stopword removal for topic models. In *Conference of the European Chapter of the Association for Computational Linguistics: Volume 2, Short Papers*, volume 2, pages 432–436.
- Singh, L., Bansal, S., Bode, L., Budak, C., Chi, G., Kawintiranon, K., Padden, C., Vanarsdall, R., Vraga, E., and Wang, Y. (2020). A first look at covid-19 information and misinformation sharing on twitter.
- Srividhya, V. and Anitha, R. (2010). \*evaluating preprocessing techniques in text categorization. *International Journal of Computer Science and Application*, 47(11):49–51.
- Teh, Y. W., Jordan, M. I., Beal, M. J., and Blei, D. M. (2006). Hierarchical dirichlet processes. *Journal of*

- the American Statistical Association, 101(476):1566–1581
- Thompson, L. and Mimno, D. (2018). Authorless topic models: Biasing models away from known structure. In *COLING*.
- Vassiliadis, P., Vagena, Z., Skiadopoulos, S., Karayannidis, N., and Sellis, T. (2000). Arktos: A tool for data cleaning and transformation in data warehouse environments. *IEEE Data Engineering Bulletin*, 23(4):42– 47.
- Wang, X. and McCallum, A. (2006). Topics over time: A non-markov continuous-time model of topical trends. In *ACM International Conference on Knowledge Discovery and Data Mining (KDD)*.
- Yin, J. and Wang, J. (2014). A dirichlet multinomial mixture model-based approach for short text clustering. In ACM SIGKDD international conference on Knowledge discovery and data mining, pages 233–242.
- Zhao, W. X., Jiang, J., Weng, J., He, J., Lim, E.-P., Yan, H., and Li, X. (2011). Comparing twitter and traditional media using topic models. In *European Conference on Information Retrieval (ECIR)*. Springer.

