Autoencoder Watchdog Outlier Detection for Classifiers

Justin Bui and Robert J. Marks II

Department of Electrical and Computer Engineering, Baylor University, Waco, Texas, U.S.A.

Keywords: Neural Networks, Watchdog, CNN, MNIST, Classifier, Generator, Autoencoder.

Abstract: Neural networks have often been described as black boxes. A generic neural network trained to differentiate between kittens and puppies will classify a picture of a kumquat as a kitten or a puppy. An autoencoder watchdog screens trained classifier/regression machine input candidates before processing, e.g. to first test whether the neural network input is a puppy or a kitten. Preliminary results are presented using convolutional neural networks and convolutional autoencoder watchdogs using MNIST images.

1 INTRODUCTION

Akin to principle component analysis (Oja, 1989), autoencoders can implicitly learn by the estimation of a lower dimensional manifold on which training data lives (Thompson et al., 2002; Thompson et al., 2003). The feature space dimension is determined by the cardinality of the autoencoder's input and output. The dimension of the manifold is dictated by the size of the bottleneck layer (or waist) of the autoencoder. Representative test data presented to a properly trained autoencoder will generate an output similar to the input.

More generally, the root mean square error (RSME) between the autoencoder input and output can be viewed as the rough distance measurement between the autoencoder input and the training data manifold in the feature space. For this reason, autoencoders can be used in novelty detection (Guttormsson et al., 1999; Streifel et al., 1996; Thompson et al., 2002).

One could train a neural network on three outputs: kittens, puppies and all other images that are not kittens or puppies. One challenge to this approach is that the set of images that do not contain kittens or puppies is prohibitively large. Work done by Abbasi and De-Vries (Abbasi et al., 2019; DeVries and Taylor, 2018) suggest strategies to work around the need for these large datasets.

Use of an autoencoder watchdog is a more reasonable solution (Streifel et al., 1996), acting as a novelty (or anomaly) detector which protects the classifier neural network from fraudulent inputs. The autoencoder generates the manifold of data points that represent kittens and puppies. Any image lying far from the manifold is not a kitten or a puppy.

A data point that lies close to the manifold need not be a kitten or a puppy. Another image may coincidently lie on the manifold. In anomaly detection, a flag raised by the autoencoder is therefore sufficient for detecting anomalies but is not necessary for detecting outliers.

2 BACKGROUND

Interest in, and the application of neural networks (Reed and MarksII, 1999) continues to expand at a rapid rate and cover a variety of tasks of varying complexities. Yadav et al present an excellent introduction to the history of neural networks (Yadav et al., 2015). Autoencoder neural networks are of particular interest in watchdog novelty detection. They have been used in a variety of different applications and may be implemented in a variety of different ways. For example, Baur (Baur et al., 2018) has demonstrated anomaly detection in medical scans, whereas Alvernaz (Alvernaz and Togelius, 2017) explored the ability to visually analyze and learn to play complex videogames. Vu (Vu et al., 2019) has investigated anomaly detection using adversarial autoencoders, while Lore (Lore et al., 2017) has reported their use in low-light image enhancement applications.

Autoencoders are useful for denoising various types of data, from udio to medical images. Work done by Gondara (Gondara, 2016) and Vincent (Vincent et al., 2008) provide excellent examples of the these denoising techniques. Autoencoders have been also been used in generative networks, as described by

990

Bui, J. and Marks II, R. Autoencoder Watchdog Outlier Detection for Classifiers. DOI: 10.5220/0010300509900996 In Proceedings of the 13th International Conference on Agents and Artificial Intelligence (ICAART 2021) - Volume 2, pages 990-996 ISBN: 978-989-758-484-8 Copyright © 2021 by SCITEPRESS – Science and Technology Publications, Lda. All rights reserved

Mesheder (Mescheder et al., 2017). Most commonly used in generative adversarial networks, or GANs, autoencoders have shown remarkable capabilities in generating images from noise. Work done by Zhifei Zhang (Zhang et al., 2017), Zijun Zhang (Zhang et al., 2020), Huang (Huang et al., 2018), and Ranjan (Ranjan et al., 2018) have shown some impressive generative capabilities across multiple spectrums, from grayscale digits to 3D face images. Work done by Luo (Luo et al., 2017) demonstrates different techniques based on the combination of variational autoencoders (VAEs) and GANs. Work done by Lu (Lu et al., 2013), Xia (Xia et al., 2014), and Qi (Qi et al., 2017) have demonstrated various applications beyond denoising and generation, highlighting the flexibility and useability of autoencoders.

As the artificial neural network field continues to grow and new tools continue to be developed, it is becoming easier to develop neural networks without a deep understanding of the driving principles. These new tools (eg TensorFlow, PyTorch, Keras, FastAI) lead to many neural networks being generally treated as black boxes. Our interest in these black boxes, as described by Alain et al (Alain and Bengio, 2016), is less aimed at diving into the inner workings and attempting to demystify them, but rather to develop a technique that may be used with both existing and newly developed neural networks to address the uncertainty born of opaque neural networks. While there have been several attempts at diving in to the understanding of neural networks, such as the work done by Schartz (Shwartz-Ziv and Tishby, 2017), Zeiler (Zeiler and Fergus, 2014), Martin (Martin-Clemente and Zarzoso, 2016) and Markopoulos (Markopoulos et al., 2017), much of today's end products are assumed to be "black boxes".

While there is no shortage of neural network structures and applications, our research focuses on *convolutional neural networks* (CNN's) and autoencoders. CNN's have demonstrated impressive performance in the classification and generation of data. As an example, Zhang (Zhang and LeCun, 2015) provides an excellent introduction to the concept of text understanding, paralleling the interpretation of hand written digits. Bhatnagar (Bhatnagar et al., 2017) demonstrates the classification capabilities of CNNs on clothing items. Other work (Ciresan et al., 2011; Tabik et al., 2017) further details these capabilities while introducing new approaches for network design and performance optimization.

3 THE NEURAL NETWORK WATCHDOG

The Neural Network Watchdog is a tool to determine a neural network's output validity. This is achieved by using the generative component of the autoencoder to reconstruct the input data and calculating a difference score. The difference score is then compared to a threshold that determines data validity. In this paper, we build on the use of autoencoders to create the generative component of the watchdog. For our differencing component, the root mean square error (RMSE: the square root of the sum of the squares) is calculated and comparing against a fixed thresh-Below are descriptions of the classification old. and watchdog autoencoder networks, the training and evaluation datasets, and the classifier and watchdog performance analysis.

3.1 Network Structures

For the viability study, both our classifier and autoencoder are CNN's. Work by LeCun (LeCun et al., 2015), Ng (Ng et al., 2011), and Meng (Meng et al., 2017) provide an excellent foundation for designing such networks. The MNIST handwritten digit image dataset is used to train the neural network and its watchdog autoencoder.

3.1.1 The Autoencoder Watchdog

The CNN autoencoder is comprised of a convolutional encoder network, coupled with a decoding network. The encoder structure is shown in Figure. 1.

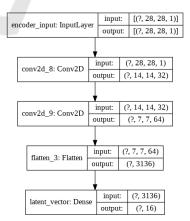


Figure 1: The encoder is comprised of two 2D convolution layers, one flatten layer, and one dense layer. This produces a lower dimension representation of the input data.

The decoding structure mirrors the encoder structure, as shown in Figure. 2. The encoder and decoder struc-

tures are stacked to form the autoencoder. The resulting structure is shown in Figure. 3.

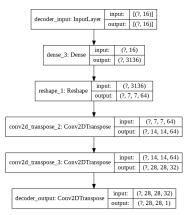


Figure 2: The decoder, which mirrors the encoder network. By matching the encoder's structure, the decoder can reproduce data structurally identical to the encoder input using the lower dimension representation created by the encoder.

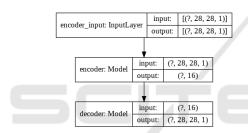


Figure 3: The autoencoder, comprised of the encoder and decoder, allows the watchdog to generate input data based on the representations created at the waist layer.

3.1.2 Convolutional Neural Network Structure

As demonstrated by Ciresan (Ciresan et al., 2011), Tabik (Tabik et al., 2017), and Bhatnagar (Bhatnagar et al., 2017), CNNs have shown impressive image classification capabilities. Our convolutional neural network classifier, described in Figure 4, is modeled after an example CNN provided by Geron in (Géron, 2019).

3.2 Training the Networks

3.2.1 Training and Evaluation Datasets

With the structures of the networks established, we turn to identifying the training and evaluation datasets. The training data comes entirely from the MNIST handwritten digit dataset, and consists of 60,000 training and 10,000 test images evenly split across 10 classes of digits, 0-9. The evaluation dataset is augmented to include the fashion MNIST dataset

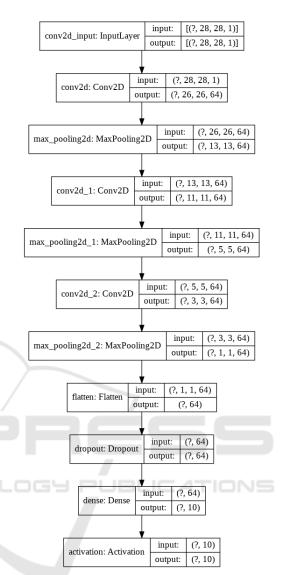


Figure 4: Classification convolutional neural network structure, comprised of 3 Layers of 2D convolutions paired with 2D max pooling, one flatten layer, and one dropout layer, with a softmax activation layer.

test images. First introduced by Xiao in 2017 (Xiao et al., 2017), the fashion MNIST dataset is comprised of 70,000 total images, evenly distributed across 10 classes of different clothing types. These datasets were chosen due to their identical size, allowing for their easy use in the training and testing of both the autoencoder and classifier without modification. Both the autoencoder and the CNN were trained on 50,000 digit image dataset and validated on an additional 10,000 digit images from the training set. Examples of the training data are shown in Figures. 5a and 5b.

In order to evaluate the effectiveness of the classifier and its watchdog, three evaluation datasets are used. The evaluation datasets are the combination of test images from the digit and fashion image sets. Additional examples can be seen in Figures. 6a and 6b. Note that the evaluation images are separate from the training and validation datasets. The three datasets are as follows: in-distribution (digit images), out-ofdistribution (fashion images), and mixed-distribution (both digit and fashion images).

- 1. 10,000 test images from the MNIST digit dataset, in-distribution data
- 2. 10,000 test images from the fashion MNIST dataset, out-of-distribution data
- 3. 20,000 test images resulting from the combination of the MNIST digit and fashion MNIST test datasets, mixed-distribution data

EVALUATING THE 4 NETWORKS


4.1 **Evaluating the Autoencoder**

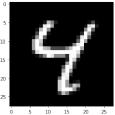
With the three evaluation datasets established, the performance of the autoencoder is examined. The MNIST digit and fashion MNIST datasets are passed through the autoencoder independently. The outputs of the autoencoder, examples of which can be seen in Figures. 7a, 7b, 8a, and 8b, were then stored separately for additional analysis. The resulting generated images were then compared to their respective original images and the RMSE was calculated. In order to determine the range of values expected when calculating the RMSE, multiply the image size, 28x28x1 pixels, by the maximum pixel value, which has been normalized to values between 0 and 1. For this dataset, the range of RMSE values is between 0 and 28, with a RMSE of 0 representing a perfect match, and a RMSE of 28 representing a perfect mismatch. Based on our experimentation, the average RMSE value calculated for the MNIST digit dataset was approximately 2.4, and the average RMSE value calculated for the fashion MNIST dataset was approximately 7.9.

4.2 **Performance of the Watchdog**

4.2.1 ROC Curves and Classification Errors

In order to show the effectiveness of the watchdog, we produce receiver operator characteristic (ROC) curves. These curve show the tradeoff between the true positive vs. false positive rates. The rates are determined as:







(a) An example of the MNIST digit 7

(b) An example of the MNIST digit 4


Figure 5: MNIST digit image examples.





(a) An example of the fashion MNIST jacket class

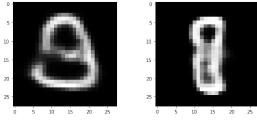
(b) An example of the fashion MNIST pants class Figure 6: Fashion MNIST image examples.



(a) Watchdog regeneration of the in-distribution digit

(b) Watchdog regeneration of the in-distribution digit

Figure 7: Watchdog autoencoder regeneration of the indistribution MNIST digit images.



(a) Watchdog regeneration of the out-of-distribution jacket image. pants image

(b) Watchdog regeneration of the out-of-distribution

Figure 8: Watchdog autoencoder regeneration of the out-ofdistribution fashion MNIST images.

$$TPR = TP/(TP + FN) \tag{1}$$

$$FPR = FP/(FP + TN) \tag{2}$$

where:

- TP True Positive = correct classification, the indistribution inputs that are within the acceptance threshold
- FP False Positive = incorrect classification, the out-of-distribution inputs are within the acceptance threshold
- FN False Negative = incorrect classification, the out-of-distribution inputs are above the acceptance threshold
- TN True Negative = correct classification, the in-distribution inputs are above the acceptance threshold

With the average RMSE values established, the next step is determining an appropriate threshold. Figure. 9 shows the ROC curve for the watchdog autoencoder. This curve is the evaluation of the watchdog autoencoder based on its ability to separate the indistribution digit images, or true positives, from outof-distribution fashion images, or false positives.

4.2.2 Monitoring the Classifier with the Watchdog Autoencoder

The value of adding the autoencoder watchdog to the mixed-distribution dataset can be seen in Figure. 10 where the guarded mixed-distribution dataset has better performance than the unguarded mixeddistribution. As a point of reference, the ideal scenario, data contained only in the in-distribution dataset, has been included in Figure. 10. As we have shown, the results from the watchdog produce a more accurate true positive vs. false positive rate, and a more vertical ROC curve, when compared to the individual dataset performance.

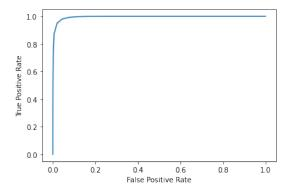


Figure 9: The ROC plot showing the performance of the watchdog using the mixed-distribution dataset. This curve has been produced based on the watchdog's ability to differentiate between in-distribution and out-of-distribution data as a function of RMSE threshold.

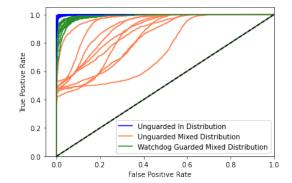


Figure 10: The ROC plots showing the watchdog performance on the three evaluation datasets. Blue indicates unguarded in-distribution performance, Orange indicates unguarded mixed-distribution performance, and Green indicates guarded mixed-distribution performance.

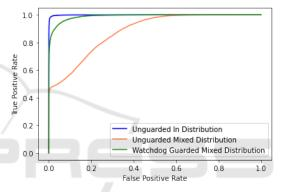


Figure 11: The averaged ROC plots of the unguarded in-distribution, unguarded mixed-distribution, and guarded mixed-distribution plots, as seen in Figure. 10 above.

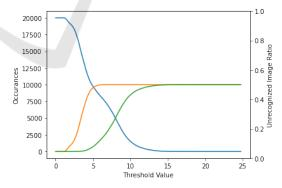


Figure 12: The distribution of images as a function of RMSE threshold. Blue represents unrecognized images (images that exceed RMSE threshold), orange represents indistribution images (True Positives), and green represents out-of-distribution images (False Positives).

Along with the ROC curves, an interesting metric to note is the number of unrecognized images that have been detected in the dataset. The number of unrecognized images and the unrecognized image ratio, as seen in Figure. 12, can be used as tools to help determine a final threshold value when designing and developing watchdog guarded networks.

5 CONCLUSION

An initial proof of concept neural network watchdog is proposed to help improve the performance of classifiers on various datasets. The approach is also transparently applicable to regression neural networks. The choice of RMSE threshold is ultimately determined by the desired detection versus false alarm tradeoff. Alternately, the RMSE can be used to inform users of a measure of closeness of an input to the manifold of the watchdog autoencoder defined indistribution manifold in feature space.

REFERENCES

- Abbasi, M., Shui, C., Rajabi, A., Gagne, C., and Bobba, R. (2019). Toward metrics for differentiating out-ofdistribution sets. arXiv preprint arXiv:1910.08650.
- Alain, G. and Bengio, Y. (2016). Understanding intermediate layers using linear classifier probes. arXiv preprint arXiv:1610.01644.
- Alvernaz, S. and Togelius, J. (2017). Autoencoderaugmented neuroevolution for visual doom playing. In 2017 IEEE Conference on Computational Intelligence and Games (CIG), pages 1–8. IEEE.
- Baur, C., Wiestler, B., Albarqouni, S., and Navab, N. (2018). Deep autoencoding models for unsupervised anomaly segmentation in brain mr images. In *International MICCAI Brainlesion Workshop*, pages 161– 169. Springer.
- Bhatnagar, S., Ghosal, D., and Kolekar, M. H. (2017). Classification of fashion article images using convolutional neural networks. In 2017 Fourth International Conference on Image Information Processing (ICIIP), pages 1–6. IEEE.
- Ciresan, D. C., Meier, U., Masci, J., Gambardella, L. M., and Schmidhuber, J. (2011). Flexible, high performance convolutional neural networks for image classification. In *Twenty-second international joint conference on artificial intelligence.*
- DeVries, T. and Taylor, G. W. (2018). Learning confidence for out-of-distribution detection in neural networks. arXiv preprint arXiv:1802.04865.
- Géron, A. (2019). Hands-on machine learning with Scikit-Learn, Keras, and TensorFlow: Concepts, tools, and techniques to build intelligent systems. O'Reilly Media.
- Gondara, L. (2016). Medical image denoising using convolutional denoising autoencoders. In 2016 IEEE 16th International Conference on Data Mining Workshops (ICDMW), pages 241–246. IEEE.

- Guttormsson, S. E., Marks, R., El-Sharkawi, M., and Kerszenbaum, I. (1999). Elliptical novelty grouping for on-line short-turn detection of excited running rotors. *IEEE Transactions on Energy Conversion*, 14(1):16– 22.
- Huang, H., He, R., Sun, Z., Tan, T., et al. (2018). Introvae: Introspective variational autoencoders for photographic image synthesis. In Advances in neural information processing systems, pages 52–63.
- LeCun, Y., Bengio, Y., and Hinton, G. (2015). Deep learning. *nature*, 521(7553):436–444.
- Lore, K. G., Akintayo, A., and Sarkar, S. (2017). Llnet: A deep autoencoder approach to natural low-light image enhancement. *Pattern Recognition*, 61:650–662.
- Lu, X., Tsao, Y., Matsuda, S., and Hori, C. (2013). Speech enhancement based on deep denoising autoencoder. In *Interspeech*, volume 2013, pages 436–440.
- Luo, J., Xu, Y., Tang, C., and Lv, J. (2017). Learning inverse mapping by autoencoder based generative adversarial nets. In *International Conference on Neural Information Processing*, pages 207–216. Springer.
- Markopoulos, P. P., Kundu, S., Chamadia, S., and Pados, D. A. (2017). Efficient 11-norm principal-component analysis via bit flipping. *IEEE Transactions on Signal Processing*, 65(16):4252–4264.
- Martin-Clemente, R. and Zarzoso, V. (2016). On the link between 11-pca and ica. *IEEE transactions on pattern analysis and machine intelligence*, 39(3):515–528.
- Meng, Q., Catchpoole, D., Skillicom, D., and Kennedy, P. J. (2017). Relational autoencoder for feature extraction. In 2017 International Joint Conference on Neural Networks (IJCNN), pages 364–371. IEEE.
- Mescheder, L., Nowozin, S., and Geiger, A. (2017). Adversarial variational bayes: Unifying variational autoencoders and generative adversarial networks. arXiv preprint arXiv:1701.04722.
- Ng, A. et al. (2011). Sparse autoencoder. *CS294A Lecture* notes, 72(2011):1–19.
- Oja, E. (1989). Neural networks, principal components, and subspaces. *International journal of neural systems*, 1(01):61–68.
- Qi, Y., Shen, C., Wang, D., Shi, J., Jiang, X., and Zhu, Z. (2017). Stacked sparse autoencoder-based deep network for fault diagnosis of rotating machinery. *Ieee Access*, 5:15066–15079.
- Ranjan, A., Bolkart, T., Sanyal, S., and Black, M. J. (2018). Generating 3d faces using convolutional mesh autoencoders. In *Proceedings of the European Conference* on Computer Vision (ECCV), pages 704–720.
- Reed, R. and MarksII, R. J. (1999). Neural smithing: supervised learning in feedforward artificial neural networks. Mit Press.
- Shwartz-Ziv, R. and Tishby, N. (2017). Opening the black box of deep neural networks via information. arXiv preprint arXiv:1703.00810.
- Streifel, R. J., Marks, R., El-Sharkawi, M., and Kerszenbaum, I. (1996). Detection of shorted-turns in the field winding of turbine-generator rotors using novelty detectors-development and field test. *IEEE Transactions on Energy Conversion*, 11(2):312–317.

- Tabik, S., Peralta, D., Herrera-Poyatos, A., and Herrera, F. (2017). A snapshot of image pre-processing for convolutional neural networks: case study of mnist. *International Journal of Computational Intelligence Systems*, 10(1):555–568.
- Thompson, B. B., Marks, R., and El-Sharkawi, M. A. (2003). On the contractive nature of autoencoders: Application to missing sensor restoration. In *Proceedings of the International Joint Conference on Neural Networks*, 2003., volume 4, pages 3011–3016. IEEE.
- Thompson, B. B., Marks, R. J., Choi, J. J., El-Sharkawi, M. A., Huang, M.-Y., and Bunje, C. (2002). Implicit learning in autoencoder novelty assessment. In Proceedings of the 2002 International Joint Conference on Neural Networks. IJCNN'02 (Cat. No. 02CH37290), volume 3, pages 2878–2883. IEEE.
- Vincent, P., Larochelle, H., Bengio, Y., and Manzagol, P.-A. (2008). Extracting and composing robust features with denoising autoencoders. In *Proceedings of the* 25th international conference on Machine learning, pages 1096–1103.
- Vu, H. S., Ueta, D., Hashimoto, K., Maeno, K., Pranata, S., and Shen, S. M. (2019). Anomaly detection with adversarial dual autoencoders. arXiv preprint arXiv:1902.06924.
- Xia, R., Deng, J., Schuller, B., and Liu, Y. (2014). Modeling gender information for emotion recognition using denoising autoencoder. In 2014 IEEE International Conference on Acoustics, Speech and Signal Processing (ICASSP), pages 990–994. IEEE.
- Xiao, H., Rasul, K., and Vollgraf, R. (2017). Fashionmnist: a novel image dataset for benchmarking machine learning algorithms. arXiv preprint arXiv:1708.07747.
- Yadav, N., Yadav, A., and Kumar, M. (2015). History of neural networks. In An Introduction to Neural Network Methods for Differential Equations, pages 13– 15. Springer.
- Zeiler, M. D. and Fergus, R. (2014). Visualizing and understanding convolutional networks. In *European confer*ence on computer vision, pages 818–833. Springer.
- Zhang, X. and LeCun, Y. (2015). Text understanding from scratch. *arXiv preprint arXiv:1502.01710*.
- Zhang, Z., Song, Y., and Qi, H. (2017). Gans powered by autoencoding a theoretic reasoning. In *ICML Workshop on Implicit Models*.
- Zhang, Z., Zhang, R., Li, Z., Bengio, Y., and Paull, L. (2020). Perceptual generative autoencoders. In *International Conference on Machine Learning*, pages 11298–11306. PMLR.