A Semantic-based Approach for Facilitating Arbovirus Data Usage

Aparecida Santiago¹, André Alencar¹, Amanda Souza², Erika Araruna², Isabel Fernandes²

and Damires Souza¹

¹Academic Unit of Informatics, Federal Institute of Paraiba, João Pessoa, Brazil ²Medical Science Center, Federal University of Paraíba, João Pessoa, Brazil

Keywords: Semantics, RDF Data, Data Usage, Metadata Reuse, Arbovirus Data.

Abstract: Today's continuous growth for healthcare information entails an increasing need for using large amounts of data. Particularly, the incidence of arboviruses has been on the rise in some countries, what causes specific needs for studies and definitions of public strategies. In this light, providing a computational platform for usage and reuse on arboviruses related data may help matters. The idea is that different applications and users can make use of that data in diverse ways. In this work, we propose a semantic-based approach for facilitating use and reuse of arboviruses related data. We present the definitions underlying our approach, examples illustrating how it works, and some promising results we have obtained.

1 INTRODUCTION

Today's continuous growth for healthcare information entails an increasing need for using large amounts of data, which may come from different data sources. Particularly, the data scenario associated with vector-borne diseases is currently causing specific needs for studies and definitions of public strategies in some countries.

Vectors are living organisms that can transmit infectious diseases between humans or from animals to humans. Mosquitoes are examples of vectors. The *Aedes aegypti* mosquito is a vector, which transmits four different diseases commonly called as arboviruses (Fletcher, 2017), as follows: Dengue fever, Yellow fever, Zika virus and Chikungunya fever. Given the spread of these diseases in some countries, it is necessary to improve control strategies. Providing data sharing and usage, by means of a computational platform, may enhance the development of applications and data analytics in such a way that healthcare managers and doctors may take important decisions.

A large amount of information on arboviruses is available on the Web in sources such as sites. Data are also found in specific databases, many of them local to some hospitals. With this diversity of data sources, with their own terminological definitions, it is hard for a computational application to solve the conflicts arising from the existing heterogeneities and achieve a common understanding of the data (Bansal and Kagemann, 2015).

To help matters, it is necessary to collect and integrate existing data on arboviruses and share them in a way that makes them feasible for easier usage. In order to make the computational effort smaller in the development of a solution, some principles and technologies derived from the Semantic Web (Heath and Bizer, 2011) can be employed. At first, the data should be described semantically, i.e., according to a common understanding, what facilitates their processing and reuse (Bansal and Kagemann, 2015). To this end, it is necessary to choose and employ a domain vocabulary in order to provide semantic reference to the data. These data are usually converted to the RDF data model in order to enable the semantic description (Lóscio et al., 2017).

With this scenario in mind, we define two main research problems that have guided our work, as follows: (i) *How to provide a standard vocabulary on arboviruses so that researchers, doctors, healthcare managers as well as software agents can use it as a reference for data conversion and sharing*? And (ii) *Given arbovirus related data, semantically described in RDF, can they be used in order to facilitate the development of useful applications on diseases control*?

Santiago, A., Alencar, A., Souza, A., Araruna, E., Fernandes, I. and Souza, D.

A Semantic-based Approach for Facilitating Arbovirus Data Usage.

DOI: 10.5220/0006799706710678

In Proceedings of the 20th International Conference on Enterprise Information Systems (ICEIS 2018), pages 671-678 ISBN: 978-989-758-298-1

Copyright (© 2019 by SCITEPRESS - Science and Technology Publications, Lda. All rights reserved

In this work, we present a semantic-based approach that aims to facilitate usage and reuse of arboviruses related data and metadata. Semantic technologies are employed for modelling relevant information by means of an ontology, which implements the domain vocabulary. The approach includes a tool, which is able to convert CSV data into RDF. In order to verify the usefulness of the converted data, a web application, which provides arbovirus information visualization, has also been developed and evaluated. In addition, some experiments have been accomplished.

Our contributions are summarized as follows: (i) we introduce the ARBO ontology; (ii) we propose a semantic-based approach to convert arbovirus data into RDF ones; (iii) we present an application, which provides useful information based on the produced RDF data; and (iv) we describe accomplished evaluations w.r.t. the proposed approach.

The remainder of this paper is organized as follows: Section 2 introduces some background concepts, a motivating scenario and related work; Section 3 presents the proposed approach; Section 4 shows some obtained results and describes the accomplished evaluations; Finally, Section 5 draws our conclusions and points out some future work.

2 CONCEPTS, SCENARIO AND RELATED WORK

In this section, we provide some concepts and recommended practices for sharing data on the Web. We also provide a motivating scenario and discuss some related works.

2.1 Data on the Web

The Web has evolved into an interactive information network, allowing users and applications to share data on a massive scale. To help matters, the Semantic Web and the Linked Data principles define a set of practices for publishing structured data on the Web aiming to provide an interoperable Web of Data (Heath and Bizer, 2011). These principles are based on technologies such as HTTP, URI and the RDF data model. By using the RDF model, data or resources are published on the Web in the form of triples (composed by a subject, a predicate and an object). Each resource is identified by means of an URI. In order to achieve this, it is necessary to convert data, which are originally in other format (e.g., CSV), to RDF data. In order to make data available and feasible for reuse, another semantic web principle is to organize data in such a way that they can be interpreted and used meaningfully without human intervention (Bansal and Kagemann, 2015). This is achieved by adding data about data, i.e., by adding metadata to refer semantically the data.

To clarify matters, the World Wide Web Consortium (W3C) defines some best practices to facilitate sharing data on the Web (Lóscio et al., 2017). These best practices cover diverse aspects related to data publishing and consumption, like data formats, data access, data identification and metadata provisioning. One of the recommendations regards the use of open domain vocabularies in order to semantically refer the data, when data are converted to RDF. To this end, it is essential to take into account the knowledge domain (e.g., "Health", "Music") in which the data exist and choose the appropriate domain vocabularies. Vocabularies are usually developed as ontologies, which represent a formal, explicit specification of a conceptualization (Gruber, 2009). An ontology provides definitions of terms in a given data domain as well as the relationships that link these terms to each other.

Other W3C recommendation regards facilitating data consumption. In this sense, it is important to make data available through APIs (Application Programming Interfaces), developed for such purpose, especially if data are large, frequently updated, or highly complex.

2.2 Motivating Scenario

Collecting and integrating data on diseases, such as arboviruses, become relevant to some specific applications, particularly in times of their high incidence in some countries. We have observed the need of data analytics on these diseases not only by healthcare agency managers but also by healthcare professionals. They have to plan and study preventive measures in order to fight diseases occurrences and consequences.

Some data on arboviruses are already published on the Web as open data. Nevertheless, in some governmental states as ours, there are no open data portals with such data. In this work, we have obtained data directly from the state healthcare agency. As an illustration, excerpts from the obtained data are depicted in Figure 1.

Lines in Figure 1 represent patients and occurrences of disease notification (dengue or chikungunya). For each patient, symptoms (most columns) are set according to medical anamnesis. Existing symptoms are included as "1" value; on the other hand, if a given symptom is not present in patient complains, it is defined as "2" value. To facilitate understanding, we present the english meaning of the symptom terms present in the data sets (properly ordered), as follows: fever (*febre*), myalgia (*mialgia*), headache (*dor de cabeça*), exanthema (*exantema*), vomit (*vômito*), arthritis (*artrite*), arthralgia (*artralgia*), petechiae (*perequia*), leukopenia (*leucopenia*) and tie proof (*prova do laço*).

Chicunguny	2016	
cincunguity	ya, 2010	

DT_NOTIFIC	FEBRE	MIALGIA	CEFALEIA	EXANTEM	VOMITO	ARTRITE	ARTRALGIA	PETEQUIA_N	LEUCOPENIA	LACO
20160523	1	1	1	1	2	2	2	2	2	2
20160113	1	1	1	1	2	2	2	2	2	1
20160102	1	1	1	1	2	2	1	1	2	2
20161101	1	1	1	1	2	1	1	1	2	2
	2017									
Dengue,		MIALGIA	CEFALEI	EXANTEN		ARTRITI	E ARTRALG	IA PETEQUIA	N LEUCOPENI	A LAC
Dengue, DT_NOTIFIC 20170125		MIALGIA	CEFALEIA 2	EXANTEN		ARTRITI	ARTRALG	A PETEQUIA	N LEUCOPENI	A LAC
Dengue, DT_NOTIFIC		MIALGIA 2 2	CEFALEIA 2	EXANTER 2 2		ARTRITI 2 2	ARTRALG	A PETEQUIA	N LEUCOPENI	2 2
Dengue, DT_NOTIFIC 20170125		MIALGIA 2 1	CEFALEI/ 2 1	EXANTEN 2 2		ARTRITI 2 2 2	e ARTRALG 2 2 2	A PETEQUIA	N LEUCOPENI 2 2 2	A LAC

Figure 1: Excerpts from Real Arbovirus Data.

In order to have an integrated view of the data from the data sources, it is necessary to deal with phases such as data Extraction, Transformation and Load (ETL) (Bansal and Kagemann, 2015). Each phase has specific technical issues to be addressed. To facilitate this process, identifying the relevant data to extract, creating feature extractors and converters, and building a domain vocabulary to align the data are usual steps to be done.

We use the presented data scenario for motivating this work and also for demonstrating how the proposed approach works in a real-world data environment. Nevertheless, the proposed approach may be instantiated in any arbovirus data scenario.

2.3 Related Work

Literature about disease ontologies is not new and some works already provided useful artifacts. In this section, we briefly resume some relevant work in this data domain. We also discuss works regarding data conversion, semantic platforms for health and use of data on applications and analytics.

Some studies have been carried out on the creation of health ontologies, such as the IDODEN (ontology for Dengue) and the IDO (Infectious Disease Ontology) regarding viruses in general (Bioportal, 2017). In addition, other ontologies related to this knowledge domain are IDOMAL, an ontology on malaria information, which extends IDO, and the MEDDRA, MESH and SNMI, which

are ontologies that provide a terminology for cataloging medical information (Bioportal, 2017).

The ontologies most related to our work are the IDO, IDODEN and DOID. IDO is a consortium of infectious disease ontologies, among which are currently being developed ontologies for Dengue and Malaria. IDODEN is an ontology for Dengue, addressing clinical aspects, which extends the IDO ontology. The DOID ontology is defined by following a scope of human diseases in general.

With respect to general computational approaches, Dragoni et al. (2017) developed an architecture for supporting the monitoring of people and for persuading them to follow healthy lifestyles. To this end, they used semantic technologies for modeling relevant information and for fostering reasoning activities. Chun and MacKellar (2012) developed a system, which integrates information from some sites such as PatientsLikeMe (Patients, 2018) and PubMed (Pubmed, 2018). It can be used to annotate a variety of text based blogs.

Regarding tools developed to provide data conversion to RDF, the LinkMapia application (Sacenti and Fileto, 2014) is an example. It converts geographic data into linked data. It also filters data to align them with existing collections of linked data. Regarding applications which consume data on diseases, two examples are provided. Kaieski developed the Vis-Health application, an open source system in which records from public health are used to provide some analyses (Kaieski, 2014). Varela (2016) implemented an application for tracking and presenting data on arboviruses, with the purpose of informing, by using maps and charts the list of hospitals that received infected patients.

These last two applications do not deal with RDF data, differently from ours. Also they produce distinct kinds of data analyses. Our approach uses a specific ontology to assist real data to be converted to integrated RDF data as part of the transformation step of an ETL process. Based on the produced RDF data, an information visualization application has been developed as a means to validate data consuptiom and usage.

3 PROPOSED APPROACH

Vocabularies provide the semantic glue enabling data to become more meaningful data. With the emergence of open vocabulary repositories, many vocabularies are being published and similar ones are being grouped together usually on the web. Examples of such repositories are the Linked Open Vocabulary (LOV, 2017) and, more specifically, the Bioportal, which is related with the health knowledge domain (Bioportal, 2017).

As a result, finding a suitable vocabulary for publishing a specific dataset in RDF has become easier, although it is usually necessary to select one with a wide consensus in the community. However, in case of unavailability of a suitable one, or when it does not cover completely a given set of knowledge domain terms, it is necessary to build a new one and reuse terms which already have been defined.

Although there are some specific vocabularies regarding arboviruses such as dengue, to the best of our knowledge, we could not find specific ones related to the recent arboviruses, i.e., to chikungunya fever and zika virus. As a result, we have worked on an ontology, which covers the domain of arboviruses in terms of general kinds of diseases, symptoms, signals, exams, severity of the diseases and other additional information. All developed ontology terms were suggested by medical specialists. In the following, we present the ARBO ontology. Then we describe how the ontology is used along with the data conversion and publication process.

3.1 The ARBO Ontology

Based on some methodologies of ontology engineering (Sure et al., 2009), we have instantiated an iterative and incremental process to develop the ARBO ontology. The ontology building process includes the following steps:

I. Determination of the knowledge domain and its scope: in this work, the knowledge domain refers to the viruses group named as arboviruses.

II. Enumeration and definition of important terms w.r.t. concepts and properties of the domain at hand (conceptual domain model).

III. Survey of existing and relevant vocabularies for allowing the reuse of some terms.

IV. Definition of classes, hierarchies and properties. A mapping between the candidate terms and the terms identified in the domain conceptual model was performed.

V. Validation of the ontology terms by domain experts. In our case, healthcare doctors and researchers have provided such validation.

The ARBO ontology makes reuse of terms from existing ontologies such as IDOMAL, IDODEN and DOID instead of creating duplicates of terms. Thus, it ensures interoperability with already existing infectious disease ontologies. Table 1 presents the list of reused ontologies and the number of terms reused from each one. Additionally, it shows the number of specific domain terms (155), which have been originally created in the ARBO ontology. By adding all the terms reused and created, the ARBO ontology is now composed by 218 terms, of which 63 are reused and 155 were newly created for this ontology. The main concepts of the ARBO ontology are depicted in Figure 2, according to the ontograf notation (Ontograf, 2017).

Table 1: Vocabularies and the Number of Reused or Created Terms.

Ontology	Number of Terms
DOID	15
IDODEN	8
IDOMAL	3
SYMP	13
MESH	5
MEDDRA	17
SNMI	1
SNOMEDCT	1
ARBO	155

The ARBO vocabulary comprises some primary concepts such as Disease, Disease by Infectious Agent, Viral Infectious Disease, Arboviruses, Preexisting diseases, Patient, Symptom, Signal, Chikungunya, Zika, Dengue and Yellow Fever. Properties and relationships are defined by means of data and object properties, respectively.

We have identified these terms with the assistance of two medical experts in virus caused diseases. In accordance with their guidance, we have also differentiated symptoms from signs or signals. The signs and symptoms described in this work correspond to the observations from the doctor and the complaints presented from the patient in the medical appointment, respectively. The signs refer to more objective and direct data, which can be noticed by the doctor, nurses and relatives, along the physical exam or at home. The symptoms, in contrast, are subjective and only can be described by the patient, as the characteristics or manifestations of the disease in his/her body.

At the ARBO documentation (ARBO, 2017), we depict terms that have been defined not only to symptoms but also to signs. Both are very important since they provide means to doctors to understand patient complains. The ARBO ontology will be published in the main open vocabulary repositories such as LOV and Bioportal. Descriptive metadata have been included in the ARBO ontology in order to provide information such as the ontology creators, publisher, version number, and date of publication.

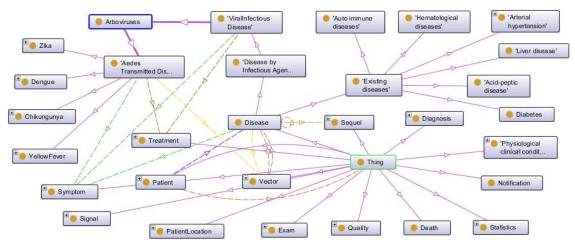


Figure 2. Main Concepts of the ARBO Ontology.

3.2 The Data Publication Process

The main idea underlying our approach is to bring the knowledge domain semantics into the data ETL process aiming to facilitate data publication and consumption. The activity of converting different data sources on arboviruses produces an integrated view of the data defined in terms of a given domain vocabulary. In this work, we use the ARBO ontology to provide that means.

The proposed semantic data publication process consists of the three ETL major phases along with the data publication and consumption phases, as depicted in Figure 3. The use of semantic technologies is introduced in the Transformation phase as a means to enhance data conversion. Phases are discussed in the following.

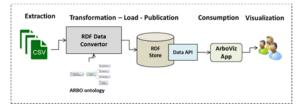


Figure 3: The Data Publication and Consumption Process.

Data Extraction

In the data extraction step, instance data along with their properties (metadata) are extracted from existing datasets. In this work, CSV datasets are considered. Data cleaning tasks are applied in order to prepare the data. Metadata are identified according to the names of the properties (columns), which compose the CSV file. A developed extractor provides the selection of the properties and data to be converted.

Data Transformation

In this step, the extracted metadata along with their corresponding data are converted to RDF triples. At first, the matching of extracted CSV metadata against the ARBO vocabulary terms is done. To assist this process, a user known as Domain Expert (DE) is needed. The DE has an understanding of the content to be converted and the knowledge domain underlying the data. The DE assists the matching activity by pointing out the correspondences between the extracted metadata and the ontology properties. The output of the matching process is called an alignment. It contains a set of equivalence properties correspondences indicating which correspond to each other. Examples of these correspondences are shown in Figure 4. This alignment is saved and used later. Then, based on the identified correspondences, for each property (e.g., symptoms, signs) and, for each row (e.g., patients), RDF triples are generated.

```
ID_MUNICIP \equiv arbo:hasCity
DT_NOTIFIC \equiv arbo:dataOfNotification
```

Figure 4. Examples of correspondences between original data properties and the ARBO terms.

Data Load and Publication

The generated RDF dataset is persisted in an RDF store and made available on the web as linked data. This means that it is available for querying via a SPARQL endpoint.

Data Consumption and Visualization

The RDF dataset on arboviruses has a SPARQL endpoint that allows its consumption. Developers

have programmatic access to the data on arboviruses for use in their own applications. As an initial example of a consumption application, the arboviz application (described in Section 4.1), has been developed.

4 RESULTS AND EVALUATION

In this section, we describe some implementation and evaluation results.

4.1 Developed Tools

We have developed the data conversion process within a tool implemented in PHP. In this version, it is able to convert CSV files to the RDF model, using information from the knowledge domain of the data. Although in this work we have used the ARBO ontology and datasets provided by the state agency, the tool is able to receive as input any CSV file along with the domain ontology to be considered (any) in order to provide the data conversion. Thus, it may be used in any data domain.

Regarding the scenario illustrated in Figure 1 (part of the provided datasets), the tool is able to generate the RDF dataset for each one of the CSV files. The datasets refer to the years 2015, 2016 and 2017 and to the disease notifications for Dengue and Chikungunya fever.

As an illustration, we provide an excerpt from an RDF dataset with respect to the occurrences of Dengue in 2015 (Figure 5). The dataset is serialized in RDF/Turtle. In this example, there is one patient with related data. The patient refers to the resource *idoden:IDOMAL_0000603#0* (subject), which has two predicates and their respective objects: *arbo:has city*

http://siderg.com.br/arbo/ID_MN_RESI/LASTRO, and doid:has_symptom http://siderg.com.br/arbo/CEFALEIA.

We have implemented a data consumption application named as arboviz (arboviz, 2017). It was developed in PHP, and it consumes data from the RDF dataset with information about arboviruses occurrences in the state of Paraíba, Brazil. It uses a SPARQL endpoint to this end.

The main goal of arboviz is to provide easy and accessible information visualization, with explanatory texts and analytics generated from the data present in the produced RDF dataset. One of the produced views is depicted in Figure 6. It depicts the main symptoms, regarding dengue and chikungunya

```
@prefix idoden: <<u>http://purl.obolibrary.org/obo/</u>> .
@prefix arbo: <<u>http://siderg.com.br/arbo/</u>> .
@prefix doid: <<u>http://purl.obolibrary.org/obo/doid#</u>> .
idoden:IDOMAL_0000603#0
    a idoden:IDOMAL_0000603 ;
    arbo:hasCity <<u>http://siderg.com.br/arbo/ID_MN_RESI/LASTRO</u>> ;
    doid:hasSymptom <<u>http://siderg.com.br/arbo/CEFALEIA</u>/> .
```

Figure 5. Excerpt from a generated RDF dataset.

diseases. To this end, it uses a word cloud, which is built by considering the most cited symptoms in the RDF dataset. Each symptom is printed in a given font and scaled by a factor roughly proportional to its number of occurrences in the underlying dataset. Regarding dengue disease, the most referred symptoms are (properly ordered) the following: fever, headache, myalgia, arthralgia, arthritis, nausea, back pain and vomit. Regarding chikungunya, the most cited symptoms are (properly ordered) the following: fever, myalgia, headache, arthralgia, back pain, nausea, arthritis, and vomit.



Figure 6. Example of a Data View in the Arboviz App.

4.2 Evaluation

We have conducted two main types of evaluation to verify the effectiveness of the proposed approach and applications. The former regards evaluating if the ARBO ontology indeed makes difference when converting the data. The latter is concerned with the usefulness of the arboviz application and, consequently, the produced RDF data.

To verify the former claim, two experiments were done. Firstly, we performed a comparison among the domain terms which have been used to compose the ARBO ontology (Figure 7), shown in Table 1. In addition to the number of terms depicted in Table 1, we have also considered the number of common terms between the IDO and the ARBO ontology, what results in 03 terms. We observe that some domain terms are rather important to the composition of the final one (e.g., doid:hasSymptom), although most terms (70%) had to be indeed created in the ARBO ontology, in

accordance with recommendations provided by healthcare experts.

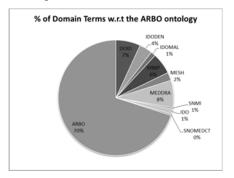


Figure 7. Number of Used Terms w.r.t the ARBO Ontology Composition.

We have also conducted an experiment to verify the degree of recall regarding the data conversion when considering some ontologies versus the ARBO one. In this particular evaluation, we used four CSV files regarding arboviruses notifications. The first one is identified as *dengue2015* and contains 30.359 rows. The second one is identified as *dengue2016* and contains 45.114 rows. The third dataset is named as *chikungunya2016* and is composed by 14.026 rows. The last dataset is called *chikungunya2017* and holds 884 rows. As domain vocabularies to be verified, we have used the IDODEN, IDO and ARBO.

We consider recall as the ratio of correctly found resources (true positives) over the total number of expected resources (true positives and true negatives) (Rijsbergen, 1979). To achieve the expected number of resources, we have produced gold standards regarding the RDF data generation for each evaluated vocabulary versus dataset to be converted. These gold standards have been manually produced by participants of our research group. The recall formula is presented in the following.

```
Recall(CorrectRes, ExpectedRes) = \frac{\#CorrectResources}{\#ExpectedResources}
```

Where

#CorrectResources is the number of correct returned resources (URIs);

#ExpectedResources is the total number of all possible resources (URIs) that could be generated.

A summary of the results regarding the recall measure along with the usage of IDODEN, IDO and ARBO vocabulary for the four datasets is shown in Figure 8. We are able to observe that the usage of a suitable domain vocabulary makes all the difference. In this work, we have defined a specific vocabulary by making reuse of recommended terms when possible. New terms which belong to health data sources have been defined in the ARBO Vocabulary, based on expert advice. As a result, it has covered almost 100% of the required data.




Figure 8. Recall w.r.t. the choice of a domain vocabulary on arboviruses.

In addition, we have invited some users to evaluate the arboviz application w.r.t. its usefulness. The user group was composed by a total of 24 persons by means of general users (56%), healthcare managers (22%) and healthcare professionals (22%). To perform the evaluation, they used the arboviz application and then they filled out a questionnaire.

They filled out a questionnaire stating their opinions on the interface usability, the provided information views and also on the ontology terms (in case of healthcare professionals). They were also asked to provide comments pointing out what they most liked or not, along with suggestions. Among the presented questions, four main ones are depicted in Figure 9 with their respective answers.

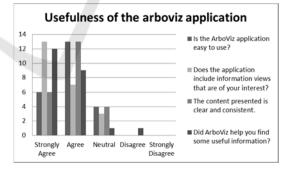


Figure 9. Evaluation of the arboviz application w.r.t. its usefulness.

In terms of easiness of use, information views and content presentation, the users provided a great impression. Particularly in terms of whether there is useful information, only two persons considered the application not providing that feature. In case of healthcare professionals, they were also asked if the ARBO vocabulary covers the major terms in the area. All of them confirmed that the ontology is complete w.r.t. the arboviruses domain area. Regarding what the users most liked, they said:" the application is simple and easy of finding information; the symptoms chart, which shows the symptoms associated with the body parts, is really interesting, the presented content is useful and integrates information from different sources in unified views". The biggest complaints were regarding the "lack of responsiveness of the application interface".

5 CONCLUSIONS AND FURTHER WORK

The publication and consumption of data on arboviruses is indeed an important issue. Based on a built domain ontology, we have developed an ETL data process, which provides publication and consumption of arbovirus related data and, consequently, facilitates their usage. Data published in RDF have potential to be used in many ways and to facilitate the creation of data-driven applications such as the described arboviz application.

Accomplished experiments show that our approach is promising. By using the proposed domain ontology, it is able to produce a recall measure regarding data conversion of almost 100% w.r.t. the source data. In addition, an evaluation carried out with real users showed that the arboviz application is useful since it provides kinds of information views that unify data by presenting them in different perspectives.

For future work, we intend to convert more real data on arboviruses and deal with other data analytics on them. In addition, the ARBO ontology will be exposed as a web service.

REFERENCES

- ARBO Documentation, 2017. Available at http://siderg.com.br/arboviz/ontology/views.php. Last access on December, 2017.
- Arboviz, 2017. Available at http://siderg.com.br/ arboviz/index.php. Last access on December, 2017.
- Bansal, S., Kagemann, S., 2015. Semantic Extract-Transform-Load framework for Big Data Integration. In *Computer* 48(3):42-50.
- Bioportal, 2017. Available at https://bioportal. bioontology.org/. Last access on December, 2017.
- Chun, S., MacKellar, B., 2012. Social Health Data Integration using Semantic Web. In *Proceedings of the* 27th Annual ACM Symposium on Applied Computing. SAC.

- Dragoni, M., Bailoni, T., Eccher, C.,Guerini, M., Maimone, R., 2017. A Semantic-enabled Platform For Supporting Healthy Lifestyle. In *Proceedings of the* ACM Symposium on Applied Computing. SAC.
- Fletcher, J., 2017. Arboviruses: Types, symptoms, and transmission. Available at https://www.medicalnewstoday.com/articles/318645.p hp. Last access on December, 2017.
- Gruber, T., 2009. Ontology. Encyclopedia of Database Systems, pp 1963-1965.
- Heath, T., Bizer, C., 2011. Linked Data: Evolving the Web into a Global Data Space, Morgan & Claypool Publishers. 1st edition.
- Kaieski, N., 2014. Vis-Saúde Uma metodologia para visualização e análise de dados de saúde pública. Master Thesis, UNISINOS.
- Lóscio, B., Burle, C., Calegari, N., 2017. W3C Data on the web best practices. Available at: https://www.w3.org/TR/dwbp/. Last access on December, 2017.
- LOV, 2017. Linked Open Vocabularies. Available at: https://lov.okfn.org/dataset/lov/. Last access on December, 2017.
- Ontograf, 2018. The Ontograf plugin. Available at https://protegewiki.stanford.edu/wiki/OntoGraf. Last access on January, 2018.
- Patients, 2018. Available at https://patientslikeme.com/. Last access on January, 2018.
- Pubmed, 2018. Available at https://www.ncbi.nlm.nih.gov/pubmed/. Last access on January, 2018.
- Rijsbergen, C., J., 1979. *Information Retrieval*, MA: Butterworths. Stoneham, 2nd edition.
- Sacenti, J., Fileto, R., 2014. LinkMapia: Uma Abordagem para Converter Dados Geográficos Livremente Anotados em Dados Ligados. In: X Escola Regional de Banco de Dados, 2014.
- Sure, York., Staab, Steffen., Studer, Rudi., 2009. Ontology Engineering Methodology. In Staab, Steffen & Studer, Rudi (eds.) Handbook on Ontologies. Springer-Verlag, Heidelberg, 2nd edition. ISBN 978-3-540-70999-2.
- Varela, V., 2016. Rastreamento endêmico da dengue, Zika e chikungunya via Android e sistema de informação geográfica (SIG). Undergraduate Work. UNB.