Oblivious Voting—Hiding Votes from the Voting Machine in Bingo Voting

Dirk Achenbach², Bernhard Löwe¹, Jörn Müller-Quade¹ and Jochen Rill² ¹Karlsruhe Institute of Technology, Karlsruhe, Germany ²FZI Research Center for Information Technology, Karlsruhe, Germany

Keywords: Electronic Voting, Ballot Secrecy, Bingo Voting.

Abstract: When designing an electronic voting scheme it is notoriously difficult to guarantee the secrecy of the vote as well as the correctness of the tally, even in the presence of a malicious adversary. Research in (offline) cryptographic voting schemes has largely relied on a trusted voting machine for guaranteeing security. We alleviate part of this trust requirement. Our scheme ensures the confidentiality of the vote even in the presence of an honest-but-curious voting machine. We improve on Bohli et al.'s Bingo Voting scheme (Bohli et al., 2007). Bingo Voting already guarantees the correctness and public verifiability of the election in spite of a malicious voting machine. The voting machine learns the voter's input however, and is trusted not to violate ballot secrecy. Our novel construction's output is identical to that of Bingo Voting. We devise an electro-mechanical Physical Oblivious Transfer (pOT) device to remove that trust requirement by hiding the voter's choice from the voting machine. The pOT device is realised in such a way that the voter merely operates a button to express her choice. Our construction is thus particularly user-friendly.

1 INTRODUCTION

Advances in electronic voting systems increase convenience, but imperil the foundation of democracy.

There is a strong tendency to migrate formerly "analogue" systems to digital systems to increase effectiveness and reduce costs. Elections are no exception. Indeed, counting votes by hand is error-prone and does not scale well. By contrast, machines do not suffer from oversights and never tire. However, as their performance scales well, their damage potential does also. For a malicious adversary bent on rigging an election, voting machines are a prime target.

Research in cryptographic voting schemes addresses this issue. Indeed, a number of schemes have been proposed that produce a provably-correct tally even if the voting machine is compromised (Bohli et al., 2007; Chaum et al., 2009). On the other hand, they do not hide the voter's choice from a potentially corrupted voting machine. This neglect seems unreasonable as voting machines are often made from general-purpose memory-programmable computers and thus pose an easy target for an adversary (Feldman et al., 2006). Such a weakness is deemed unavoidable, as the device that receives the voter's input naturally is aware of it. But for a voter to resist coercion, the secrecy of her vote is essential. Many security notions for coercion resistance in presence elections consequently assume that the machine that handles the user's input is trusted.

Further, to achieve coercion resistance one must design electronic voting schemes such that no adversary can discern information about any voter's behaviour, even in the long run. Thus, all data that is published must have everlasting privacy, i.e. be perfectly secret.

Another concern when designing electronic voting schemes is usability. Voting schemes that require the voter to calculate some integer or to navigate an intricate user interface may be of academic interest, but are not well-suited for real-world elections where people are bound to make mistakes (Chaum et al., 2010). Only a simple point-and-push interface guarantees that the voter actually votes as intended. We limit the scope of this work to schemes that allow for such interfaces.

We address the above-mentioned concerns by introducing an architecture where the trust is distributed among several components with very limited functionality—they do not have to be capable of general-purpose computation—and where an honestbut-curious voting machine can not glean any knowledge about the voter's choice. To cast a vote, the voter pushes the mechanical button that is associated with

Achenbach, D., Löwe, B., Müller-Quade, J. and Rill, J.

Oblivious Voting-Hiding Votes from the Voting Machine in Bingo Voting.

DOI: 10.5220/0005964300850096

In Proceedings of the 13th International Joint Conference on e-Business and Telecommunications (ICETE 2016) - Volume 4: SECRYPT, pages 85-96 ISBN: 978-989-758-196-0

Copyright © 2016 by SCITEPRESS - Science and Technology Publications, Lda. All rights reserved

Voting Receipt	P_1	1234523134
	P_2	7634875451
	P_3	3422335718

Figure 1: A Bingo Voting receipt. The numbers printed next to the candidates are chosen uniformly at random. Yet, only one of them has been drawn in the presence of the voter.

her choice. An electro-mechanical principle then ensures that the rest of the machine is unaware of *which* data it processes. To the best of our knowledge, we are the first to address the privacy of the voter's choice in light of a passively corrupted voting machine in this setting. Our work is an improvement over the Bingo Voting (Bohli et al., 2007) scheme.

Bingo Voting in a Nutshell. Bingo Voting is a protocol for presence elections. Before the actual election, for each candidate a number of dummy votes is prepared. A dummy vote is a number drawn uniformly at random. To cast a vote, the voter marks her choice on a designated voting machine. The machine then generates a receipt for the voter with the name of all candidates and a random number next to it: a dummy vote next to each candidate the voter did not vote for and a fresh random number for the candidate of choice. For the chosen candidate a fresh number is generated from a trusted and observable random number generator, e.g. a bingo cage (hence the name). All receipts generated in this manner are published after the election. The final tally is obtained by counting the number of dummy votes not used and thus inferring the number of fresh votes a candidate received. The trick behind the scheme is that *during the casting process* the voter can observe that the candidate she voted for is assigned a fresh random number. As dummy votes and fresh randomness are indistinguishable after the fact, the receipt is of no use to an outside adversary and hence Bingo Voting is receipt-free (see Figure 1). The voting machine learns the voter's choice, however, and must be trusted not to leak that information.

Oblivious Bingo Voting. We propose a remedy for this weakness by employing a second device: *physical oblivious transfer* (Physical Oblivious Transfer (pOT)). The central idea is that the voter selects between "fresh" and "dummy" randomness using the pOT device and thus leaves the voting machine oblivious as to which kind of "randomness" was selected. Hence, the voting machine cannot tell which candidate was voted for. We believe this idea of using a mechanical device to shield information from a potentially untrusted machine is of independent interest for the design of cryptographic schemes.

1.1 Our Contribution

We present a novel protocol for a "point and push" type electronic voting machine. In addition to producing a provably-correct tally, our scheme ensures that no single component can learn the voter's choice. To the best of our knowledge, this is the first protocol with such a guarantee.

More concretely, our construction is an extension to Bohli et al.'s Bingo Voting (Bohli et al., 2007). In Bingo Voting, the voting machine learns the voter's input and thus can easily determine the voter's choice. Thus, the scheme is only coercion resistant if one assumes the voting machine can be trusted not to record the voters' inputs.

We use a physical principle to conceal the voter's input from the voting machine. The voter selects one of two candidate ciphertexts using a *physical oblivious transfer* (pOT). The selected ciphertext determines the vote while keeping the voting machine oblivious as to which vote is cast. We discuss a possible realisation of such a pOT device. An isolated printing device finally outputs a receipt identical to the one provided to the voter in the Bingo Voting scheme.

Our scheme allows for a fixed ordering of the candidate list which will be presented to every voter, as it is mandated by law in several countries (e.g. Germany).

To make our idea work in the concrete setting, we need another primitive, blind commitments. We give a definition of the primitive and propose a realisation.

This work is structured as follows. After reviewing related work in this section, we discuss preliminaries in Section 2. Namely, we introduce two major building blocks, blind commitments and physical oblivious transfer. In Section 3 we give a short introduction to Bingo Voting. We present our construction in Section 4. Section 5 concludes.

1.2 Related Work

Related work on electronic voting can roughly be divided into two categories: protocols which are executed offline in a voting booth on dedicated machines, and protocols which are run on general-purpose machines in a decentralised manner (e.g. over the Internet). In an online setting, coercion resistance is generally much harder to achieve than offline (one reason is that a coercer can literally look over the voter's shoulder). It requires very different mechanisms to achieve the same level of coercion resistance or correctness in an online setting. As our scheme is offline, we only address related work on offline voting. Also, there are numerous voting schemes used in practice (both online and offline) whose main design goals do not include security. These schemes are not cryptographic and can often trivially be broken. We only address cryptographic voting protocols.

- In PEVS (Based et al., 2012), Based et al. ensure coercion resistance by allowing the voter to generate an unbounded number of key pairs. They get signed by the voting authority using a blind signature. The adversary cannot know which key pair was actually used to vote. The scheme requires the voting machine to be trusted however, since it can collude with the adversary and use a specific key to cast the vote (e.g. always the first). Also, the scheme is not robust against a passively-corrupted voting machine, as the voting machine can simply observe the keys the voter used.
- Split-ballot voting (Moran and Naor, 2010) addresses the requirement to trust one single voting authority. The basic scheme does not involve a voting machine, however. It requires the voter to perform a modular addition on paper to split her vote. It seems a strong assumption that every voter is capable of such a feat. However, implementing the operation on a voting machine to simplify the voting process, again requires trust in the voting machine, since it will know how the voter split his vote among the ballots. Similar to our scheme, in order to achieve everlasting security, they also jointly compute commitments and encryptions of their reveal information.
- BeleniosRF (Cortier et al., 2015) is an extension to Helios (Adida, 2008) to achieve strong receiptfreeness (even a malicious voter cannot prove how she voted). To achieve that, Cortier et al. use "signatures on randomisable ciphertexts", a cryptographic primitive introduced by Blazy et al. (Blazy et al., 2011). It makes possible that the voting machine can re-randomise the encrypted and signed vote of the voter, as well as its signature, before publishing the vote. This way, a voter cannot identify her published vote. However, a passively corrupted voting machine can learn the individual votes since it must encrypt them. Also the scheme also does not offer everlasting security.
- Selene (Ryan et al., 2015) aims to simplify the interface for the voter to allow her to easily verify that her vote was counted correctly. To achieve that, Selene publishes the vote in the clear and assigns each voter a tracking number which she can use to verify that her vote was counted correctly. Ryan et al. argue that a voter can mitigate coercion by lying to an adversary about her tracking number. However, as with other voting schemes, the voting machine learns the individual votes, since it has to encrypt them.

• Scantegrity II (Chaum et al., 2009; Chaum et al., 2010) is a coercion resistant voting scheme which has been used for a municipal election at Takoma Park. It is based on a scanner and uses verification codes for end-to-end verifiability. The coercion resistance has been proven. However, the polling station, the server which creates the verification codes, and the printing service, have to be honest.

2 PRELIMINARIES

In this section, we give an overview of our notation and introduce *blind commitments*, which are a main building block of our construction.

2.1 Notation

In this section, we give an overview about the notation we use in this paper. We consider an election with n_P parties (candidates) p_i and n_E electors (voters) e_j : $P := \{p_i\}_{i=1}^{n_P}$ and $E := \{e_j\}_{j=1}^{n_E}$. To avoid confusion, we use the index variable *i* in the context of one voter's choice and *j* to differentiate between different voters. We rely on the trustworthiness of an authority with n_A members. As long as less than *k* members are corrupted, the group is trustworthy, where *k* is a security parameter of the threshold encryption scheme we use in the following chapters. For the authority members we use *l* as the index variable. Each authority member a_l owns a public verification key s_l for verifying signatures.

Further, c is a commitment, u and v are ciphertexts, and N and R are random numbers. g and h are public parameters of a Pedersen commitment scheme (Pedersen, 1992). C, C', D, and D' are 3-tuples containing a commitment c and two ciphertexts u and v.

2.2 Blind Commitments

For protecting the privacy of the votes in the presence of a corrupted voting machine, we introduce a new primitive *blind commitments*. Cryptographic commitments allow a sender to commit to a value without revealing it to the receiver of the commitment. He can then later send unveil information to unveil the value. Commitments are required to be *hiding* as well as *binding*—a commitment may not reveal its contents before it is unveiled by the sender, while also only allowing the sender to unveil to the value he committed to. We extend this standard notion of commitments to *blind* commitments whose content and unveil information is encrypted and not known to a single person. The unveil information is kept in encrypted form so that the voting machine cannot unveil on its own. This is similar to the technique used by Moran et al. (Moran and Naor, 2010). By using perfectly-hiding commitments, one can then achieve everlasting security for the public data. Our intent is to create the blind commitments in a distributed computation. We require the following properties from a blind commitment:

Definition 1 (Homomorphic Encryption, Homomorphic Commitment). Let enc(m, r) be an IND-CPA secure homomorphic encryption scheme, encrypting message m with randomness r. Let enc(m) be the same scheme without explicit mention of the randomness.

Let com(m, r) be a perfectly hiding and computationally binding homomorphic commitment scheme, committing on message m with randomness r. Let com(m) be the same scheme without explicit mention of the randomness.

For messages m, m' with randomness r, r', we re*quire that there exist operations* $+, \cdot, \circ$ *such that*

- $enc(m,r) \cdot enc(m',r') = enc(m+m',r+r').$
- $\operatorname{com}(m,r) \cdot \operatorname{com}(m',r') = \operatorname{com}(m+m',r+r').$
- $\operatorname{com}(m, r) \circ r' = \operatorname{com}(m, r + r').$

Definition 2 (Blind Commitment). We call C := $bCom(m, r_1, r_2, r_3) = (c, u, v) a$ blind commitment *on* a message m with randomness r_1, r_2, r_3 , where

- $c := com(m, r_1)$ is a perfectly hiding and computationally binding commitment on message m using randomness r_1 ,
- $u := \operatorname{enc}(m, r_2)$ is an encryption of the message m using randomness r_2 , and
- $v := enc(r_1, r_3)$ is an encryption of randomness r_1 using randomness r₃.

Let bCom(m) be the same scheme without explicit mention of the randomness.

We call a pair of blind commitments (C, C') := $(bCom(p_i, r_1, r_2, r_3), bCom(N_{i,j}, r'_1, r'_2, r'_3))$ a commit*ment pair* on a candidate p_i and a dummy vote $N_{i,j}$.

During the tallying, the blind commitments have to be shuffled. To achieve that, all three parts c, u, and v of each commitment have to be re-randomisable. We can achieve this, using the homomorphic properties of both the encryption and the commitment scheme.

Definition 3 (Re-randomisation). Let C = (c, u, v) = $bCom(m, r_1, r_2, r_3)$ be a blind commitment to message m with randomness r_1, r_2, r_3 . Let r_4, r_5, r_6 be fresh random values, and let 0 be the neutral element for +. We define

re-rand
$$(C, r_4, r_5, r_6) := (c', u', v')$$

with

$$c' := c \circ r_4 = \operatorname{com}(m, r_1 + r_4)$$

$$u' := u \cdot \operatorname{enc}(0, r_5) = \operatorname{enc}(m, r_2 + r_5)$$

$$v' := v \cdot \operatorname{enc}(r_4, r_6) = \operatorname{enc}(r_1 + r_4, r_3 + r_6)$$

Thus, re-rand(bCom $(m, r_1, r_2, r_3), r_4, r_5, r_6) =$ $bCom(m, r_1 + r_4, r_2 + r_5, r_3 + r_6).$

Definition 4 (Indistinguishability of Re-randomisations). We require that re-rand (C, r_4, r_5, r_6) is indistinguishable from a blind commitment to any different value, i.e. for any messages m,m' and randomness $r_1, r_2, r_3, r_4, r_5, r_6$ there exists randomness r_7, r_8, r_9 such that re-rand(bCom $(m, r_1, r_2, r_3), r_4, r_5, r_6)$ is indistinguishable to $bCom(m', r_7, r_8, r_9)$.

The correctness of the shuffle is proven by using shadow mixes (Adida, 2008).

As already mentioned, we need to create the encryptions and commitments in a distributed way. Using a threshold encryption scheme, we can generate the encryptions in a distributed way easily. It is not immediately clear how to create the blind commitments in a distributed way at the same time. (In a nutshell, a threshold encryption scheme is a public-key cryptosystem with a shared secret key sk_l and a common public key pk_T . To decrypt, a threshold number of "share holders" (of the secret key) have to come together.)

We instantiate the commitment scheme with the Pedersen commitment scheme (Pedersen, 1992) and the encryption scheme with a compatible threshold encryption (e.g. as described by Cramer et al. (Cramer et al., 2001)). We then exploit the homomorphic property of those schemes. Using these tools, we create the blind commitments. During the pre-voting phase the authorities generate n_E blind commitments on random numbers $N_{i,i}$ for every candidate p_i .

Let g and h be the generators for a Pedersen commitment. Each authority member a_l generates

$${}^{(a_l)}_{i,j} := \operatorname{com}(N^{(a_l)}_{i,j}, R^{(a_l)}_{i,j}) = g^{N^{(a_l)}_{i,j}} h^{R^{(a_l)}_{i,j}}$$

where $1 \leq i \leq n_P$, $1 \leq j \leq n_E$, and $1 \leq l \leq n_A$, as well as the ciphertexts

$$u_{i,j}^{(a_l)} := \operatorname{enc}(N_{i,j}^{(a_l)}) \text{ and } v_{i,j}^{(a_l)} := \operatorname{enc}(R_{i,j}^{(a_l)}).$$

The product

с

$$c_{i,j} := \operatorname{com}(N_{i,j}, R_{i,j}) \\ = \operatorname{com}(\sum_{l=1}^{n_A} N_{i,j}^{(a_l)}, \sum_{l=1}^{n_A} R_{i,j}^{(a_l)}) \\ = \prod_{l=1}^{n_A} c_{i,j}^{(a_l)}$$

is the commitment on the dummy vote $N_{i,j}$. The two products

$$u_{i,j} := \operatorname{enc}(N_{i,j}) = \operatorname{enc}(\sum_{l=1}^{n_A} N_{i,j}^{(a_l)}) = \prod_{l=1}^{n_A} u_{i,j}^{(a_l)}$$
$$v_{i,j} := \operatorname{enc}(R_{i,j}) = \operatorname{enc}(\sum_{l=1}^{n_A} R_{i,j}^{(a_l)}) = \prod_{l=1}^{n_A} v_{i,j}^{(a_l)}$$

are the corresponding encrypted unveil information. If at least one authority member keeps her choice private, the value of $N_{i,j}$ and $R_{i,j}$ can not predicted.

Additionally, for each commitment $c_{i,j}$, a second blind commitment on the candidate to which the dummy vote belongs is created in the same fashion.

With this construction, no subgroup with less than *k* authority members can predict information about the dummy votes.

2.3 Physical Oblivious Transfer

In traditional elections, the trust in the integrity and confidentiality of ballots relies on sealed ballot boxes. Cryptographically speaking, an intact mechanical seal serves as a trust anchor for the voting protocol. Indeed, many cryptographic schemes also use *tamperproof hardware* as their setup assumption (Katz, 2007; Moran and Segev, 2008). The idea is to exploit a physical property of a device that no adversary can violate. We propose such a device—*physical oblivious transfer* (pOT)—with two inputs and one output. The pOT outputs exactly one of its two inputs and also obscures which input was selected. The decision which of the two inputs to take is made by the voter who operates a physical button to indicate her decision.

The name for the device is inspired by the *oblivious transfer* (OT) cryptographic primitive (Kilian, 1988). Here, the receiver selects which of the inputs to receive, without learning the other input, while the sender never learns which of the inputs was delivered.

We imagine the pOT device to be realised in a electromechanical fashion. On the electrical side, it is constructed like an optocoupler, but with two sending diodes (see Figure 2). One of the diodes is covered by a screen. By pushing a button, the voter moves the screen from one diode to the other. Constructed this way, the pOT acts as a galvanic isolation between the input and the output pins. As both diodes are connected and consume power, the sender cannot gain any knowledge on which input is delivered.

3 BINGO VOTING

We first describe the original Bingo Voting scheme as it is outlined by Bohli et al. (Bohli et al., 2007). Bingo Voting aims to provide both a secure and verifiable voting mechanism as well as coercion resistance to the voters. The main idea is that each voter is given a receipt for her elected candidate as well as a receipt *for every other candidate* (so called "dummy votes"). This ensures that the voter can, on the one hand, verify that her vote was counted correctly, and on the other hand,

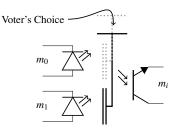


Figure 2: pOT device: The device functions similarly to an optocoupler. On the left, two diodes (permanently) send messages m_0 and m_1 . On the right, there is a phototransistor. One of the diodes is screened. When the voter selects a vote, she moves the screen from one diode to the other.

present a receipt for any candidate. Both the dummy votes, as well as the real vote of the voter will be published on a public bulletin board and are represented by a unique number. The tallying and the separation from the dummy votes from the real votes will be performed by cryptographic means. This is done by choosing the dummy votes out of a pool of numbers chosen uniformly at random and committing to them before the actual voting takes place. The number to represent the voter's actual vote is be generated in the voting booth, where the voter can witness its "freshness". To get the number of votes per candidate, the scheme will determine the number of unused dummy votes, since when a candidate receives a vote, a dummy vote is left unused. In the following we describe the scheme in more detail. We assume a poll with n_P candidates and n_E voters.

3.1 **Pre-voting Phase**

Before the election, the voting machine generates n_E random numbers $N_{i,j}$ for every candidate p_i resulting in $m := n_P \cdot n_E$ pairs $(N_{i,j}, p_i)$ of random numbers and candidates (dummy votes). Unconditionally hiding commitments $c_{1,1}, \ldots, c_{n_P,n_E}$ to these pairs are computed with $c_{i,j} = \text{com}((N_{i,j}, p_i), r_{i,j})$ where $r_{i,j}$ denotes a fresh random coin. The commitments are shuffled and published on a public bulletin board. Further, it is proven that the dummy votes are equally distributed among the candidates.

3.2 Voting Phase

In order to cast a vote, the following steps are performed.

- The voter enters her choice into the voting machine.
- A trusted random number generator generates a fresh random number R_j (it must be visible to the voter) and transfers it to the voting machine. Note

that these random numbers are indistinguishable from the precalculated dummy votes.

- The voting machine uses the fresh number for the selected candidate and draws a random dummy vote for all other candidates from the pool of dummy votes for that candidate. (Each dummy vote is only used once.)
- The voting machine prints a receipt containing the dummy votes as well as the fresh number.
- The voter verifies that the fresh number is assigned to the candidate she voted for.

Even though the voter receives a receipt for her vote, an outside person (e.g. a coercer) can not distinguish the fresh number from the dummy votes and thus can not tell which candidate the vote was cast for. Since the voter knows which one of the numbers on the receipt was generated freshly, she can check if that number also appears on the public bulletin board afterwards.

3.3 Post-voting Phase

After the election, the voting machine publishes the results together with a proof of correctness on a public bulletin board. The published data consists of

- the final outcome of the poll,
- a lexicographically sorted list of all receipts issued to voters,
- a list of all unused dummy votes with the respective reveal information, and
- non-interactive zero-knowledge proofs that each unopened dummy vote was indeed used on one receipt.

The voters can verify the correctness of the election by checking if their individual receipt is included in the list of all receipts and by checking whether the number of unopened commitments is as expected (that is, for every vote cast, one dummy vote will be left unused).

3.4 Assumptions

For correctness, Bingo Voting relies only on the trustworthiness of the random number generator. However, since the voting machine learns the voters inputs, ballot secrecy requires that the voting machine is fully trusted.

4 OUR CONSTRUCTION

In this section we introduce our construction. It is based on a modularisation of the original Bingo Voting protocol. First we give a brief summary of the protocol and our goal. We then describe the components of our construction in detail. The public output of our scheme is identical to that of the original protocol. Thus, we inherit the correctness and security properties of the original Bingo Voting construction.

4.1 Basic Idea

In the original Bingo Voting construction the voting machine itself is trusted to keep the secrecy of the ballot. It is aware of the dummy votes $N_{i,j}$ and the fresh random number R_j , and it thus learns the choice of the voter. With this information, the voting machine can not only reconstruct the voter's choice, but it also has the ability to determine interim election results.

The general idea behind our construction is to shield the voter's choice from the voting machine. In particular, we deal with an untrusted voting machine by letting it only handle encrypted information. Any public data is—like in the original scheme unconditionally hidden. Private data is protected by a computationally hiding (encryption) scheme. The voting authorities only take part in the process during the pre- and post-voting phases. We mainly use three techniques:

- 1. During the pre-voting phase the commitments to the pairs of candidate and dummy vote are computed jointly and blindly by the authorities a_l .
- 2. The encrypted unveil information for these commitments is also jointly and blindly generated using an additive homomorphic threshold encryption scheme.
- 3. The voter chooses her vote using a mechanism that hides the actual choice from the rest of the machine.

As the unveil information for all commitments is encrypted and has never been revealed, the voting machine cannot unveil the precomputed commitments and thus cannot calculate intermediate results of the election by the commitments alone. Additionally, since *both* the commitments, as well as the encrypted reveal information are jointly and blindly computed using a k-out-of-n threshold encryption scheme, k members of the authorities are required to decrypt the unveil information. (For details see Sections 2.2 and 4.3.)

Our construction keeps the choice of the voter hidden from all components. We achieve this by using an electro-mechanical pOT device to select between an encrypted dummy vote and an encrypted fresh random number (and also an encrypted 1 versus an encrypted 0). The component used to "evaluate" the pOT has no computational power itself and only makes the final result available to the other components. Because dummy votes and "fresh" randomness are indistinguishable, no component has a way of determining the voter's choice. We describe a possible realisation of pOT in Section 2.3.

For the receipt to be printed, we envision a printing device to which each of the voting authorities can input their keys for the threshold encryption scheme in form of a security token. The printing device will then use these tokens to jointly decrypt the dummy votes and the fresh random number. At this point, the printing device does not learn the choice of the voter since the dummy votes are indistinguishable from the fresh random numbers of the Random Number Generator. During the tallying we publish the same information as in the Bingo Voting scheme. When a commitment has to be revealed (i.e. as it is the case with dummy votes), the voting authorities will decrypt the corresponding reveal information jointly. Note that, because we use a threshold encryption scheme, no single voting authority can unveil commitments by itself. As it is the case with the original Bingo Voting scheme, all votes will be shuffled and re-randomised before being published.

4.2 A Modular Voting Protocol

The original Bingo Voting protocol introduced a separation between the random number generator and the voting machine to ensure correctness of the result in spite of a corrupted voting machine. We build upon this idea and further separate the protocol (see Figure 3). In particular, we separate the voting machine into an input device, a storage device, and a separate printing device. The input device is used to select a vote (using our novel pOT mechanism), the storage device stores the precomputed blind commitments, while the printing device eliminates the need for the voting machine to decrypt votes. We also use the random number generator from the Bingo Voting scheme in the same way. Further, we define several small components for very specific tasks: an append box, a split box, and a re-randomisation box. The append box appends a fixed string to its input. The split box is its counterpart: It receives an input and outputs the split parts on different channels. The re-randomisation box re-randomises a ciphertext. All these components are assumed to be dedicated hardware devices with a very distinct functionality. They are thus easy to build and verify. We assume them to be trusted, thus removing the trust assumption from the entire machine and distributing it among the components. This is not only a reduction in scope, but also in complexity. The assumption is reminiscent of standard tamper-proof hardware assumptions (Katz, 2007; Moran and Segev, 2008). We assume a dedicated channel between each of the components.

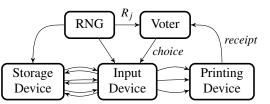


Figure 3: We separate the voting protocol into four main components: a storage device, used to store the blind commitments calculated during the pre-voting phase; an input device, used to perform the actual voting based on an oblivious transfer mechanism; a printing device, used to print the receipts; and a random number generator to provide fresh randomness during the vote. In this example, the voter has three options to choose from.

The Storage Device. The central element of our modular voting machine is the storage device. Only this part stores data permanently. All other parts need not keep state. In the pre-voting phase the pairs of blind commitments

$$\begin{aligned} (D_{i,j}, D'_{i,j}) &= (bCom(p_i), bCom(N_{i,j})) \\ &= ((c^{(D)}_{i,j}, u^{(D)}_{i,j}, v^{(D)}_{i,j}), \\ &\quad (c^{(D')}_{i,j}, u^{(D')}_{i,j}, v^{(D')}_{i,j})) \\ &= ((com(p_i, r), enc(p_i), enc(r)), \\ &\quad (com(N_{i,j}, r'), enc(N_{i,j}), enc(r'))) \end{aligned}$$

are stored on the storage device. Figure 4 is a symbolic representation of all data stored on the storage device. For each expected voter j and each candidate i an entry is generated. We call all entries for a voter j a set. For each possible candidate, there is a dedicated channel from the storage device to the input device, over which the actual voting can be performed.

The Random Number Generator. The Random Number Generator (RNG) has similar functionality as in the Bingo Voting scheme. During each voting process, it creates a "fresh" random number R_i and displays it to the voter. This random number will then be used for the candidate of the voter's choice, instead of the precalculated dummy vote. Instead of sending the fresh random number R_i as plaintext to the voting machine, the RNG sends R_j in encrypted form to each pOT in the input device and $C_{i,j}$ and $C'_{i,j}$ (see Figure 4) to the storage device. The public key pk_T , used for this encryption, is the same as it has been used for the blind commitments (see Section 2.2). We envision a dedicated channel from the RNG to each pOT instance. In order to save the fresh random number, the RNG also has a link to the storage device (see Figure 5). We point out that, since the RNG generated the fresh random number (and thus can distinguish it from dummy votes) it can break the security of the

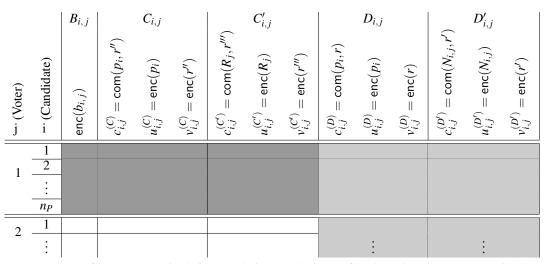



Figure 4: The contents of the storage device before and during the election. Before the voting phase, $n_E \cdot n_P$ (with $1 \le j \le n_E$ and $1 \le i \le n_P$) entries are stored on the storage device. These entries consist of blind commitments on the candidate (*D*) and the corresponding dummy vote (*D'*) (light grey). During the election, additional information is stored: the encrypted information whether a dummy vote was used (*B*), a blind commitment on the candidate *i* (*C*), as well as a blind commitment on the fresh random number which was used for the selected candidate (*C'*) (dark grey).



 $(bCom(p_{n_P}), bCom(R_j))$

Figure 5: The random number generator has two outputs: first, it outputs an encryption of the fresh random number to the input devices, second it outputs a blind commitment to the random number to the storage device.

protocol. Thus, similar to the original Bingo Voting scheme, we require the RNG to be trusted. However, to improve upon this, the generation of the random numbers can also be done in a distributed manner with several random number generators, as it is done with the blind commitments and multiple authorities. Then, it would be possible to maintain security, as long as one source of randomness is uncorrupted. We leave this for future work.

Append-*x* **Box, Re-Randomisation Box, and Split Box.** In order to control the flow of information between the main components of the voting machine, we use small, state-less devices (see Figure 7).

One device (*Append Box*) appends an encryption of a 1 or an encryption of a 0 to each message it receives.

Note that the device does not necessarily need to encrypt these two values every time, since encryptions can be precomputed and encoded into the device as a fixed string (which will be re-randomized later on). We call the two versions of this device "append-1 box" and "append-0 box".

The second device (*Split Box*) splits an input tuple into its parts and sends each part to a dedicated component.

The third device (*Re-Randomisation Box*) rerandomises ciphertexts. On input $(enc(m_1, r_1), enc(m_2, r_2))$ it chooses uniformly at random $\bar{r_1}$ and $\bar{r_2}$ and outputs a tuple of ciphertexts containing the same plaintext: $(enc(m_1, r_1) \cdot enc(0, \bar{r_1}), enc(m_2, r_2) \cdot enc(0, \bar{r_2})) = (enc(m_1, r'_1), enc(m_2, r'_2)).$

Such devices have a very limited and fixed functionality. Thus, we assume them to be easy to build and to verify and therefore trustworthy.

Input Device with Physical Oblivious Transfer. The input device consists of one Physical Oblivious Transfer (pOT) module for each candidate. We describe a possible realisation of a pOT in Section 2.3. Each of these modules takes two inputs: the first input is an encryption of the fresh random number generated by the RNG. The second input (the standard selection) is an encryption of the dummy vote as it is stored in the storage device (see Figure 6). Both of these values are marked (by appending an encrypted 0 or a 1, respectively). Afterwards, the tuples are rerandomised. When voting for a specific candidate, the voter advises the corresponding pOT module for that



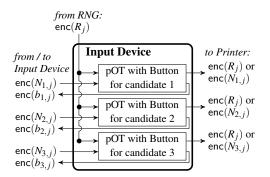


Figure 6: Our input device consists of one pOT module per candidate. Each module receives two inputs: and encrypted dummy vote and encrypted fresh random number. See Figure 7 for details.

candidate to select the fresh random number instead of the encrypted dummy vote. As per the construction of the pOT module, the storage device cannot learn whether the dummy vote or the fresh randomness was selected, and thus will not know for which candidate the vote was cast. The outputs of all these pOT modules are processed by split boxes. The first part is sent to the printing device, where it is used to print out the receipt. The second part is sent to the storage device, where it is used to produce the tally.

Printing Device. The printing device's task is to create a receipt identical to the receipt used in the original Bingo Voting scheme. It has the list of candidates stored internally and receives encrypted random numbers from the input device. They arrive in the order of the list of candidates, but need to be decrypted prior to printing. To this end, the printing device is supplied with security tokens that hold copies of the authority's decryption keys. They jointly decrypt the random numbers without revealing their keys (see Figure 8). We point out that the printing device is unaware of the origin of the random numbers and thus cannot break the confidentiality of the vote even given access to the decryption tokens. To deter attempts at stealing the security tokens, the printing device is to be placed in a secure container. Further, for each voting machine, different keys are to be used. This way, a potential theft of the security tokens has a limited effect (similar to that of an broken ballot box).

4.3 **Pre-voting Phase**

In the pre-voting phase the keys of the threshold encryption scheme are created and distributed. Every authority member publishes the public key of her signing key s_l with $1 \le l \le n_A$. After this step $n_P \cdot n_E$ blind commitment pairs to the dummy votes $(D_{i,j}, D'_{i,j})$ with $1 \le i \le n_P$ and $1 \le j \le n_E$ are created in a distributed

manner (see Section 2.2). When all commitment pairs are created, each authority member signs the published data and publishes the signature as well. (Recall that only the commitments are published—the encrypted unveil information stays private.)

After the pre-computation the voting machine is prepared and the commitment pairs on the dummy votes $(D_{i,j} D'_{i,j})$ are stored on the voting machine. Furthermore, each authority member provides the printing device with a secure hardware module that contains her secret decryption key.

4.4 The Execution of the Voting Protocol

Recall that during the pre-voting phase, we store a set of commitment pairs $\{(D_{i,j}, D'_{i,j})\}_{i=1}^{n_p}$ for each expected vote $1 \le j \le n_E$ on the storage device (see Figure 4). During each individual voting process by voter *j*, for each candidate *i* two additional data components are stored on the storage device: commitment pairs $(C_{i,j}, C'_{i,j})$ and encryptions of bits $b_{i,j}$. An entry (i, j) with $1 \le i \le n_P$ consists of the blind commitment pair $(D_{i,j}, D'_{i,j})$ on the dummy vote $N_{i,j}$ (and the corresponding candidate), a blind commitment pair $(C_{i,j}, C'_{i,j})$ on the fresh random number R_j (and the corresponding candidate) created by the RNG during the election, and an encrypted bit $b_{i,j}$ which contains the information whether the dummy vote has been used (b = 1) or not (b = 0).

During the beginning of the voting process, the storage device sends one element of the set of encrypted dummy votes $(\{u_{i,j}^{(D')}\}_{i=1}^{n_p})$ to each pOT instance of the input device via its n_P dedicated channels (one dummy vote per candidate). On their way, these encrypted values are fed through an "append-1 box" and re-randomised. At the same time the RNG sends the encrypted fresh random number R_j to each pOT. On its way to the pOT an encrypted 0 is attached by an "append-0 box" and—both—re-randomised by a "re-randomisation box". Also, the RNG creates $\{(C_{i,j}, C'_{i,j})\}_{i=1}^{n_p}$ and sends them to the storage device.

By appending an encrypted 0 to all fresh random numbers and an encrypted 1 to all dummy votes, they allow the authorities (which possess the decryption keys) to distinguish which dummy votes were used and which were not.

Now, the voter makes her choice and votes for one candidate by pressing a button on the input device. Afterwards, the voter confirms her choice by pressing a *cast vote button*. This causes all of the pOT instances to be evaluated. For the candidate the voter has selected, the fresh random number is requested from the pOT module. For all other candidates, the

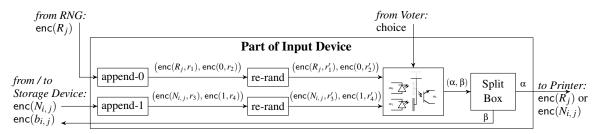


Figure 7: Physical Oblivious Transfer (pOT) module: Both inputs are amended with an encryption of a 0 or a 1, respectively and re-randomised.

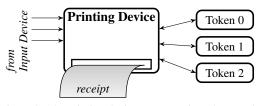


Figure 8: The printing device uses security tokens to decrypt the encrypted random numbers, obtained by the input device through the pOT mechanism. The security token store the key securely and are able to decrypt.

dummy vote is used. The RNG displays the fresh random number it generated, so that the voter can verify that it matches the number which appears on the receipt later on. After selecting the candidate the output $(\operatorname{enc}(R_j), \operatorname{enc}(b_{i,j}))$ for the chosen candidate and the outputs $(enc(N_{i,j}), enc(b_{i,j}))$ for all other candidates are sent to a "split box". There, the first part is sent to the printing device and the second part is sent back to the storage device to mark which dummy votes were used and which were not.

The printing device then uses the authority members' security tokens to decrypt each $enc(N_{i,i})$ (and one $enc(R_i)$) and prints the results next to the corresponding candidate name p_i . The voter verifies that the number displayed on the RNG is assigned to the party she intended to vote for. If this is not the case, the voter has to protest immediately (Bohli et al., 2007). When the voter is satisfied with the receipt, it is published on a public bulletin board using a commercially available data diode hardware appliance.

4.5 Tally

To compute the tally, the authority members process the entries of the storage device. In the following, we do not consider the unused dummy votes. They can be (mixed and) unveiled to show they have never been used. During the election phase, dummy votes (D, D')are completed with commitment pairs to the used fresh random number (C') and the corresponding candidate (C) and an encryption of a bit $(b_{i,i})$ which indicates whether the dummy vote has been printed on the ballot. These entries are shuffled by the authority members. Afterwards the authority jointly decrypts the bit $b_{i,i}$ of each entry. Now all information required to compute the tally and an accompanying proof of correctness is available: First of all, empty lists U ("Unused") and B ("Ballot") are created.

- $b_{i,j} = 0$: $U := U \cup (D_{i,j}, D'_{i,j})$; $B := B \cup (C_{i,j}, C'_{i,j})$ $b_{i,j} = 1$: $B := B \cup (D_{i,j}, D'_{i,j})$; delete $(C_{i,j}, C'_{i,j})$

U now contains the blind commitments of all unused dummy votes. All blind commitments to dummy votes and fresh random numbers printed on receipts are part of B. U serves to figure out the final tally and to prove its correctness: After shuffling U, the commitment pairs are unveiled. Each pair contains an unused dummy vote and the according candidate. This list of unveiled candidate names is the tally. B serves to prove the correctness of the ballots: After shuffling B, the correctness of each ballot is shown as it has been done in the original Bingo Voting protocol. To this end the (unpublished) encrypted unveil information is decrypted jointly by the authority members.

4.6 Verification

The verification of the tally does not differ from Bingo Voting. In an independent step, each authority member verifies how often her secure token-plugged into the printing device-has been used during the election. Assuming a k-out-of- n_A threshold encryption scheme, n_P candidates and n_E published ballots, the expected number of decryption requests is $\lceil \frac{k \cdot n_E \cdot n_P}{n_A} \rceil$.

4.7 Authority

Trust assumptions are a fundamental aspect of cryptographic election schemes. It is our belief that such trust is best placed in an independently constituted group who form the voting authority. The size of the group and the tasks of the group members should not depend on the design of the voting scheme. In our case all authority members have the same task: Create a share for each dummy vote and ensure that her share is part of the according dummy vote. During the tallying the authority members jointly decrypt the tally as described above. The size of the group can be chosen as necessary (e.g. one member of each pressure group). Thus, coercion resistance can not be undermined without the collusion of at least k authority members.

4.8 Security

We claim that a passively corrupted voting machine does not receive any information about the voter's choice. We hide the voters choice from the storage device by using our pOT mechanism. We prove that the storage device can not learn anything from the information it observes using an adaptive game-based indistinguishability proof. In this game, the attacker first votes on behalf of a number of voters and observes all communication inside the storage device. Then, he outputs two candidates and receives the transfered data for one of them. We prove that he can not tell which vote he received the communication for by giving a reduction to IND-CPA. (This is sufficient, as we assume that only a minority of authorities is corrupted in the underlying threshold encryption system.) Concluding, the adversary cannot learn a single bit of the voter's choice.

Definition 5 (View). We define $view(j,x) := \{\forall i \le n_p : (enc(b_{i,j}), com(p_i, r), enc(p_i), enc(r), com(R_j, r'), enc(R_j), enc(r'))\}$ (with $b_{i,j} = 0$ if i = x) as the set of all messages the voting machine can observe when voter e_j has voted for candidate p_x .

Security Game 1 (IND- $CV_{(enc,com)}^{\mathcal{A}}(k)$)

- The experiment performs the setup for enc, receives (*pk*, *sk*) and chooses a random bit *b* ← {0,1}.
- 2. The adversary outputs n_p and n_E to the experiment. The experiment performs the precomputation for the voting scheme according to these parameters. It gives the precomputed values to the adversary.
- 3. The adversary chooses a voter $1 \le j \le n_E$ and a choice $1 \le x \le n_p$ for the voter, and outputs (j,x) to the experiment. The experiment executes the voting protocol for voter *j* choosing candidate *x*, and outputs view(j,x) to the adversary. (The adversary is only allowed to choose a voter *j* that has yet to vote.)
- 4. The adversary can repeat this step as often as he wishes (bounded by his running time). Afterwards, he outputs "end" to the experiment.
- 5. The adversary then again chooses a (yetundecided) voter $1 \le j_c \le n_E$ and *two* votes for candidates x_0, x_1 with $x_0 \ne x_1$ and submits (j_c, x_0, x_1) to the experiment. The adversary receives view (j_c, x_b) .

6. The adversary outputs b' as a guess for b.

Definition 6 (Indistinguishability under Chosen Votes). *A voting process has* indistinguishability under chosen votes (IND-CV), *if*

$$\forall \mathcal{A}, c \in \mathbb{N} \exists k_0 \forall k > k_0 : |\Pr[\mathsf{IND-CV}_{(\mathsf{enc},\mathsf{com})}^{\mathcal{A}} = 1]| \leq \frac{1}{2} + k^{-c}$$

We give a standard definition for IND-CPA security (Katz and Lindell, 2007).

Security Game 2 (IND-CPA $_{enc}^{\mathcal{A}}(k)$)

- 1. The experiment performs the setup for enc and receives keys (*pk*,*sk*).
- 2. The experiment chooses $b \leftarrow \{0, 1\}$ at random.
- 3. The adversary receives input 1^k and *pk*. He can now perform arbitrary computations.
- 4. The adversary outputs two messages m_0 and m_1 with $|m_0| = |m_1|$.
- 5. The experiment outputs $enc(m_b)$ to the adversary.
- 6. The adversary submits a guess b' for b.

Theorem 1. Oblivious Bingo Voting has indistinguishability under chosen votes if enc is an IND-CPA secure encryption scheme and com is a perfectly hiding commitment scheme.

Proof. We prove the claim in two steps. First, we modify the security game: we omit the commitments from the view. By assumption the commitments are perfectly hiding, and thus information-theoretically indistinguishable from randomness. The adversary cannot gain information from them. The remaining view is view $(j,x) := \{\forall i \leq n_p : (\operatorname{enc}(b_{i,j}), \operatorname{enc}(p_i), \operatorname{enc}(r), \operatorname{enc}(R_j), \operatorname{enc}(r'))\}.$

Second, towards a contradiction assume a successful adversary on IND-CV. We will use this adversary to break IND-CPA. To this end, the reduction has to simulate IND-CV to the adversary, using only the IND-CPA experiment. The reduction is as follows:

- When receiving n_p and n_E from the adversary, use (pk) (received from the IND-CPA experiment) to generate all hidden commitments on dummy votes and give them to the adversary.
- Receive a voter $1 \le j \le n_E$ and a choice $1 \le x \le n_p$ from the adversary. Generate the encryptions in the view using enc with *pk* as key.
- When receiving the "end" message from the adversary, also receive a voter j_c and candidates x_0, x_1 from the adversary.
- Generate two views $view(j_c, x_0) =: m_0$ and $view(j_c, x_1) =: m_1$ and pass them as the challenge to the IND-CPA experiment.
- Upon receiving *m_b* from the experiment, pass it to the adversary running in IND-CV and forward its guess *b'* to the IND-CPA experiment.

The reduction perfectly simulates the IND-CV experiment to the adversary. Thus, we inherit the adversary's success probability. As we assumed that the encryption scheme has IND-CPA security, this is a contradiction, which concludes the argument. \Box

5 CONCLUSION AND FUTURE WORK

We present a voting scheme that, to the best of our knowledge, is the first to achieve ballot secrecy as well as correctness without relying on a fully trusted voting machine. Assuming a passive adversary, no single component of our voting machine can break the coercion resistance on its own. To achieve this we substitute complete trust in the voting machine with trust in simpler components which are easier to comprehend and to verify. In particular, we use a physical mechanism, pOT to hide the selection of the vote from the voting machine which might be of independent interest. We believe that this device is easy to build out of commercially available parts but this requires further validation. Also, we assume security tokens which can securely store the authorities' keys and decrypt in order to print a receipt for the voter, without even the printer being able to break coercion resistance. Such security tokens are already available commercially, for example in the form of USB dongles.

As with the original Bingo Voting scheme, we also assume that the random number generator is trusted.

Our scheme does not provide coercion resistance against an *active* adversary, however. An adversary who fully controls the storage device can coerce a voter to vote for a specific candidate by forcing the proof of correctness to fail for specific candidates. This should be investigated in future work.

REFERENCES

- Adida, B. (2008). Helios: Web-based open-audit voting. In USENIX Security Symposium, volume 17, pages 335–348.
- Based, M. A., Tsay, J.-K., and Mjølsnes, S. F. (2012). Pevs: A secure electronic voting scheme using polling booths. In *Data and Knowledge Engineering*, pages 189–205. Springer.
- Blazy, O., Fuchsbauer, G., Pointcheval, D., and Vergnaud, D. (2011). Signatures on randomizable ciphertexts. In *Public Key Cryptography–PKC 2011*, pages 403–422. Springer.
- Bohli, J.-M., Müller-Quade, J., and Röhrich, S. (2007). Bingo voting: Secure and coercion-free voting using a trusted random number generator. In Alkassar, A.

and Volkamer, M., editors, *E-Voting and Identity*, volume 4896 of *Lecture Notes in Computer Science*, pages 111–124. Springer Berlin Heidelberg.

- Chaum, D., Carback, R. T., Clark, J., Conway, J., Essex, A., S, H. P., Mayberry, T., Popoveniuc, S., Rivest, R. L., Shen, E., Sherman, A. T., and Vora, P. L. (2010). Scantegrity ii municipal election at takoma park: the first e2e binding governmental election with ballot privacy. In 19th USENIX Security Symposium.
- Chaum, D., Carback, R. T., Clark, J., Essex, A., Popoveniuc, S., Rivest, R. L., Ryan, P. Y., Shen, E., Sherman, A. T., and Vora, P. L. (2009). Scantegrity ii: End-to-end verifiability by voters of optical scan elections through confirmation codes. *Information Forensics and Security, IEEE Transactions on*, 4(4):611–627.
- Cortier, V., Fuchsbauer, G., and Galindo, D. (2015). Beleniosrf: A strongly receipt-free electronic voting scheme. Cryptology ePrint Archive, Report 2015/629. http://eprint.iacr.org/2015/629.
- Cramer, R., Damgård, I., and Nielsen, J. B. (2001). *Multiparty computation from threshold homomorphic encryption*. Springer.
- Feldman, A. J., Halderman, J. A., and Felten, E. W. (2006). Security analysis of the diebold accuvote-ts voting machine.
- Katz, J. (2007). Universally composable multi-party computation using tamper-proof hardware. In Advances in Cryptology-EUROCRYPT 2007, pages 115–128. Springer.
- Katz, J. and Lindell, Y. (2007). Introduction to modern cryptography: principles and protocols. CRC press.
- Kilian, J. (1988). Founding crytpography on oblivious transfer. In *Proceedings of the twentieth annual ACM symposium on Theory of computing*, pages 20–31. ACM.
- Moran, T. and Naor, M. (2010). Split-ballot voting: everlasting privacy with distributed trust. ACM Transactions on Information and System Security (TISSEC), 13(2):16.
- Moran, T. and Segev, G. (2008). David and goliath commitments: Uc computation for asymmetric parties using tamper-proof hardware. In Advances in Cryptology– EUROCRYPT 2008, pages 527–544. Springer.
- Pedersen, T. P. (1992). Advances in Cryptology CRYPTO '91: Proceedings, chapter Non-Interactive and Information-Theoretic Secure Verifiable Secret Sharing, pages 129–140. Springer Berlin Heidelberg, Berlin, Heidelberg.
- Ryan, P. Y. A., Roenne, P. B., and Iovino, V. (2015). Selene: Voting with transparent verifiability and coercion-mitigation. Cryptology ePrint Archive, Report 2015/1105. http://eprint.iacr.org/2015/1105.