Implementing a Software Cache for Genetic Programming Algorithms for Reducing Execution Time

Savvas Karatsiolis and Christos N. Schizas

Department of Computer Science, University of Cyprus, 1 University Avenue, 2109 Nicosia, Cyprus

Genetic Programming, Cache, Cache Invalidation. Keywords:

A cache holding reusable computations that are carried out during the execution of a genetic algorithm is Abstract:

implemented and maintained in order to improve the performance of the genetic algorithm itself. The main idea is that the operational genome is actually consisting of small computational blocks that tend to be interchanged and reused several times before they complete (or not) their lifecycle. By computing these blocks once and keeping them in memory for future possible reuse, the algorithm is allowed to run up to fifty times faster according experimental results maintaining a general case execution time reduction of four times. The consistency of the cache is maintained through simple rules that validate entries in a very straight forward manner during the genetic operations of cross over and mutation.

INTRODUCTION 1

Evolutionary algorithms comprise a powerful class of optimization techniques but do not scale very well to large problems. This fact limits their usability and consequently makes them inappropriate for difficult online problems and really large datasets. Any techniques that reduce the execution time of evolutionary algorithms can be very useful and greatly contribute to the popularity of the specific algorithms in solving problems that demand huge amounts of processing resources. This paper discusses the implementation of a cache to a generic genetic programming algorithm but there is no reason why a similar technique could not be implemented in other sub categories of the evolutionary algorithms arsenal provided that the right modifications are undertaken. Evolutionary algorithms usually spend most if their execution time on evaluating a candidate solution (an individual of the undertaken population) and come up with a numeric fitness value. For genetic programming this translates into performing a great deal of computations that can be very time consuming depending on the complexity of the genetic operations used.

The most often used operations are the basic algebraic computations of addition, subtraction, multiplication, division the trigonometric operations

of sine, cosine, tangent the exponential operations of power, natural logarithm the squashing operations of the step, logistic and Gaussian functions and the logic operators of the greater/less than decisions. The genetic operations selection is left to the intuition, prior knowledge and creativity of the designer and can have a substantial influence on the execution time of the search. It is obvious that some operations like the exponential or the square root function for example, demand much more cpu cycles that the computation of a simple addition. Having a large dataset comprising many fitting examples means that the fitness evaluation function must be repeated many times (once for each example). Considering the number of calculations represented by each individual candidate solution, it is evident that getting rid of the burden of recalculating the same genetic blocks that have been crossed over by the algorithm or the same chromosomes that are just slightly altered by mutation can significantly reduce the execution time of the algorithm.

The problem of reducing the execution time of genetic programming algorithms has been investigated by a number of researchers. Poli (2008) very briefly discusses several ways in that direction with the use of a caching mechanism being one of them. Other ways besides caching may be the hardwiring of the genetic programming algorithm execution on really fast hardware like dedicated

In Proceedings of the International Conference on Evolutionary Computation Theory and Applications (ECTA-2014), pages 259-265 ISBN: 978-989-758-052-9

Implementing a Software Cache for Genetic Programming Algorithms for Reducing Execution Time. DOI: 10.5220/0005081202590265

Copyright © 2014 SCITEPRESS (Science and Technology Publications, Lda.)

circuitry (FPGAs), running the code on fast graphical processing units (GPUs) or using distributed processing.

Evidence for the potential benefits of using a speeding up cache is provided by Vie Ciesielski and Xiang Li (2004) in their analysis of genetic programming runs. Many successful and effective implementations proposed previously suggest a different or modified representation of the algorithm's individuals. For example, Handley (1994) proposed the representation of the candidate solutions through Directed Acyclic Graphs (DAG) in a way that identical sub trees are not duplicated and their fitness function values are cached in order to be reused when possible. Machado and Cardoso (1999) on the other hand propose an implementation in which the individuals are not represented as independent trees but as a merged tree with no sub tree repetitions. Other implementations preserve the traditional tree representation but maintain a hash table to detect a potential cache hit.

In this paper, the genetic programming cache proposed does not modify the classical tree representation and does not demand complex control processes to maintain the cache validity. On the contrary, a set of simple rules invalidate the cache after the genetic operations of crossover and mutation are applied. We believe that through its simplistic and effective nature it provides significant advantages in comparison to other implementations with the most important being its execution time reduction and the fact that it is fully detached from the mechanisms of a normal implementation that does not use a cache. This quality makes it easy to add the caching process to existing software genetic programming implementations.

Along with the advantages of sparing significant processing time comes the burden of maintaining a sane and valid cache that is synchronized with the main genetic operations. Since the cache is implemented in software these maintenance steps must be coded into the algorithm itself. On top of these problems, the extra required memory for setting up a cache mechanism must be taken under consideration. In the next sections it will be shown that maintaining the cache is a really simple task with negligible overhead and the extra memory area can be restricted to a couple of gigabytes for medium sized problems.

2 CACHE IMPLEMENTATION

After initializing the genetic programming algorithm a great part of the genome building blocks manipulated by the genetic operators of crossover and mutation is used in its original form, it is modified partially or it is slightly altered. This property is exploited to avoid recalculating the values of a great number of such blocks during each generation. To be able to implement a genetic programming cache, two fundamental operations must be developed: the cache hit and the cache invalidation mechanisms. Cache replacement is not of great concern because in contrast to the classical cache concept, the genetic programming cache does not maintain the locality of reference property. On the contrary, the cache hits of a specific gene operation depend solely on the relative fitness of the chromosome they belong to and much less on the fitness of the neighbouring gene representations.

As in the classic cache implementation, a cache hit event takes place when a previously stored block of data (or instructions) is requested for processing. In the case of the genetic programming algorithm which uses a software cache, in order to detect a cache hit event, it is necessary to build and maintain a set of auxiliary tables besides the cache table itself. These auxiliary tables will be holding the necessary information to provide the desired functionality. This information is comprised of the cache index (pointer) for a specific stored calculation already performed and available for fast access, the next operation following the cached calculation from where the evaluation of a candidate solution must continue and a validity flag for each cache entry. For every candidate solution in the undertaken population corresponds a row in the cache index table which in turn has as many columns as the maximum allowed length of the chromosomes. Each slot in such a row represents a possible cache entry index for each gene (operation) of a specific individual of the population. This index leads to the location of the numerical result of the operation currently being executed in the actual cache table. In this way the calculation procedure is spared and the result is retrieved in a single memory access instead of going through intensive cpu computations. Maintaining the next operation to execute (returning gene) is important because the evaluation function must resume its normal operation from that node after a cache hit. The returning-gene table entry is also important in order to invalidate a cache entry after it gets invalidated by having a genetic operation like crossover and mutation acted upon it.

The cache tables may be allocated dynamically, on demand, or statically for convenience and ease of management. Since dynamic allocation in this implementation does not provide significant advantages, static allocation is preferred and used. The auxiliary cache tables have a capacity equal to the product of the population times the max allowable size of the chromosomes. In this way, each gene of a candidate solution may have its own pointer to a cache entry accompanied with a returning-gene offset inside the chromosome itself and a validity flag which signals the usability of the stored result. For example if a population consists of N individuals and the maximum size of each individual is M genes then the following auxiliary tables could be used

- Cashed Gene Offset table having a size of N x M single precision floating numbers
- Cached Gene returning-gene offset table having a size of N x M short integers
- Cached gene validility flag table having a size of N x 1 Booleans

In practice genetic programming algorithms use genes that represent constant values or input variables that act as operands of the mathematical operations. There is no meaning in caching these genes since they are constant values and do not represent an underlying processing task. As a matter of fact in a sane execution of the algorithm a constant value should never trigger a cache hit and this fact can be embedded in the coding in order to constantly check for execution sanity.

The actual cache table is a large table that holds the numerical results of already performed calculations in order to have them available for reuse during the execution of the genetic programming algorithm. Every candidate solution is applied and evaluated for its performance (fitness) for a number of cases (training examples). This implies that every entry in the cache represents a calculation that will be repeated for all training cases and will of course have a different result for each case. For convenience and faster recalls each offset of the cache forms a frame that holds the results of the evaluation for each training example. For obvious reasons each frame of the cache has a size which is equal to the number of the training cases. For example if the cache of a problem that deals with K training cases consists of L frame entries the cache table has a size of L x K floating numbers. The most important elements of the proposed caching implementation have been already referenced and so everything is put together in Figure 1 which shows

the cache mechanism for an example equation and its tree representation.

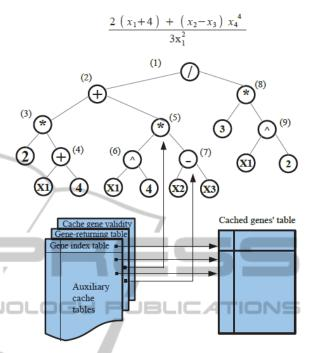


Figure 1: The cache auxiliary tables and the genes' tree shown for an example program of an evolutionary algorithm.

The genetic program evaluates the fitness function of an individual by applying the geneexpressed mathematical equation on all training examples one after the other. This procedure implies that a cache frame should be in an ascending order which in turn means that a cache hit is detected only when all fitness cases regarding a computation block have been run exactly once for each of the training cases. It could be possible to maintain a table pointing to which fitness case the cache entries are valid for a specific block but it is not necessary since it's impossible to have a cache hit before the fitness function is run for all cases. The latter observation reflects the nature of the fitness function in genetic programming algorithms where all cases are considered before deciding for the fitness value of an individual. This concept influences the way the cache entries are marked as valid by having the Boolean flag set only when all training cases have been considered in the fitness evaluation function. If the Boolean flag of a cache frame is set before the completion of all training cases then a false cache hit will fire in the next case consideration since the cache offset stores the computational values of a gene for all training cases as described before. In implementation terms, the cache gene validity flag is

set when the last training example has been considered in the fitness function of the algorithm and not anytime before.

Before moving on to the invalidation mechanism of the cache some more details regarding the implementation of the cache hit mechanics are necessary from the software coding point of view. When the genetic programming algorithm starts computing the fitness of a solution, it processes each gene one after the other. Before executing the corresponding computation it checks for a valid cache entry by evaluating the cache gene validity flag. If the flag is set then the computation is spared and the values for all training cases regarding the specific gene are retrieved from the cache. The location of the cache frame is found in the cache index table in the location that corresponds to the index of the solution being examined. Along with the values of the training cases the algorithm retrieves the next gene location in the solution that needs to be examined next. From figure 1 assuming that node (3) fires a cache hit, the returning-gene information will point to node (5). The evaluation function resumes its operation from node (5) whose result may or may not be in the cache. If cache hit does not occur then the evaluating function performs its computations as normally. The cache offsets stored in the gene-index table are just accenting integers that keep incrementing until the allocated cache memory space is exhausted. At that point there are three replacement strategies that can be used: the least recently used replacement (LRU), the FIFO replacement and the genome simplification process. The LRU requires to keep an aging variable in memory that is reset every time a hit occurs while the FIFO strategy just resets the cache allocation index to its zero relative address and start storing cache calculations from the beginning. The third and more appealing strategy is more appropriate for genetic programming cache implementations since it flushes the cache and builds up an updated one through the application of a computational simplification process. Complex nested genetic programs are replaced with shorter blocks that are mathematically equivalent. This reduces the average length of the population and thus accelerates the search even more. The invalidation of the cache is discussed in more details in the following discussion. The pseudo code that should be added to the original fitness function of a genetic programming algorithm is trivial and is shown in Figure 2.

function FitnessFunction CACHED() for all Individuals in the population for all TrainingCases Offset=0; while Offset < length(Individual) index= AUX CACHE INDEXES[Individual,Offset] if(AUX_CACHE_VALID[index]==true) // HIT result = CACHE[index,TrainingCase] Offset=AUX_CACHE_RETURN[Individual,Offset] else // No Cache hit result = // Normal computations Offset = AUX CACHE INDEXES[Individual,Offset] = CurrentIndex CACHE[CurrentIndex,TrainingCase]=result AUX CACHE RETURN[Individual,Offset]= Offset if TrainingCase == TRAINING_CASES_SIZE AUX_CACHE_VALID[CurrentIndex++] = true

Figure 2: The pseudo code of the modified fitness function that incorporates the genetic programming cache.

Besides the cache hit detection and data retrieval, in order to have a functional and sane cache mechanism, data invalidation must be enforced in a way that guarantees genes' value entries synchronization. Cached gene values are valid as long as the genes do not undergo any modification since their initial computation. In a genetic algorithm the genes are altered through genetic operations like crossover and mutation. This means that when two parents produce an offspring or an individual gets mutated then the cached values corresponding to the involved individuals must be checked for validity. Some cached values must be invalidated while others are not influenced by the way a specific genetic operation is performed. To detect which cache entries are invalid after a genetic operation and which are valid, the auxiliary cache table holding the returning nodes must be used. The cache invalidation is explained based on a two point crossover scheme which is slightly more complex than one point crossover. The concept can be easily transferred to multi point crossover operations and is very similar to the checks performed for invalidating the mutation operation. As mentioned before, the invalidation rule is very simple: when a cached gene is altered, its cached value is invalidated. The gene alteration is detected by comparing the gene's returning node to the crossover point and if it is smaller, then the entry is still valid. On the contrary, if the gene's returning node is higher than the crossover point then the cached value must be invalidated since there is definitely gene alteration in the cached gene. Figure 3 shows the procedure in more detail. Cached genes and their range (starting and ending gene offset) are shown in the parents' chromosomes. The crossover points define the way

the genes of the two individuals are to be mixed up to form an offspring. For the case of the two point crossover, the first part of parent 1 from its start to point cx1 is used in the offspring intact - part (a) and the part between cx1 and cx2 is replaced with the genes that are placed between points cx3 and cx4 of parent 2, namely part (b). Offspring's genes after part (b) are a copy of the last part of parent 1, namely part (c).

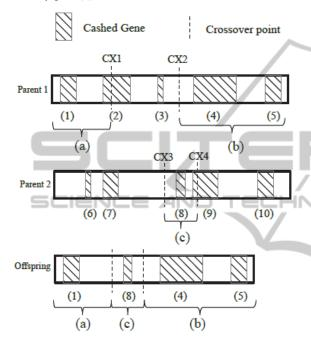


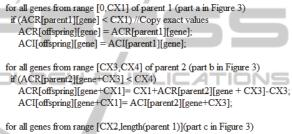
Figure 3: A two point crossover implementation of cache invalidation.

After a crossover is finished and an offspring is generated, the cache invalidation mechanism performs the following steps

- 1. Resets (clears) the cache indexing entries of the offspring in the auxiliary cache table.
- 2. Copies all auxiliary cache index table entries and their returning nodes of the first parent that correspond to genes that reside between the first gene of the individual and the crossover point cx1 provided that the cache returning-gene node is before the crossover point.
- 3. Copies all auxiliary cache index table entries and their returning nodes of the second parent that correspond to genes that reside between crossover point cx3 of the individual and the crossover point cx4 provided that the cache returning-gene node is before cx4.

4. Copies all auxiliary cache index table entries of the first parent and their returning nodes that correspond to genes that reside between crossover point cx2 and the last gene of the individual.

When copying any auxiliary cache indexing entries the values are copied exactly as they are while when copying auxiliary cache returning nodes the values are translated to the relative indexing scheme of the new offspring. This is required because the number of the genes between cx1 and cx2 is not necessarily equal to the length of the region between points cx3 and cx4. Nevertheless, performing the indexing translation is trivial. The pseudo code of erossover invalidation is shown in Figure 4 below.



if (ACR[parent1][gene+CX2] != -1)
ACR[offspring][gene+CX1+CX4-CX3]=
CX1+CX4-CX3+ACR[parent1][gene+CX2]-CX2;
ACI[offspring][gene+CX1+CX4-CX3]=ACI[parent1][gene+CX2];

Figure 4: The crossover invalidation process corresponding to steps 1, 2, 3 and 4 as defined before.

Invalidating the individual after a mutation operation is a very similar procedure. However, the mutation process constructs a table holding the indexes of the genes of an individual that have been mutated. All cached genes' values residing between two consecutive mutation points are copied to the resulting individual's auxiliary cache data as long as their returning gene value is located before the second mutation point (last gene of the examined range). This rational is again based on the fact that gene alteration desynchronizes the cache entry that is associated with this gene.

3 EXPERIMENTAL RESULTS

In order to examine the execution time savings of the genetic algorithm implementation the three most influential factors are considered: population size, population's average solution length and genetic operators' complexity. While the first two are self explanatory, the third factor has to do with the atomic execution complexity of each computation. For example since an additive operator is much faster than a square root operator, it is expected that greater savings are to be experienced when the genome consists of more complex operators (exponentials, square roots, entropy computations etc) than primitive ones (addition, subtraction, multiplication, division). An admittedly loose metric of this observation is used indicating the content ratio of the initial population genome's complex operators over primitive ones. Two such cases are examined corresponding to 25% and 50% of complex operators over simpler ones in the initial population's solutions. The problem selected for evaluation is the symbolic regression of the 8dimensional Griewank function. The generalized Griewank equation is given by

$$f(x_{1,}x_{2,}...x_{N}) = 1 + \frac{1}{4000} \sum_{i=1}^{N} x_{i}^{2} - \prod_{i=1}^{N} \left(\frac{x_{i}^{2}}{\sqrt{(i)}}\right)$$

The two dimensional plot of the Griewank function is shown in Figure 5.

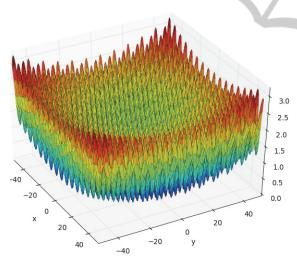


Figure 5: The 2-d Griewank function plot.

The algorithm is written in C# and executed using both the non-cache and the cache flavour for populations of 100, 200 and 500 individuals for one thousand generations each time. During the executions of the algorithm the total fitness function running time of both flavours is calculated and their ratio is estimated at the end of the 1000 generations. The experimental results of solving a problem of 500 fitness cases with different configuration parameters are shown in table 1. The results grouped in the two categories defined by the operators' complexity are presented in the graphs shown in Figure 6 and Figure 7. Each graph corresponds to the population size used during execution. It is obvious that the larger the population size or the more complex the operators set used during execution, the bigger the savings in execution time accomplished by the cache mechanism. It must be noted that the cache size used for the execution of the algorithm was 2 Giga Bytes and the results were averaged over 5 runs of different regression problems.

Table 1: The experimental results regarding the execution savings for various configurations of the genetic algorithm.

		Exec Time Ratio (Cache / No cache)		
Complex. Ratio	Avg Length	Population100	Population 200	Population 500
0.5	25	0.69	0.53	0.41
	40	0.51	0.41	0.35
	55	0.39	0.36	0.31
	75	0.35	0.29	0.26
	100	0.33	0.25	0.21
	163	0.29	0.22	0.17
	200	0.27	0.18	0.14
	270	0.26	0.15	0.11
	350	0.19	0.11	0.07
	500	0.14	0.08	0.04
1	25	0.45	0.4	0.36
	40	0.39	0.36	0.32
	55	0.34	0.29	0.3
	75	0.28	0.27	0.24
	100	0.26	0.26	0.22
	150	0.22	0.21	0.17
	200	0.18	0.16	0.12
	250	0.15	0.14	0.1
	350	0.13	0.1	0.06
	500	0.11	0.07	0.02

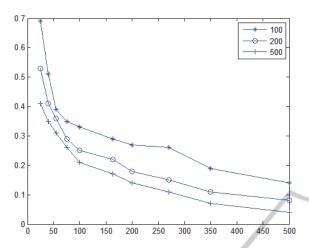


Figure 6: Experimental results for operators' complexity ratio of 0.5 and various population sizes.

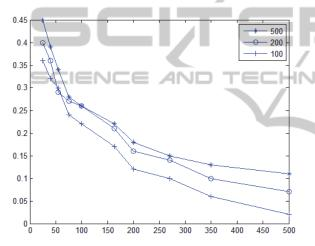


Figure 7: Experimental results for operators' complexity ratio of 1 and various population sizes.

4 CONCLUSIONS

Using a cache significantly accelerates the execution of a genetic programming algorithm, especially when the solving process requires increased operators' complexity and/or increased population size during the search. It has been proved through the experimental results that this improvement in execution time can reach x50 times the normal (no cache) execution. Furthermore, implementing the cache does not require more than 2GBytes of memory which is easily affordable.

REFERENCES

- Koza, John R.. Genetic programming: on the programming of computers by means of natural selection. Cambridge, Mass.: MIT Press, 1992. Print.
- Kinnear, Kenneth E. Advances in genetic programming. Cambridge, Mass.: MIT Press, 1994. Print.
- Koza, John R.. Genetic programming III: darwinian invention and problem solving. San Francisco: Morgan Kaufmann, 1999. Print.
- Poli, Riccardo, and W. B. Langdon. *A field guide to genetic programming*. S.I.: [Lulu Press], lulu.com, 2008. Print.
- Penousal Machado and Amilcar Cardoso. Speeding up Genetic Programming. In Proceedings of the Second International Symposium on Artificial Intelligence, Adaptive Systems (CIMAF - 99), Havana, Cuba, 1999
- V. Ciesielski and X. Li. Analysis of genetic programming runs. In R. I. Mckay and S.-B. Cho, editors, Proceedings of The Second Asian-Pacific Workshop on Genetic Programming, Cairns, Australia, 6-7 December 2004
- S. Handley. On the use of a directed acyclic graph to
- represent a population of computer programs. In Proceedings of the 1994 IEEE World Congress on Computational Intelligence, 1994. IEEE Press