A New Approach to Prevent Deadlock in S³PR Nets with Unreplicable **Resources**

Asaftei Timotei¹ and José-Manuel Colom²

¹Department of Automatic Control and Industrial Informatics, Technical University "Gh. Asachi", Iasi, Romania ²Aragón Insitute of Research, Engineering (I3A), University of Zaragoza, Zaragoza, Spain



Keywords: S³PR, Deadlock Prevention, Minimal Siphons, Pruning Graph.

Abstract:

Deadlock prevention in Resource Allocation Systems with shared resources represents an important goal in systems design. When using Petri net based modeling, typical methods for attaining this goal use syphon analysis. This paper develops a new method to prevent deadlock in S^3PR nets based on minimal siphons and Pruning Graphs. The method consists in two steps: first is the increasing of the number of copies of a replicable resource and second is the splitting of the total copies of the replicable resources. We use the Pruning Graph to choose the replicable resources we are going to split. The algorithm uses only structural information of the net and a simple example is used to illustrate its application.

1 **INTRODUCTION**

In general, health care enterprise processes have been managed using limited forms of work flow. Some example of these work flow are the clinical and administrative protocols. These protocols use a limited number of resources. Health care enterprise processes can be seen as a particular type of systems: Resource Allocation Systems. A very common problem which occurs in these systems is the problem related to the reachability of deadlock states. Deadlock states are unacceptable scenarios in the normal work of this kind of systems, because its existence means that a set of activated processes cannot be finished because each one needs a resource that is allocated to other process in the same set.For these systems, the use of Petri Net models has been proven very convenient for the formal modeling and further analysis and correction of the their models.

In the last years many works (Chao, 2010), (Ezpeleta et al., 1995) have been devoted to develop formal methodologies able to detect these bad behaviors and introduce modifications in the original design in such a way that is possible to guarantee that a deadlock state never will be reached. In particular, two important subclasses of Petri Nets have been defined for modeling a wide class of Resource Allocation Systems: the S3PR nets (Ezpeleta et al., 1995) and the S4PR nets (Tricas, 2003). For these classes of nets

characterizations of nonliveness have been obtained that are based in the existence of certain structural objects named bad siphons that are the structural cause of the appearing of the deadlock states. A bad siphon is a set of places such that the set of input transitions to these places is a subset of the output transitions of these places. Therefore, if this set of places becomes empty of tokens, it remains empty forever and all output transitions are dead.

In this article we develop a new method to enforce the liveness of the modeled system that it is not based in the control of the bad siphons. The basic idea is to transform the structure of the Petri Net in such a way that the bad siphons disappear in the transformed model. Therefore, if there are not bad siphons and the net has an admissible initial marking then is live. To conduct the computation of the structural transformations we will use the so called Pruning Relation between minimal siphons containing a unique resource place. This relation is defined in (Cano et al., 2010) for S4PR nets. Therefore, the resources to be split must guarantee that the resulting Pruning Graph does not contain a strongly connected subgraph characterizing a minimal siphon.

We will see that this new technique is a different strategy to those inspired in Control Theory because we do not forbid states by constraining the allocation of resources. This technique increases the set of states giving rise to the appearing of new exit states from

104 Timotei A. and Colom J..

Copyright © 2013 SCITEPRESS (Science and Technology Publications, Lda.)

A New Approach to Prevent Deadlock in S3PR Nets with Unreplicable Resources.

DOI: 10.5220/0004275702520257 In Proceedings of the 2nd International Conference on Operations Research and Enterprise Systems (ICORES-2013), pages 252-257 ISBN: 978-989-8565-40-2

each old deadlock state. This property makes that this technique cannot be applied in a non-discriminated way in the domain of Flexible Manufacturing Systems because the own nature of the resources. Nevertheless, in the context of the logistic inside a hospital it seems a viable strategy to prevent the appearing of deadlocks.

The article is organized as follows. Section 2 introduce some preliminary concepts and an example of an S^3PR . Section 3 presents some introductive notions and the motivation for this paper. In section 4 the main results of this paper are presented: the splitting of the siphons algorithm and the liveness enforcing algorithm. Finally some conclusions are given in section 5.

2 PRELIMINARIES

2.1 Petri Nets - $S^3 PR$

A nonempty set $D \subseteq P$ is a siphon if ${}^{\bullet}D \subseteq D^{\bullet}$. A siphon is a non-empty set of places which are connected via transitions. One property of the siphons is that once there is no token inside the places, it is not possible to gain tokens coming from the rest of the net.

We say that a siphon *S* is *minimal* if it does not contain another siphon as a proper subset. In a minimal siphon it must exists at least two places; otherwise the structure remained can not be considered a siphon.

Definition 1. A system of Simple Sequential Process with Resources $(S^3PR) N = O_{i=1}^k N_i = (P \cup P^0 \cup P_R, T, F)$ is defined as a union of a set of nets $N_i = (P_i \cup \{p_i^0\} \cup P_{R_i}, T_i, F_i)$ sharing common places, where the following conditions are true:

- 1. p_i^0 is called the process idle places on N_i . P_i and P_{R_i} are called operation places and resource places;
- 2. $P_i \neq \emptyset$; $P_{R_i} \neq \emptyset$; $p_i^0 \in P_i$; $(P_i \cup \{p_i^0\}) \cap P_{R_i} = \emptyset$;
- 3. $\forall p \in P_i, \forall t \in \bullet, \forall t' \in p^{\bullet}, \exists r_p \in P_{R_i}, \bullet t \cap P_{R_i} = t'^{\bullet} \cap P_{R_i} = \{r_p\};$
- 4. $\forall r \in P_{R_i}, \bullet r \cap P_i = r^{\bullet \bullet} \cap P_i \neq \emptyset, \bullet r \cap r^{\bullet} = \emptyset;$
- 5. $\bullet (p_i^0) \cap P_{R_i} = (p_i^0)^{\bullet \bullet} \cap P_{R_i} = \emptyset;$
- 6. N'_i is a strongly connected state machine, where $N^0_i = (P_i \cup \{p^0_i\}, T_i, F_i)$ is the resulting net after the places in P_{R_i} and related arcs are removed from N_i ;
- 7. Every circuit of N'_i contains the place p^0_i

8. Any two N_i are composable when they share a set of common places. Every shared place must be a resource place.

For example in Figure 2 there is an example of an S^3PR network.

Definition 2. Let $N = \langle P \cup p^0 \cup P_R, T, F \rangle$ be a $S^3 PR$. A initial marking m_0 is called an acceptable initial marking for N if:

- 1. $m_0(p^0) \ge 1$;
- 2. $m_0(p) = 0, \forall p \in P;$
- 3. $m_0(r) \ge 1, \forall r \in P_R$

The definition points out that the acceptable marking is the marking for which the net has at least one token in the idle place and at least one token in every resource place (there is at least one copy of every resource in that system). In S^3PR there is no a direct characterization of the liveness property but some known results present characterizations of the non-liveness of a net. In (Tricas, 2003) there are presented two theorems characterizing non-liveness of S^4PR nets.

2.2 An Introductory Example

In this article the example of an hospital will be considered, as in Figure 1. The elements from the hospital considered will be the reception (PW) where the patients are received and the administrative paper is done, the consulting room (CR) where a doctor gives the diagnostic to the patients, the surgery room (S) where the surgeries of the patients are done and the doctor (D) who will do all these procedures. It will be considered that the person who work at the reception and the doctor could serve one person at the time; in the consulting room and in the surgery room only one patient could be treated at the time too, i.e. we can say that the capacity of them is equal to one.

If we want that the hospital to work in good conditions, some protocols have to be respected by the patients and the hospital stuff. The hospital has two entrance: a normal one and the emergency one. The patients who come at the normal entrance (IN1) have to go first to the reception (PW - paper work). Depending on the problems(illness, disease) the patients have, they can be sent to the consulting room (CR) or to the surgery room (S). After the patients finish with either one of these, they go to see doctor (Dr) for the releasing certificate. With all these things done, the patients can leave the hospital (OUT1). The hospital has another entrance (IN2): for the emergency cases. The patients who came at IN2, they are checked by the doctor (D), and after that send to the surgery room. From the surgery room they have to fill the papers, so

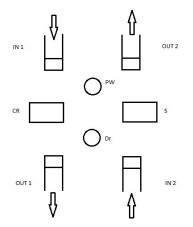


Figure 1: The layout of the hospital.

they have to go to PW first, and after that they can go home. Basically, in this hospital, only this two scenarios can be encountered.

Figure 2 presents the Petri net model of the working plan of the hospital. The two cases presented in this hospital, share the four resources: consulting room, surgery room, the person who do the paper work and the doctor. Each of the resources are represented by means of places. Places P_{10} and P_{20} are initialized with a value equal to ten. That means the number of patients who can be treated simultaneously. The model of the hospital is a particular one. It belongs to the class of S^3PR nets. We are interested in the liveness of this net. The liveness of this class net is related to the existence of empty siphons (insufficiently marked) at the marking *m*. For example, in this net there are siphons which are not sufficiently marked. Let us consider the siphon $S_1 = \{PW, Dr, CR, S, P_4, P_7\}$ that under the marking $m = P_1 + P_2 + P_3 + P_5, +8 \cdot P_{10} + 9 \cdot P_{20}$ becomes unmarked.

In this paragraph the terms of replicable and non replicable resources will be defined. We said that a resource is replicable (P_{R_R}) if in the Petri net we can add another place(by adding a new place in the Petri net we add a new object; identical as structure and as functions). A resource is un-replicable (P_{R_U}) if no place can be added in the Petri net; the object represented by this non replicable place is unique.

In (Cano et al., 2010) all the resource places was considered replicable but for this article we consider that a part of the resources are replicable and a part are un-replicable. If we consider the example form Figure 1 and take in consideration the surgery room (S) as an un-replicable resource, then if the room is occupied by a patient, the new patient who arrives, has to wait for the room to be released. The reason why these resources from our system are, in general,

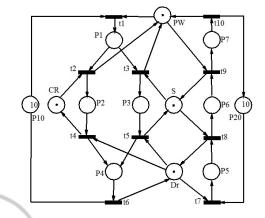


Figure 2: The Petri Net modeling the function of the hospital.

un-replicable is because they are unique or too important i.e. the surgery room (S) - there are a lot of expensive equipments and the hospital can not afford another room like this; the doctor (D) - is a very good doctor and there is no doctor in the hospital who can perform a surgery like he does.

3 THE NEW APPROACH

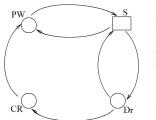
The approach presented in this paper share some advantages of the previously liveness enforcing techniques that are based in the increasing of the number of available resources at the initial marking or techniques in which monitor places are added. Next, there are briefly presented two of these methods.

A. Increasing the Number of the Resources

Increasing the number of the tokens for each resource in the initial marking. This method it is not very good because once we increased the number of resources, we can increase the number of the "customers". By increasing both the number of resources and the number of "customers" the deadlock can appear again. In other words, liveness is not monotonic with respect of customers (the initial marking of the idle places). Nevertheless, liveness in $S^3 PR$ is monotonic with respect to the number of resources.

B. Forbidden States Removing Method

This method has been classified traditionally inside the deadlock prevention techniques (Hou et al., 2010) and has been implemented using different strategies. For example, using monitors places that can be interpreted as virtual resources; supervisory control (Lee et al., 2005),(Wang et al., 2010),(Reveliotis, 2007) strategies as marking dependent assertions guarding



$$\begin{split} & L(PW,S) = \{(t9,P6)\} \\ & L(CR,PW) = \{(t2,P1)\} \\ & L(S,PW) = \{(t3,P1)\} \\ & L(S,Dr) = \{(t8,P5)\} \\ & L(Dr,CR) = \{(t4,P2)\} \\ & L(Dr,S) = \{(t5,P3)\} \end{split}$$

Figure 3: The Pruning Graph for the S^3PR from Figure 2 when there are unreplicable resources.

the firing of transitions. In all cases, this method looks to remove all states that can be considered as bad states. A bad state is a state where a token in a process place is deadlocked forever or a marking that inevitably leads to one of the previous one. In the general case, this goal can not be reached because for some remaining states is possible that some legal states must be removed too. In the literature, there exist many papers presenting different tactics that try to minimize the numbers of legal states that must be removed in order to enforce the liveness property using different permissiveness criteria (Li and M., 2008).

C. The New Approach

The approach proposed in this paper save the two previous drawbacks obtaining the advantages of the two approaches. That is, we increase the number of resources (the resources which are replicable) in order to enforce the liveness without the reduction of the concurrency of the system. Next the general steps of the algorithm will pe presented:

- 1. Identification of a *replicable* resource belonging to a bad siphon that can give rise to the appearing of a deadlock state.
- 2. Classification of the holder places of the selected *replicable* resources in two disjoint groups. That is, the method proceeds increasing the number of *replicable* resources but these new resources will be used in a private way by only one of the classified groups. This is the idea of specialization of the new resources.
- 3. Definition of two new resource places and removing the old one. Each one of these new resource places has one the previous sets of holder places and they are connected to the input and output transitions of the holder places in the same way than the original resource place. Observe that now there exist two different types of resources where previously existed only one type of resources. The copies of each type of resource are used in a private way by the corresponding set of holder places.

4. Introduction of the same number of tokens in each new resource place than the number of copies of resources in the original resource place.

The method can be considered a structural one because the splitting of the original replicable resource places into two new places is done in such a way that the siphon is broken or at least, in what concerns to the considered resource place, the siphon has been reduced. Therefore, proceeding with all bad siphons in the same way we can obtain a net without bad siphons and then by the non-liveness theorem of S^3PR nets, the admissibly marked net must be live: the method enforces liveness.

Observe, that the method increases the number of resources (replicable resources) although they are used in a private way with respect to the way they are used in the original net. This means that the method does no cut bad markings, the method introduces new states allowing to go out from the old deadlock states. That is, the old deadlock states are reached but now there are enough resources (that they are used in a private way) to go out to a new state saving the bad scenario. In classical control theory, probably, this strategy is unsatisfactory because the strategy there is to forbid all bad states and all states that inevitably lead to a bad state. Nevertheless, in other application domains as in the hospital logistics the important goal is to reach a complete treatment for the patient, adding all needed resources to reach this goal.

The method presented in the next sections try to solve some technical questions in order to reduce the number of resources to be added in order to enforce the liveness of the net.

4 THE LIVENESS ENFORCING ALGORITHM

4.1 **Properties and Lemmas**

In this section some properties and lemmas will be presented.

Lemma 1. Let N be a S^3PR net, $D \subseteq P$ a minimal siphon of N and $D_R = D \cap P_R$ are the resource places of D. D is the unique minimal siphon of N containing exactly the set of resource places $D_R = D \cap P_R$.

Proof. In (Cano et al., 2010) the statement for the lemma was proven for the more general class of $S^4 PR$. Taking into account the $S^3 PR$ is a strict subclass of $S^4 PR$, the results holds also for $S^3 PR$.

Lemma 2. Let N be a S^3PR net. For each $r \in P_R$ there exists a minimal siphon D_r , such that $D_r = ||\mathbf{y}_r||$

For the algorithm that will be presented in this article, the concept of *pruning relation* between siphons will be used. The siphons we are working in this article are the minimal siphons as depicted in lemma 3. It is obviously that the union of two minimal siphons is a siphon, but in general it is not a minimal. Let us consider two siphon: S_a and S_b . We say that the siphon S_a prunes S_b if and only if the two siphons share some transitions $(T_{ab} = S_a \cap S_b \neq \emptyset)$ and there exists common transitions with an input process place belonging to S_b and also the resource *a* inputs to these transitions $(U_a = a^{\bullet} \cap T_{ab} \cap ({}^{\bullet}T_{ab} \cap S_b \cap P_s)^{\bullet} \neq \emptyset).$

The elements which can be pruned from the siphon S_b by the siphon S_a are under the form $(t, {}^{\bullet}t \cap$ P_s) where $t \in U_a$. The positions that can be removed are ones of the form $\bullet t \cap P_s$. These places can be removed because they are non-essential siphons in $S_a \cup S_b$.

Definition 3. Let N be a $S^3 PR$ net and P_R the resource places of the net. The Pruning Graph (PG) of N is a graph G = (V, E) where:

- 2. $E \subseteq V \times V$ and $\forall a, b \in P_R, a \neq b, (a, b) \in E$ if $U_a = a^{\bullet} \cap T_{ab} \cap ({}^{\bullet}T_{ab} \cap S_b \cap P_s)^{\bullet} \neq \emptyset$ with $T_{ab} = S_a \cap$ $S_b \neq \emptyset$
- 3. The resources replicable will be represented as circles and the un-replicable resources will be represented by squares.

Once we considered that there is a difference between the resource places from the Petri net (replicable and un-replicable resources), then between these two Pruning Graphs will appear some differences. We will denote the non replicable resource places with a square and the replicable resources with a circle.

If we consider the example where some of the resource are un-replicable then the Pruning Graph will look like in Figure 3 and as representation, the unreplicable resource is marked with an square instead of a circle. It can be noticed that the relations between the nodes are still the same; the pruning relations between the resource places does not modify.

The Algorithms 4.2

The pruning relation between siphons, the Pruning Graph and the labeling function for a S^3PR net were defined in the previous section. For this new approach of liveness enforcing we need an algorithm which describes how the splitting is done in the S^3PR . The splitting is needed in the S^3PR so there will appear new replicable resources. With these replicable resources the deadlock state is avoided. The idea is that after the construction of the initial Pruning Graph of the $S^{3}PR$, we need to find and eliminate all circuits from the net. An elimination in the Pruning Graph will be equivalent with a new replicable resource in the $S^{3}PR$ (replicable resource added by splitting an existing replicable resources). For this article we will consider the case where two un-replicable resources can not be situated one next to another, but between them there must be at least one replicable resource.

Definition 4. Let N be a S^3PR net and G = (V, E) the pruning graph of N. We call the multiplicity of an arc $e \in E$ the cardinal of the label of e.

Next, an algorithm of splitting the siphon will be presented. For this algorithm we consider $r \in P_R \setminus P_{R_U}$ is the resource we are working on.

Algorithm 1. The splitting of a replicable resource. Input: replicable resource r which belongs at least to one circuit, N, the Pruning Graph of N; **Output:** N', **r** is substituted with r^1 and r^2 ;

- 1. Delete r and all arcs between r and the transitions I. V=PRENCE AND TECHNOL^{ti, ti} E{r[•]U[•]r}; UBLICATIONS
 - 2. Add places r^1 and r^2 in $S^3 PR$;
 - 3. Connect place r^1 with the net such that all the inputs of v_i are the inputs of v_i^1 : $\forall (s,r) \in E$ and $\forall p \in P_S$ such that $(t, p) \in L((s, r))$ add an arc from r^{1} to all $t \in p$ and an arc from each $t \in p^{\bullet}$ to r^{1} ;
 - 4. Connect place r^2 with the net such that all the outputs of v_i are the outputs of v_i^2 : $\forall (r,s) \in E$ and $\forall p \in P_S$ such that $(t, p) \in L((r, s))$ add an arc from r^2 to all $t \in p$ and an arc from each $t \in p^{\bullet}$ to r^2 ;

For the Algorithm 2 we use the fact that the multiplicity of the arcs from the Pruning Graph will be the same. Using this algorithm, all strongly connected components(cycles) will be eliminated. One way for a graph to became acyclic is to use reversed edges. The problem of finding a set of smallest number of feedback edges is a problem called minimum feedback arc set problem(Garey and Johnson, 1993). This is used in our algorithm when we compute the minimal set of arcs.

Algorithm 2. The liveness enforcing approach.

Input: Pruning Graph - PG, N, the nodes V, the edges E:

Output: the new Pruning Graph - PG', N', V';

- 1. Compute the pruning graph (PG) G(V,E) of the N:
- 2. While G contains some cycles do
- Compute a set of arcs $WS = e_i$ using a mini-3. mum feedback arc set algorithm;
- While $WS \neq 0$ do 4.

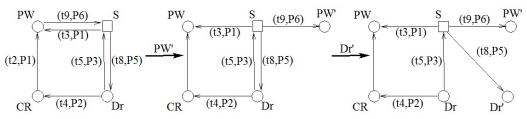


Figure 4: The evolution of the Pruning Graph according to Algorithm 1 and Algorithm 2.

- 5. Take o node v_i replicable resource, from V which is connected to e_i in PG;
- 6. Modify *N* according to the *Algorithm*1;
- 7. Remove all arcs between v_i and the nodes next to it in PG;
- 8. Remove v_i and put v_i^1 and v_i^2 ;
- 9. $WS = WS \setminus \{e_j\}$
- 10. Endwhile
- 11. Endwhile

From the two algorithms above, it can be seen that if the Pruning Graph is acyclic then the S^3PR net is live. But, in the most cases, the Pruning Graph has cycles which have to disappear. The Pruning Graph of the $S^3 PR$ net from Figure 2 is depicted in Figure 3. The S^3PR net has three siphons: $S_1 = \{P_1, PW, P_7\},\$ $S_2 = \{P_3, S, P_6\}$ and $S_3 = \{P_4, Dr, P_5\}$. The goal of the approach is to split the siphons. Because of the restriction we put at the beginning, the siphon S_2 can not be split because it contains an un-replicable resource. For the rest of the siphons where all the resources are replicable the order we split the siphons is random (until now it does not exist an algorithm to describe the order the siphons have to be split). In this example we consider that first we split siphon S_1 and after that we split siphon S_3 . After these two splits, the pruning graph become acyclic, so the algorithm stops.

5 CONCLUSIONS

In this paper, based on the fact that deadlocks in S^3PR nets are related to unmarked siphons, we propose a new approach to prevent the deadlock appearance. The main contribution of this paper lies in the fact that uses the advantages of the previous work on deadlock prevention, and introduce the concept of replicable/unreplicalbe resources. The idea is to modify (by splitting resource places) the petri net so in the corresponded pruning graph will not left any strongly connected components. One advantage for this method is

that we work with high level objects (siphons). Further research may extend this algorithm to more general nets as S^4PR .

REFERENCES

- Cano, E. E., Rovetto, C. A., and Colom, J. M. (2010). On the computation of the minimal siphons of s⁴pr nets from a generating family of siphons. In *ETFA*, pages 1–8.
- Chao, D. Y. (2010). A simple modification of deadlock prevention policy of s3pr based on elementary siphons. In *Transactions of the Institute of Measurement and*

Control, volume 33, pages 93–115.

- Ezpeleta, J., Colom, J.-M., and Martinez, J. (1995). A petri net based deadlock prevention policy for flexible manufacturing systems. *IEEE Transactions on Robotics* and Automation, 11:173–184.
- Garey, M. and Johnson, D. (1993). Crossing number is npcomplete. SIAM Journal of Algebraic and Discrete Methods, 4:312–316.
- Hou, Y., Liu, D., Li, Z., and Zhao, M. (2010). Deadlock prevention using divide-and-conquer strategy for ws3pr. In *International Conference on Mechatronics and Automation (ICMA)*, pages 1635–1640.
- Lee, J.-S., Zhou, M.-C., and Hsu, P.-L. (2005). An application of petri nets to supervisory control for humancomputer interactive systems. In *IEEE Transactions* on *Industrial Electronics*, volume 52, pages 1220– 1225.
- Li, Z. and M., S. (2008). On the existence of a maximally permissive liveness-enforcing petri net supervisor for flexible manufacturing systems. In *IEEE International Conference on Networking, Sensing and Control (ICNSC)*, pages 90–95.
- Reveliotis, S. A. (2007). Implicit siphon control and its role in the liveness-enforcing supervision of sequential resource allocation systems. *IEEE Transactions on Systems, Man, and Cybernetics, Part A*, 37(3):319–328.
- Tricas, F. (2003). Deadlock analysis, prevention and avoidance in sequential resource allocation systems. PhD thesis, University of Zaragoza, Zaragoza.
- Wang, S., Wang, C., and Yu, Y. (2010). An algorithm to find the condition on initial markings of resource places and job places for liveness of s3pmr. In 8th IEEE International Conference on Control and Automation, pages 1445–1449.