DEALING WITH IMBALANCED PROBLEMS Issues and Best Practices

Rodica Potolea and Camelia Lemnaru

Technical University of Cluj-Napoca, Cluj-Napoca, Romania

Keywords: Imbalanced data, Sampling, Classification.

Abstract: An imbalanced problem is one in which, in the available data, one class is represented by a smaller number of instances compared to the other classes. The drawbacks induced by the imbalance are analyzed and possible solutions for overcoming these issues are presented. In dealing with imbalanced problems, one should consider a wider context, taking into account the imbalance rate, together with other data-related particularities and the classification algorithms with their associated parameters.

1 INTRODUCTION

Data mining has emerged from the practical need of extracting useful information from large volumes of raw data. Even if initially triggered by concrete demands, it was quickly established as a theoretical science, with numerous and valuable achievements. At present, the focus is starting to shift back to the particularities of real world problems, as data mining moves from the status of theoretical to that of a truly applied science. One such issue is mining imbalanced problems, like medical diagnosis, the detection of oil spills from satellite data or that of fraudulent phone calls.

When dealing with imbalance problems the traditional methods fail to achieve a satisfactory performance, due to insufficient representation of the minority class and because most methods focus on maximizing the overall accuracy, to which the minority class contributes very little (Visa, 2005).

2 PROBLEM OVERVIEW

In this paper we focus on two-class problems. The positive class is the interest (minority) class, containing much fewer instances than the negative class. Initially, the difficulty of dealing with imbalance problems was thought of coming from its *imbalance rate* (IR), i.e. the ratio between the number of negative and positive instances in the data set.

More recent studies suggest that the nature of the imbalance problems is actually manifold. In (Weiss, 2004), for example, two issues are considered as being crucial: (1) *between-class rarity (rare class)*: insufficient data to build a model, in case the minority class has only a few examples (similar circumstances as in the case of small samples/small data sets), (2) *within-class rarity (rare case)*: too many "special cases" in the minority class, so that in the class itself, some kind of sub-clustering occurs, which might lead again to insufficient examples for correctly identifying such a sub-cluster.

For the within class imbalance, a special case is represented by the *small disjuncts problem* (Holte, 1989) – the existence of "isolated" subsets of only a few instances in the minority class, surrounded by instances from the other class(es) (Weiss, 2004).

Another study which suggests that the origin of the imbalance problem does not reside solely in the rate of the data imbalance is (Japkowicz, 2002), showing that the difficulties encountered by decision tree learners when handling imbalanced problems are also associated with other data characteristics, such as data set size, or the complexity of the problem.

Another data characteristic correlated with the imbalance problem which affects performance is IA, the ratio between the data set size and the number of features. In (Potolea, 2010) we observed that a smaller IA improves the performance of several traditional classifiers.

Potolea R. and Lemnaru C. (2010).

In Proceedings of the 12th International Conference on Enterprise Information Systems - Artificial Intelligence and Decision Support Systems, pages 443-446

DOI: 10.5220/0003019604430446 Copyright © SciTePress

DEALING WITH IMBALANCED PROBLEMS - Issues and Best Practices.

3 APPROACHES FOR IDS

Out of the existing methods, some have been shown to be affected more by the imbalance problem: decision trees perform the worst when the data is imbalanced ((Visa, 2005), (Weiss, 2004)), support vector machines (SVMs) are strongly affected by the imbalance problem, while the artificial neural networks (ANN) are not (Potolea, 2010). Our experimental results are in disagreement with (Japkowicz, 2000) with respect to the behavior of SVMs in imbalanced problems. These observations entail an evident requirement of either adapting algorithms to specific situations or design new ones. The alternative solution is to alter the data distribution such as to provide a more appropriate distribution in the training set.

One natural solution for dealing with an imbalance problem is to rebalance it via sampling. Sampling techniques are grouped into two major categories: oversampling and undersampling. Oversampling attempts to tackle IDS by reducing the imbalance rate in favor of the minority class, by adding examples but this may lead to overfitting, increase the time required to build the classifier, or harm the learning process ((Chawla, 2004), 2002)). Undersampling performs (Japkowicz, rebalancing by removing examples from the majority class which helps narrowing the search space but may result in loss of information (García, 2009). A comprehensive study of sampling techniques can be found in (Batista, 2004). Several efficiently guided oversampling and undersampling techniques are compared but none of them dominates all the other on all data sets.

A very important issue regarding sampling techniques refers to the appropriate volume of over/under sampling required (Hall, 2005). A natural question arises: is there an optimal distribution? (Hall, 2005) suggests performing a guided search for the correct percentage of undersampling the majority class or synthetic oversampling the minority class. (Weiss, 2003) proves that if there is a best distribution for the training set, it needs more positive examples as the dimension of the training set decreases. (Chan, 1998) suggests we should use a sampling technique which generates a 50-50% distribution on several folds of the training set, in which the minority class contains the same examples in every fold.

Feature selection is one of the most effective preprocessing method in enhancing the data mining process. It not only reduces the data dimensionality, by discarding attributes, thus reducing the search

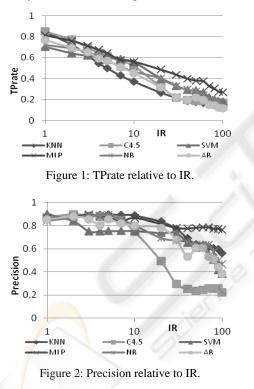
space, but it also improves the knowledge extraction task most of the time (Vidrighin, 2008). Moreover, it proves to be valuable when dealing with IDS as well, since a large number of features is most usually accompanied by skew in the class distribution. Feature selection could be beneficial in such cases, by selecting the features which "can capture the high skew in the class distribution" (Chawla, 2004). The benefits of feature selections have been also acknowledged in (Visa, 2005), where it is concluded that feature selection in imbalanced domains "is even more important than the choice of the learning method". Also, we have performed a series of experiments which have shown that data sets with a large number of instances per number of attributes ratio (IA) behave better when faced with the imbalanced problem (Potolea, 2010).

A step in adapting the existing algorithms to the new conditions is to choose the most appropriate metric for attaining the novel objective. This could be done by analyzing the particularities of the data and the specific problem requirements. Some problems could require a large TP (true positives), while others, most often require a higher penalization for the errors which fail to identify a positive example (i.e. false negatives). Changing the algorithm so that examples at the boundary of the domain are classified as belonging to the positive class (Weiss, 2004) fosters the identification of the positive class.

One-class learning is beneficial for imbalanced data sets as it avoids overfitting on the majority class (Chawla, 2004). A good method could be to generate a model for each single class, rather than generating a complete model with a unique strategy. Taking this proposal further, different inducers could be employed for learning different classes.

4 EXPERIMENTAL WORK

We have performed evaluation of the imbalance effect on various classifiers. The performance degradation has been traced on 9 benchmark data sets from UCI (UCI, 2010) with 6 classifiers (k Nearest Neighbor - kNN, decision trees – C4.5, support vector machines – SVM, artificial neural networks – MLP, Bayesian learning – NB and AdaBoost ensemble learning – AB) from Weka (Hall, 2009) with their default settings. We performed the evaluations in a 10 fold cross validation, by starting with the original data set and altering the IR up to 100 by undersampling the positive class. We measured 9 different metrics to assess their suitability in the imbalance context. The representative results are shown in Figures 1-3, where for the x axis (IR) we chose the logarithmic scale to better differentiate between the curves at small IRs. Accuracy is not a good performance indicator in case of IDS, as the degradation of performance is much more severe than revealed by the Accuracy. What truly interests us (Chawla, 2006) is keeping recall (TPrate) as large as possible without degrading too much precision. Figure 1 shows a fast drop on TPrate with a recognition rate between 0.1 and 0.3, depending on learner. This shows that the minority class tends to become unrecognizable. On the other hand, almost all learners perfectly identify the majority class in case of large imbalance (TNrates=1). This is in accordance with (Grzymala-Busse, 2005) that specificity doesn't work as a good indicator for IDS.



Precision is less affected by the imbalance; however, it degrades decision tree learners' performance. A good metric in case of IDS is geometric mean (GM), capturing important aspects within a single value. Figure 3 shows the evolution of GM while IR increases. Similar evaluation could be done via Fvalue, while in case more emphasis is put on recall, F2-value is a better indicator. The metric we proposed keeps the GM as main estimator, penalizing a large difference between its components. Our BGM metric (BGM=GM*(1abs(TPR-TNR)), where TPR and TNR are the true positive and true negative rates) is important when both classes are of interest. For all metrics evaluated we noticed a more severe performance degradation on C4.5 and AB, which makes them the least robust learners when dealing with the imbalance problem. In the same trend, yet with a smoother descend are KNN, SVM and NB, while MLP seem to be quite robust when dealing with imbalance.




Figure 3: GM relative to IR.

In the attempt to identify factors which affect the most different learners, we started with the evaluation of the decision trees. While the positive class decreases in dimension, the number of instances dramatically drops. In these situations, some branches of the decision tree are characterized by only a few instances; in such a case, the pruning mechanism (which tends to find the most general hypothesis) might hurt, the model generated this way being unable to identify small subclusters within the minority class (dealing this way with small sample rather than the imbalance issue). Therefore, for imbalanced problems, using the decision tree learner without pruning could be beneficial. We have evaluated such a possibility, by comparing the results obtained by the C4.5 classifier with and without pruning. According to Figure 4 the pruning mechanism is not a beneficial one at large IR. As C4.5 is the most affected learner when precision is the chosen metric (Figure 2), a specialized pruning mechanism, in accordance with expected to generate important the IR is improvements.

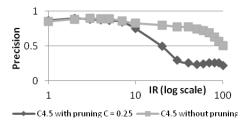


Figure 4: Precision descent on C4.5.

We propose intelligent pruning, which prunes branches differently according to the number of instances they cover. At the data level, our main focus is on generating a combined strategy for acquiring the best knowledge we can from the available data: for a given data set, identify the optimal distribution in a similar manner as (Weiss, 2003). The second step of the strategy generates several folds out of all available data, with the optimal distribution for each. In each fold, all the instances from the minority class are the same (all minority instances from the entire data set), while for the majority class(es), we generate partitions to reach the optimal distribution and assign one partition per fold, so that each majority instance occurs in a single fold. Then a model is generated from each fold and a voting criterion is applied in order to classify a new instance. Another point of interest at the data level is the identification of the appropriate IA which ensures the best performance for a given classifier and apply a feature selection strategy, as preprocessing step, in order to reach the suggested IA.

5 CONCLUSIONS

To properly analyze the imbalance problem, the relation between the imbalance and other features of the problem, like its size and complexity (Japkowicz, 2000), or size and IA (Potolea, 2010) should be investigated. Secondly, since the performance is not expected to improve significantly with a more sophisticated sampling strategy, more focus should be allocated to algorithm related improvements, rather than to data improvements. Finally, starting from the observation that there is no winner (neither in terms of sampling, nor algorithm) for all data sets, special attention should be paid to the particularities of the data at hand. That is, to apply various tuning strategies for finding the appropriate combination of learning technique and sampling strategy, while in a following step, finding the best settings for them: parameter values, function selection, threshold, distribution, and many others, specific to the technique.

ACKNOWLEDGEMENTS

This work was supported by the IBM Faculty Award received in 2009 by Rodica Potolea from the CS Department of TUCN Romania.

REFERENCES

- Batista, G., Prati R., and Monard M., 2004, A Study of the Behavior of Several Methods for Balancing Machine Learning Training Data. *SIGKDD Explorations*, 6:20-24, Volume 6, Issue 1, pp. 20-29.
- Chan, P., and Stolfo, S., 1998, Toward scalable learning with non-uniform class and cost distributions: a case study in credit card fraud detection. In *Proceedings of the Fourth International Conference on Knowledge Discovery and Data Mining*, Menlo Park, CA: AAAI Press, pp. 164-168
- Chawla, N.V., Japkowicz, N. and Kolcz, A., 2004, Editorial: special issue on learning from I imbalanced data sets, *SIGKDD Explorations* Special Issue on Learning from Imbalanced Datasets 6 (1), pp. 1–6.
- Chawla, N. V., 2006 Data Mining from Imbalanced Data Sets, Data Mining and Knowledge Discovery Handbook, chapter 40, Springer US, pp. 853-867.
- Grzymala-Busse, J. W., Stefanowski, J., and Wilk, S., 2005, A comparison of two approaches to data mining from imbalanced data, *Journal of Intelligent Manufacturing*, 16, 2005 Springer Science+Business Media, Inc. Manufactured in The Netherlands, pp. 565–573.
- Hall, L. O., and Joshi, A., 2005, Building Accurate Classifiers from Imbalanced Data Sets, IMACS'05.
- Hall, M., et.alt., 2009, The WEKA Data Mining Software; SIGKDD Explorations, Volume 11, Issue 1.
- Holte, R. C., Acker, L. E., and Porter., B. W., 1989, Concept learning and the problem of small disjuncts. In *Proceedings of the Eleventh International Joint Conference on Artificial Intelligence*, pp. 813-818.
- Japkowicz, N., 2000, The Class Imbalance Problem: Significance and Strategies, in *Proceedings of the* 2000 International Conference on Artificial Intelligence (IC-AI'2000), pp. 111-117.
- Japkowicz, N., and Stephen, S., 2002, The Class Imbalance Problem: A Systematic Study, *Intelligent Data Analysis Journal*, Volume 6, Number 5, November 2002, pp. 429 – 449.
- Potolea, R., and Lemnaru, C, 2010, The class imbalance problem: experimental study and a solution, paper submitted for ECMLPKDD 2010.
- UCI Machine Learning Data Repository, 2010, http://archive.ics.uci.edu/ml/, last accessed Jan. 2010.
- Vidrighin Bratu, C., Muresan T., and Potolea, R., 2008, Improving Classification Accuracy through Feature Selection, in *Proceedings of the 4th IEEE International Conference on Intelligent Computer Communication and Processing, ICCP 2008*, pp. 25-32.
- Visa, S., and Ralescu, A., 2005, Issues in mining imbalanced data sets -a review paper, in *Proceedings* of the Sixteen Midwest Artificial Intelligence and Cognitive Science Conference, pp. 67–73.
- Weiss, G., and Provost, F., 2003, Learning when Training Data are Costly: The Effect of Class Distribution on Tree Induction. *Journal of Artificial Intelligence Research* 19, pp. 315-354.
- Weiss, G., 2004, Mining with rarity: A unifying framework, *SIGKDD Explorations* 6(1), pp. 7–19.