# Cloud-Native Applications' Workload Placement over the Edge-Cloud Continuum

Georgios Kontos<sup>1,2</sup>, Polyzois Soumplis<sup>1,2</sup>, Panagiotis Kokkinos<sup>2,3</sup> and Emmanouel Varvarigos<sup>1,2</sup>

<sup>1</sup>School of Electrical and Computer Engineering, National Technical University of Athens, Greece <sup>2</sup>Institute of Communication and Computer Systems, Athens, Greece <sup>3</sup>Department of Digital Systems, University of Peloponnese, Sparta, Greece

Keywords: Cloud-Native, Edge-Cloud Continuum, Resource Allocation, Multi-Agent Rollout, Reinforcement Learning.

Abstract: The evolution of virtualization technologies and of distributed computing architectures has inspired the socalled cloud native applications development approach. A cornerstone of this approach is the decomposition of a monolithic application into small and loosely coupled components (i.e., microservices). In this way, application's performance, flexibility, and robustness can be improved. However, most orchestration algorithms assume generic application workloads that cannot serve efficiently the specific requirements posed by the applications, regarding latency and low communication delays between their dependent microservices. In this work, we develop advanced mechanisms for automating the allocation of computing resources, in order to optimize the service of cloud-native applications in a layered edge-cloud continuum. We initially present the Mixed Integer Linear Programming formulation of the problem. As the execution time can be prohibitively large for real-size problems, we develop a fast heuristic algorithm. To efficiently exploit the performance– execution time trade-off, we employ a novel multi-agent Rollout, the simplest and most reliable among the Reinforcement Learning methods, that leverages the heuristic's decisions to further optimize the final solution. We evaluate the results through extensive simulations under various inputs that demonstrate the quality of the generated sub-optimal solutions.

## **1** INTRODUCTION

Monolithic applications logic is concentrated into a single, integral, and indivisible entity (Villamizar et al., 2015). This approach was efficient in the past when applications consisted of a client-side user interface, a server-side implementation, and a database. However, with the gradual establishment of new ICT technologies (Akbar et al., 2022; Dangi et al., 2021; Shah et al., 2021) (virtualization, optical networks, 5G/6G), applications' design complexity has become higher, while there is a constant need for updates to meet the ever-increasing Quality of Service (QoS) demands. The monolithic approach stands inadequate in such a competitive and volatile environment, thus creating the need for a novel application architecture model. The cloud-native approach seems to be a favorable candidate: By taking full advantage of the cloud computing model and decomposing the applications into microservices, it offers the flexibility, scalability, and robustness to thrive in the modern world (Ren et al., 2018).

The primary design principle of a cloud-native application is its effective decomposition into microservices; small, loosely-coupled components, where each one packs its own code, runs autonomously and serves a specific and unique purpose. The execution typically takes place in autonomous visualized computing environments called containers (Bernstein, 2014), which reserve the required computing, networking and storage resources from the host operating system.

Today, new kinds of services, inter-connected products and other digitized assets create massive amounts of data at the network's edge and often require ultra-low processing delays. These include, among others, concepts like autonomous vehicles, smart cities. virtual/augmented reality. and biomedical care that utilize an abundance of sensors and other data-generating systems. In such scenarios, moving the generated load to remote cloud data centers can lead to network bottlenecks, while also fails to satisfy applications' strict requirements due to the increased latency. To tackle these problems, the

Kontos, G., Soumplis, P., Kokkinos, P. and Varvarigos, E.

Cloud-Native Applications' Workload Placement over the Edge-Cloud Continuum.

DOI: 10.5220/0011850100003488

In Proceedings of the 13th International Conference on Cloud Computing and Services Science (CLOSER 2023), pages 57-66 ISBN: 978-989-758-650-7; ISSN: 2184-5042

Copyright © 2023 by SCITEPRESS – Science and Technology Publications, Lda. Under CC license (CC BY-NC-ND 4.0)

paradigm of edge computing has arisen (Shi et al., 2016). With edge computing, units placed at various locations close to the data sources, computing, networking and storage capabilities are provided on the spot. These units, although of lower capacity compared to cloud infrastructures, serve time-critical tasks and reduce the load offloaded to the central cloud. Cloud resources are also utilized in combination with the edge ones, e.g., serving latency-tolerant workloads, creating a powerful edge-cloud continuum. Software-wise, lightweight containers are the ideal technology to enable the seamless execution of cloud-native applications, or parts of them, on the edge; (Goethals, n.d.) in contrast to other virtualization approaches like virtual machines.

The present work focuses on the development of a novel mechanism for the appropriate allocation of the available computing and storage resources in the various layers of an edge-cloud infrastructure, to support incoming workload from cloud-native applications. Our aim is to jointly optimize a weighted combination of the average delay (per application) and the average cost of service while ensuring that the delay between dependent microservices and the available resources on the infrastructure nodes meet the requirements specified by the applications.. We first model the problem as a Mixed Integer Linear Programming (MILP) problem. Then, we construct a fast heuristic algorithm, called Greedy Resource Allocation Algorithm (GRAA), which is also utilized by a novel Rollout technique to further optimize the generated solution (namely Rollout algorithm based on GRAA) relying on Reinforcement Learning (RL) principles. We evaluate the results through extensive simulations under various scenarios and demonstrate the efficiency of the proposed solutions.

The remainder of this paper is organized as follows: In Section 2, we present the related work. In Section 3, we analyze the considered edge-cloud infrastructure and the cloud-native applications workload and formulate the resource allocation problem as a MILP. In Section 4, we present the heuristic algorithms developed. In Section 5, we comment on the simulation results and finally, in Section 6 we conclude our work.

## 2 RELATED WORKS

The resource allocation problem in virtualized environments is a multi-dimensional research area that has attracted the interest of the research community. The modeling of the problem among the different works varies according to the considered topology and the adopted technologies, while the proposed solutions employ techniques from the wider realm of mathematics and computer science.

(Li et al., 2018) examine the placement of virtual machines (VMs) on top of physical systems in a cloud data center to perform big-data analytics from Internet of Things (IoT) devices. The infrastructure is modeled as a graph, where nodes represent VMs, and links represent the network communication between them. The aim is to minimize the maximum utilization across the links in order to optimally utilize network resources and avoid congestion. A greedy, first-fit heuristic algorithm is presented that targets placing as many interacting VMs as possible on the same physical systems to minimize communication costs. Authors in (Kiran et al., 2020) introduce the VNFPRA problem, which focuses on the optimal placement of VNFs (Virtualized Network Functions) in SDN-NFV-enabled Multi-Access Edge Computing (MEC) nodes with the aim of minimizing the deployment and resource usage cost. The MEC topology is modeled with a weighted graph, where each node corresponds to a MEC node, characterized by its available resources, while each link is a network link with a given capacity. The problem is formulated as a Mixed Integer Programming (MIP) problem, where the objective function is the total service cost that considers the placement cost, resource usage cost and link usage/replication cost. To tackle the time-consuming process of finding the optimal solution, the authors propose a genetic-based heuristic algorithm. In (da Silva & da Fonseca, 2018), the authors develop an algorithm based on Gaussian Process Regression to predict future traffic and minimize request blocking, especially in the case of time-critical requests. A hierarchical infrastructure that consists of computing layers (near edge, far edge, cloud) is considered and the objective is to ensure that the near/far edge resources are sufficient enough to serve future time-sensitive demands.

Shifting our attention to more relevant works to the one presented in this paper, authors in (Santoro et al., 2018) developed "Foggy", an architectural framework based on open-source tools that handles requests from end users in a multi-level heterogeneous fog/edge environment. The requests arrive in a FIFO queue, and at each stage, the available nodes are ranked by their processing power and their networking towards the end user to extract the best match. The authors in (Mutlag et al., 2021) proposed a dynamic resource scheduling scheme for critical smart-healthcare tasks in a fog/edge-cloud topology. Their model consists of a multi-agent system (MAS) with four kinds of agents named personal agent (PA), master personal agent (MPA), fog node agent (FNA), and master fog node agent (MFNA). The scheduling strategy relies on effective prioritization of the tasks according to their criticality and on balancing network load. In (Pallewatta et al., 2019) a system for microservices placement in a multi-layered fog/edge environment is implemented, targeting to place them as close as possible to the data sources. All related operations (e.g., service discovery, load balancing) are also handled in a decentralized manner by the infrastructure nodes.

Finally, reinforcement learning is a technique that has been used in the context of resource allocation in edge-cloud environments. The authors in (Alfakih et al., 2020) present a deep reinforcement learning approach, based on state-action-reward-state-action (SARSA), for addressing the problem of task offloading and resource allocation in Mobile Edge Computing (MEC) environments. They model user requests as a sequence of sub-tasks, which can be executed by either the nearest edge server, the adjacent edge server, or the central cloud. The proposed solution aims to minimize service delay and energy consumption by dynamically making offloading decisions and allocating resources based on the current state of the infrastructure. (Wang et al., 2021) present a solution for the microservice coordination problem in mobile edge computing environments where mobile users (e.g., autonomous vehicles) offload computation to the edge clouds. The authors aim to minimize a weighted combination of delay and migration costs by determining the optimal deployment locations for microservices. They first propose an offline algorithm able to derive the optimal objective and then a Q-learning-based reinforcement learning approach that produces a near-optimal solution in real-time. (Chen et al., 2021) propose a deep reinforcement learning solution for microservice deployment in heterogenous edge-cloud environments. They consider microservices as a service chain, in which the microservices must be executed in a pre-specified order. Simulations are conducted with a combination of real and synthetic data, with the objective of minimizing the Average Waiting Time (AWT) of the microservices.

In our work, we explore the allocation of microservice based-applications in a distributed hierarchical edge-cloud infrastructure considering important aspects of their operation. None of the mentioned works, consider the dependencies between microservices as delay constraints between their corresponding service nodes to guarantee their seamless communication. This is a valid concern that

especially must not go unnoticed when geographically dispersed infrastructures are considered. Microservice dependencies often take the form of information exchange requirements or even service chains, when one microservice must complete its execution before another starts. Hence, the latency between the corresponding service nodes of dependent microservices should be taken into account in the allocation process. In addition, to the best of our knowledge, we are the first to employ the multiagent Rollout technique in such a scenario. It is a very unique optimization approach based on the principles of Dynamic Programming and Reinforcement Learning, where greedy heuristics can be used to approximate future decisions and can produce valuable results with the assistance of the Rollout technique, which although easy to understand and implement, can improve the solutions significantly. Finally, most works mainly focus on the provider, studying its economic and energy well-fare, while often neglecting the requirements of the "clients", such as cloud-native applications' owners and users. For this reason, our work focuses on meeting the requirements set by the applications and on optimizing the multiple and conflicting microservice placement objectives.

## **3 PROBLEM FORMULATION**

We consider a hierarchical edge-cloud infrastructure, with multiple layers of edge resources (e.g., ondevice, near-edge, far-edge) to serve the incoming cloud-native workload. We assume that the edge layers consist of machines with relative limited resources, such as raspberry Pi's, NVIDIA Jetson, servers, mini – Datacenters, etc. while the cloud layer has practically unlimited resources.

The hierarchical edge-cloud infrastructure is denoted as a Undirected Weighted Graph G = (V, E). Each node  $v \in V$  is described by the tuple  $\tau_v =$  $[c_v, r_v, o_v, n_v]$ , where  $c_v$  is node's v CPU capacity measured in CPU units,  $r_v$  is the node's RAM capacity measured in RAM units,  $o_{\nu}$  is the node's operating cost and  $n_{\nu}$  is the node's networking cost coefficient. Operational cost relates to the expenses made for purchasing, deploying, and operating the respective computing/storage systems. This is small for the cloud layer, since providers achieve economies of scale, and gradually increases for the edge layers, due to their limited resources, the small number of customers and their geographically dispersed placement. Networking cost coefficient  $n_{\nu}$ results from the usage of any link from the nodes where data are generated to the node(s) v where computing operations take place and is multiplied by the ingress data to deduce the actual networking cost of service. The coefficient is minimal for the near edge nodes, where links are shorter in distance and cheaper to install, while it gradually increases up to the massive links connecting the cloud nodes. Generally, data are generated at the lower levels of the infrastructure that can be either equipped with computing resources (local processing) or not. As they are typically located in the near edge, the delay is small for transferring the data to a subset of near edge nodes as they are located closer to the datasource, given their plurality and thus higher geographical density, while it increases for the higher layer nodes (far edge, cloud). Finally, each link  $e \in E$ between two nodes v and v' is characterized by a weight  $l_{v,v'}$ , representing the communication (propagation) delay of nodes v and v'.

The workload under consideration consists of a set A of cloud-native applications. Each application  $a \in A$  is described by an Undirected Weighted Graph  $G^{a} = (V^{a}, E^{a})$ , with the nodes  $V^{a}$  corresponding to the microservices that make up the application and the arcs  $E^a$  the inter-dependencies (communication requirements) among them. Each cloud native application has a source node  $\pi_a \in V$  and each microservice  $i = 1, ..., |I^a|$  of application a, has specific resource requirements described by the tuple  $[\varepsilon_{a,i}, \rho_{a,i}, s_{a,i}]$ , where  $\varepsilon_{a,i}$  is the microservice's CPU demand,  $\rho_{a,i}$  is its memory demand and  $s_{a,i}$  is the size of the input data. Furthermore, each arc  $e \in E^a$ between two microservices  $\iota, \iota' \in V^a$  has a weight  $\lambda_{\alpha,\iota,\nu}$  that represents the maximum acceptable delay between the corresponding service nodes v, v' of these microservices. This is a measure of the intensity of the dependency between these two microservices, in a sense that highly dependent microservices should be served by the same or geographically approximate nodes to reduce communication costs and guarantee application's efficiency with in-time calculations.

#### 3.1 MILP Formulation

In what follows, we present the mathematical formulation of the cloud native resource allocation problem over a cloud-edge infrastructure. The optimization objective is a weighted combination of the average (operational and networking) cost and the maximum delay per application assignment, with respect to computing and networking constraints imposed by the applications requirements and nodes' resource availability.

#### Input:

- *V* Total number of nodes
- *A* Total number of applications
- $I_a$  Total number of microservices for the *a*'th application, a = 1, ..., A
- $o_v$  Operating cost of node v, v = 1, ..., V
- $\lambda_{a,i,i'}$  Relative upper delay limit between microservices *i*, *i'* of an application *a*, *a* = 1, ..., *A*.
- $l_{v,v'}$  Communication delay between nodes v and v', v, v' = 1, ..., V
- $c_v$  Total available CPU units of node v, v = 1, ..., V
- $r_v$  Total available memory units of node v, v = 1, ..., V
- CPU units required by the *i*'th microservice  $\varepsilon_{a,i}$   $i = 1, ..., I_a$ , of application a, a = 1, ..., A
- Memory units required by the *i* 'th microservice  $i = 1, ..., I_a$ , of application *a*, a = 1, ..., A
- $n_v$  Networking cost coefficient of node v, v = 1, ..., V
- Size of transported data for the *i* 'th microservice,  $i = 1, ..., I_a$ , of application *a*, a = 1, ..., A
  - Weighting coefficient to control the w horizontal/vertical placement of the applications' microservices

Variables:

Binary variable, which is equal to 1 if the *i*'th microservice  $i = 1, ..., I_a$ , of application a, a = 1, ..., A is assigned to node *i*, and 0 otherwise Integer variable that denotes the monetary cost for serving cloud native application a = 1, ..., A Integer variable that denotes the maximum

 $\theta_{\alpha}$  propagation latency of cloud native application a = 1, ..., A

#### **Objective Function:**

$$\min w \cdot \sum_{a=1}^{A} \tau_{a} + (1-w) \cdot \sum_{a=1}^{A} \theta_{a}$$
 (1)

#### Subject to the Following Constraints:

C.1. Placement of the microservices to nodes. For each application a = 1, ..., A and for each microservice  $i = 1, ..., I_a$ 

$$\sum_{\nu=1}^{V} x_{\nu,a,i} = 1$$
 (2)

C.2. Respect of the relative latency between the applications' microservices. For each application a = 1, ..., A, and each pair of microservices of application  $a, i, i' = 1, ..., I_a$ ,

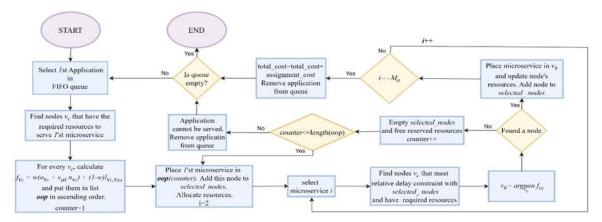


Figure 1: The flowchart of the GRAA heuristic.

$$l_{v,v'}x_{v,a,i} + l_{v,v'}x_{v',a,i'} \le \lambda_{a,i,i'} + l_{v,v'}$$
(3)

C.3. The allocated CPU units of the served applications cannot surpass the number of available CPU units at each node. For each node v = 1, ..., V,

$$\sum_{a=1}^{A} \sum_{i=1}^{l_a} \varepsilon_{a,i} x_{v,a,i} \leq c_v \tag{4}$$

C.4. The allocated Memory units of the served applications cannot surpass the number of available Memory units at each node. For each node v = 1, ..., V,

$$\sum_{a=1}^{A} \sum_{i=1}^{l_a} \rho_{a,i} x_{v,a,i} \leq r_v$$
(5)

C.5. Total monetary application cost  $\tau_a$  calculation. For each application a = 1, ..., A

$$\tau_{\alpha} = \sum_{\nu=1}^{V} \sum_{i=1}^{I_{\alpha}} (o_{\nu} + n_{\nu} \cdot s_{a,i}) \cdot x_{\nu,a,i}$$
(6)

C.6. Maximum per application latency (propagation) calculation. For each node v = 1, ..., V, for each cloud native application a = 1, ..., A, and each of its microservices  $i = 1, ..., I_a$ ,

$$\theta_{\alpha} \ge x_{\nu,a,i} \cdot l_{\pi_a,\nu} \tag{7}$$

The objective function (Eq. 1) is the weighted sum of the maximum delay and cost per applications' assignments, where w = 0 considers purely the delay minimization problem and thus the microservices of the applications are preferably placed in the edge (horizontal scaling), w = 1 deals with the cost minimization problem and thus the vertical scaling of applications, and any intermediate value of wconsiders both of the aforementioned parameters with different contribution in the calculation of the total cost. The first constraint (Eq. 2) is used to ensure that every microservice is assigned to exactly one node. The second constraint (Eq. 3) enforces that allocation of resources among interacting applications of a microservice is performed with respect to their latency constraint. Constraints (3) and (4) ensure that microservices running in a node do not use more than the available resources, while constraints (5) and (6) calculate the monetary cost and the maximum latency of each application respectively. Note that our considered formulation supports general workloads (not strictly cloud-native applications) that can take the form of an application with a single microservice.

Next, we examined the number of variables and constraints required by the MILP formulation. Assuming that the infrastructure consists of |V| nodes and |A| cloud-native applications are served, each one consisting of |I| microservices, the total number of variables is  $[|V| \cdot |A| \cdot |I| + 2 \cdot |A|]$ . It requires the following equality constraints:  $|A| \cdot |I|$  for constraint 1 (eq.2 C.1.) and |A| for constraint 5 (eq. 6). It also requires the following inequality constraints:  $|A| \cdot |I|^2 \cdot |V|^2$  for constraint 2 (eq. 3), |V| for constraint 3 (eq. 4), |V| for constraint 4 (eq. 5) and  $|V| \cdot |A| \cdot |I|$  for constraint 6 (eq. 7).

## 4 RESOURCE ALLOCATION MECHANISMS

As the considered problem belongs to the NP-hard class of problems (Sallam & Ji, 2019) the presented MILP is computationally intensive with prohibitively large execution time even for small size problems. For this reason, we developed sub-optimal mechanisms. First, we present the Greedy Resource Allocation Algorithm (GRRA), which is able to

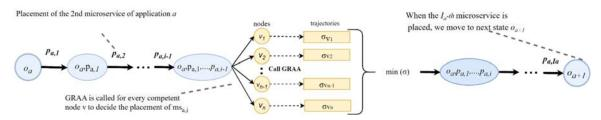


Figure 2: The multi-agent Rollout options for serving the *i*-th microservice of application a.

deduce the optimal placement for each microservice individually in a greedy manner. Next, we describe the multi-agent Rollout mechanism, a meta-heuristic algorithm that uses GRRA to provide an improved solution through an iterative process.

#### 4.1 Greedy Resource Allocation Algorithm (GRAA)

GRAA is a greedy heuristic that seeks to find a satisfactory even-though sub-optimal solution by serving the application demands in a best fit manner. GRAA takes as input the infrastructure graph G =(V, E) along with all the applications' demands and its microservices described by graph  $G^a = (V^a, E^a)$  for application a,  $\forall a = 1, ..., A$ . Applications are served sequentially, one by one. After selecting an application, the first microservice of the application is selected and the candidate infrastructure nodes with enough resources are calculated in order to accommodate it. These nodes are ranked based on the objective function considering the cost and the latency introduced by the assignment of the microservice  $i = 1, ..., I_a$ . to each node. The best node  $v \in V$  is selected and the demanded by the microservice computing and memory resources are reserved. If the application consists of more than one microservices, the next microservice is selected. The same process is followed for the following microservice with the addition of the relative latency constraint between the communicating microservices. Hence, given the first microservice location, the nodes  $v' \in V$  with communication latency smaller to the limit by the microservices are selected,  $l_{\nu,\nu'} \leq \lambda_{\mu_{\alpha,1},\mu_{\alpha,2}}$ . If more than one node is found, it places the second microservice in the best one (it could be the same node as the first microservice). The same process is repeated until the  $I_a$  -th microservice of the application is served. If it is not possible to find a node to host an application's microservice, the procedure is re-initiated for the same application considering the second-best node for the first microservice and so on. When a solution is found the utilization of the

resources is updated and the application is marked as served. The above process is repeated for all applications, returning the final assignment and the value of the objective function (Eq. 1). From the description of the aforementioned procedure, it may be the case where the selection of the first node can make the execution of an application impossible due to the latency constraint among the microservices of the application. Although this may happen for the edge resources which are characterized by limited capacity of resources, this does not stand for the abundant cloud resources, which are able to execute the application demands at the price of increased propagation latency. The complexity of this approach is polynomial with a worst-case execution time of  $O(|A| \cdot |I_{\alpha}| \cdot |V|)$ , assuming that all the nodes |V| are candidate locations to serve the first microservice of each application. A typical iteration of this algorithm is presented in the flowchart of Fig. 1.

## 4.2 Multi-Agent Rollout Mechanism

To further improve the performance of the aforementioned greedy heuristic, we also developed a multi-agent Rollout mechanism. Rollout (Bertsekas, 2010; Bertsekas et al., 1997) is among the most known reinforcement leaning techniques that aims to provide a close to optimal solution by leveraging a base policy (like GRAA). It is an iterative process that takes each time as input an instance of the resource assignment problem (concerning applications with microservices) with a partial solution of the problem (some microservices assigned to nodes) and constructs step-by-stem the solution. This technique becomes particularly useful when the exact methods are too slow and/or when solutions provided by heuristics are inefficient.

Assuming that the first (a-1) applications have been served and application *a* is going to be served, the multi-agent rollout heuristic gets as input a solution path  $o = [o_1, ..., o_{a-1}]$  of size  $\sum_{k=1}^{a-1} o_k \cdot I_k$ , where states  $o_k$ , for k = 1, ..., a - 1 contains the assignment of the microservices of the application k = 1, ..., a - 1 to processing nodes. Then, state  $o_a$  is broken down into  $I_a$  stages each one corresponding to the allocation of resources of one of the  $I_a$ microservices that make up application a to processing nodes. Initially, a number of possible placements  $P_{a,i}$  for each microservice  $i = 1, ..., I_a$ that is going to be served are calculated. Next, to decide for the placement of a microservice *i*, one of the available placement options  $p \in P_{a,i}$  is selected and the respective service cost is calculated based on the provided objective function, while the cost for the remaining microservices and applications is calculated making use of the GRAA heuristic (base policy), resulting in a total cost  $\sigma_p$ . When all the possible placements  $P_i$  of microservice *i* have been performed, the one that provides the lowest cost  $\sigma_i$  is selected (Fig 2.). The utilization of the node that serves the microservice is updated accordingly, the microservice is marked as served and the procedure continues with the following microservice. The placement of the microservice  $I_a$  of application aindicates the transition to state  $o_{a+1}$  and the same procedure is repeated until all the application demands A are served. At the end, the allocation of resources to nodes is returned along with the weighted cost for the performed assignment.

Consider an application a consisting of  $I_a$  microservices. Each microservice can be placed (in the general scenario) in one of the nodes of the infrastructure, resulting in a state size of  $|V|^{Ia}$  for the collective decision of the application's placement. When the allocation of resources of an application a is broken down into  $|I_a|$  sequential decisions and by applying one agent-at-a-time instead of all-agents-at-once the state space is reduced into  $|V| \cdot |I_a|$  states. In this case, the control space complexity from the different options when serving the applications is traded off with state space complexity and the computational requirements are proportional to the number of microservices and the number of computing nodes of the examined infrastructure.

## **5** SIMULATION EXPERIMENTS

To perform our experiments, we considered two topologies for the hierarchical cloud-edge infrastructure, with different characteristics regarding the number of nodes at the different layers and their computing capacity (Table 1): a basic that consists of 19 nodes and an extended that consists of 53 nodes, with the cloud having enough capacity to serve the examined workloads. For both topologies, we assumed that they are organized into a hierarchical infrastructure that consists of nodes (locations) that belong to three different layers namely the near-edge, far-edge and cloud. In the basic topology, we considered (i) 15 near edge resources equipped with an integer number of CPU and memory units taken from the uniform distribution in the close interval [4,8] and [4,16] respectively with an operating cost taken in the interval [6-8], (ii) 3 far edge nodes with [80-120] and [120-200] CPU and Memory resource and relative cost [3,4] and (iii) 1 cloud locations with 500 CPU units and 1000 Memory units with cost in the close interval [1,2]. The operational cost  $o_v$  is measured in normalized cost units to fit our mathematical model. The network cost coefficient values  $n_v$  are drawn from (Rutledge, 2020).

The propagation delay is measured in normalized latency units. We considered the propagation delay between the data-source and the cloud layers to be approximately 5 times greater than between the datasource and near-edge. The exact distances are not well defined nor standardized, but we used (Madden, 2020) as a guideline/estimation. The communication delays among the layers were calculated accordingly. Note that the basic topology was used for performance comparison between our GRAA heuristic, the multi-agent Rollout, and the built-in optimal MILP solver of Matlab. The execution times for the optimal solver became prohibitively large for larger configurations, hence the use of the basic topology. The extended topology considers the same node attributes, but their numbers are scaled to 40 near-edge nodes, 10 far-edge nodes and 3 central cloud locations. The extended topology was used for the rest of the experiments to provide a closer-to-realworld scenario and demonstrate the scalability of the proposed algorithms.

Table 1: The characteristics of the computing nodes of the basic and extended topologies.

	Near-Edge	Far-Edge	Cloud
Basic topology (#Nodes)	15	3	1
Extended topology (#Nodes)	40	10	3
Cv	[4, 8]	[80-120]	500
$r_v$	[4, 16]	[120-200]	1000
0,	[2, 3]	[1,1.5]	[0.3,0.7]
n <sub>v</sub>	0.1	0.25	0.5

With regards to the workload, the demands were generated randomly at the near-edge nodes consisting of microservices drawn from the uniform distribution in the close interval [1,5]. The size of the workload of each application was randomly selected in the interval [1,5], measured in normalized size units. Dependencies between pairs of microservices were created randomly with probability equal to 0.3, while the latency constraint among them varies in the close interval [0.5,3.5] latency units. The processing and memory requirements of each microservice are drawn from the uniform distribution in the close interval [1, 4] and [1, 8] respectively. The proposed mechanisms were developed in MATLAB and the experiments were conducted on a 6 core 2.6 GHz Intel Core i7 PC with 12 GB of RAM.

Initially, we compared the performance of the multi-agent rollout and the greedy heuristic with the optimal solution provided by the MILP in means of execution time and optimality for randomly selected application demands (ranging from 50 to 300) and for weighting coefficient 0.01. This coefficient corresponds to the latency optimization problem, but with a minimal inclusion of cost.

Table 2: The total cost and the execution time for w=0.01 for the different mechanisms.

Application demands	MILP		Multi-agent Rollout		GRAA	
	Obj. value	Exec. Time (sec)	Obj. value	Exec. Time (sec)	Obj. value	Exec. Time (sec)
50	55.92	92.37	56.31	17.3	56.84	0.12
100	115.15	507.42	116.17	69.42	117.90	0.22
150	228.51	2453.16	236.49	147.72	252.38	0.35
200	409.94	10000	421.6	252.09	438.62	0.47
250	657.8	10000	675.42	349.74	702.37	0.67
300	-	10000	1051.8	348.82	1079.2	0.89

Regarding the performance of the proposed mechanisms, GRAA, which is a best-fit heuristic, had the worst performance, with a gap up to 10% from the optimal solution, whereas the Multi-agent Rollout managed to generate solutions within 3.5% of the optimal in all cases. As for the execution time, GRAA exposed the lowest execution time in the order of milliseconds even for higher workloads, while Rollout's execution time growth is polynomial with the workload increment. Finally, the MILP solver had exponentially increasing execution times, and for the workload sizes of 200 and 250 application demands, it finished its operation withing the time limit that was set, while for the largest workload did not managed to produce a feasible solution during this period.

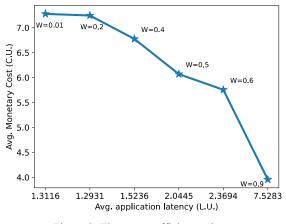


Figure 3: The pareto efficiency chart.

In Fig. 3, we present the allocative efficiency chart for the two objectives that are taken into consideration, namely the monetary cost for the application execution and the average latency per application for the different weighting co-efficients that are used in the objective function. As expected, the lowest cost is achieved when cloud resources are highly utilized and thus the propagation latency increases as cloud resources are located in a few distant locations to which the data are transferred. When the single optimization criterion is the minimized by 70% compared to the previous case, while the monetary cost is increased by almost 75%.

Next, we examined the utilization of edge and cloud resources for serving 600 cloud native application demands for the different weighting coefficients w (Fig. 4.a). Edge resources are utilized more in small weight values, as the objective is approaching the delay minimization and edge layers consist of nodes in geographic proximity to the datasource. In this case the microservices of an application expand over the resources of the edge layer, which is known as horizontal scaling. On the other hand, cloud resources are heavily utilized in high w values, as the objective is approaching the monetary cost minimization, thus the "cheap" cloud nodes are preferred. For intermediate values of w, applications microservices are allocated over the edge-cloud continuum which is known as vertical scaling. This showcases the importance of edge resources in the minimization of the applications latency for time critical operations.

Finally, in Fig.4.b we examined the contribution of networking and operational cost for the different weighting co-efficient values. When the objective function targets the minimization of the monetary cost, the cloud resources are preferred with the operational and networking cost contributing almost

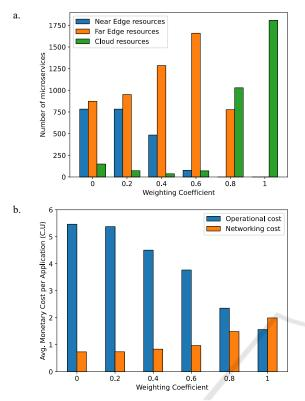


Figure 4: a. The number of microservices allocated at the near/far edge and the cloud and b. the operational and networking cost for the different objective co-efficients.

equally to the total cost, as the processing cost is low while the networking cost increases for the transferring the application data to the cloud. On the other hand, when the objective is the minimization of latency and edge resources are utilized, the processing cost of the edge resources is the main factor of the total monetary cost, with the networking cost corresponding to 12% of the total cost.

## **6** CONCLUSIONS

In this work, we addressed the problem of resource allocation in multi-layered edge-cloud infrastructures for optimally serving cloud-native applications. We considered multiple important (and often neglected) parameters, such as the delay constraints posed by the dependencies among microservices. GRAA was developed to provide a sub-optimal solution and to be used by the Rollout technique for further optimization. We demonstrated the trade-off between delay and monetary cost of service and proved the quality of the Rollout technique, which provided a significant improvement in the GRAA's solution, while also maintaining a low computational time. We aspire to further investigate this problem by adding more parameters into our objective, such as security and bandwidth consumption. In addition, we aim to provide a more realistic scenario by collecting real application and infrastructure data as well as solving the corresponding on-line problem. Finally, we aim to fully explore the capabilities of Rollout by implementing it with different base policies.

## ACKNOWLEDGEMENTS

The work presented is supported by the EU Horizon 2020 research and innovation program under grant agreement No. 101017171 in the context of the MARSAL project and by the Hellenic Foundation for Research and Innovation (H.F.R.I.) under the "2nd Call for H.F.R.I. Research Projects to support Faculty Members & Researchers" (Project Number: 04596).

## REFERENCES

- Akbar, M. S., Hussain, Z., Sheng, Q. Z., & Mukhopadhyay, S. (2022). 6G Survey on Challenges, Requirements, Applications, Key Enabling Technologies, Use Cases, AI integration issues and Security aspects. http://arxiv.org/abs/2206.00868
- Alfakih, T., Hassan, M. M., Gumaei, A., Savaglio, C., & Fortino, G. (2020). Task offloading and resource allocation for mobile edge computing by deep reinforcement learning based on SARSA. *IEEE Access*, 8, 54074–54084. https://doi.org/10.1109/ACCESS. 2020.2981434
- Bernstein, D. (2014). Containers and cloud: From LXC to docker to kubernetes. *IEEE Cloud Computing*, 1(3), 81–84. https://doi.org/10.1109/MCC.2014.51
- Bertsekas, D. P. (2010). Rollout Algorithms for Discrete Optimization: A Survey.
- Bertsekas, D. P., Tsitsiklis, J. N., Wu, C., Bertsekas, D. P., Tsitsiklis, J. N., & Wu ', C. (1997). Rollout Algorithm For Combinatorial Optimization ROLLOUT ALGORITHMS FOR COMBINATORIAL OPTIMIZATION.
- Chen, L., Xu, Y., Lu, Z., Wu, J., Gai, K., Hung, P. C. K., & Qiu, M. (2021). IoT Microservice Deployment in Edge-Cloud Hybrid Environment Using Reinforcement Learning. *IEEE Internet of Things Journal*, 8(16), 12610–12622. https://doi.org/10.1109/JIOT.2020. 3014970
- da Silva, R. A. C., & da Fonseca, N. L. S. (2018). Resource allocation mechanism for a fog-cloud infrastructure. *IEEE International Conference on Communications*, 2018-May. https://doi.org/10.1109/ICC.2018.8422237
- Dangi, R., Lalwani, P., Choudhary, G., You, I., & Pau, G. (2021). Study and Investigation on 5G Technology: A

Systematic Review. *Sensors (Basel, Switzerland)*, 22(1). https://doi.org/10.3390/s22010026

- Goethals, T. (n.d.). *FLEDGE: Kubernetes Compatible Container Orchestration on Low-resource Edge Devices.*
- Kiran, N., Liu, X., Wang, S., & Changchuan, Y. (2020). VNF Placement and Resource Allocation in SDN/NFVenabled MEC Networks.
- Li, X., Lian, Z., Qin, X., & Jie, W. (2018). Topology-aware resource allocation for IoT services in clouds. *IEEE* Access, 6, 77880–77889. https://doi.org/10.1109/ ACCESS.2018.2884251
- Madden, J. (n.d.). Edge computing and transmission costs -DCD. Retrieved December 8, 2022, from https://www.edgecomputing-news.com/2020/10/29/an alysis-economics-of-edge-computing/
- Mutlag, A. A., Ghani, M. K. A., Mohammed, M. A., Lakhan, A., Mohd, O., Abdulkareem, K. H., & Garcia-Zapirain, B. (2021). Multi-agent systems in fog-cloud computing for critical healthcare task management model (CHTM) used for ECG monitoring. *Sensors*, 21(20). https://doi.org/10.3390/s21206923
- Pallewatta, S., Kostakos, V., & Buyya, R. (2019). Microservices-based IoT application placement within heterogeneous and resource constrained fog computing environments. UCC 2019 - Proceedings of the 12th IEEE/ACM International Conference on Utility and Cloud Computing, 71–81. https://doi.org/10.1145/ 3344341.3368800
- Ren, Z., Wang, W., Wu, G., Gao, C., Chen, W., Wei, J., & Huang, T. (2018, September 16). Migrating web applications from monolithic structure to microservices architecture. ACM International Conference Proceeding Series. https://doi.org/10.1145/3275219. 3275230
- Rutledge, K. (n.d.). Analysis\_ The economics of edge computing.
- Sallam, G., & Ji, B. (2019). Joint Placement and Allocation of VNF Nodes with Budget and Capacity Constraints. http://arxiv.org/abs/1901.03931
- Santoro, D., Zozin, D., Pizzolli, D., de Pellegrini, F., & Cretti, S. (2018). Foggy: A Platform for Workload Orchestration in a Fog Computing Environment. https://doi.org/10.1109/CloudCom.2017.62
- Shah, S. D. A., Gregory, M. A., & Li, S. (2021). Cloud-Native Network Slicing Using Software Defined Networking Based Multi-Access Edge Computing: A Survey. In *IEEE Access* (Vol. 9, pp. 10903–10924). Institute of Electrical and Electronics Engineers Inc. https://doi.org/10.1109/ACCESS.2021.3050155
- Shi, W., Cao, J., Zhang, Q., Li, Y., & Xu, L. (2016). Edge Computing: Vision and Challenges. *IEEE Internet of Things Journal*, 3(5), 637–646. https://doi.org/10.1109/ JIOT.2016.2579198
- Villamizar, M., Garces, O., Castro, H., Verano, M., Salamanca, L., Casallas, R., & Gil, S. (2015). Evaluating the monolithic and the microservice architecture pattern to deploy web applications in the cloud. 2015 10th Colombian Computing Conference,

*10CCC* 2015, 583–590. https://doi.org/10.1109/ ColumbianCC.2015.7333476

Wang, S., Guo, Y., Zhang, N., Yang, P., Zhou, A., & Shen, X. (2021). Delay-Aware Microservice Coordination in Mobile Edge Computing: A Reinforcement Learning Approach. *IEEE Transactions on Mobile Computing*, 20(3), 939–951. https://doi.org/10.1109/TMC.2019. 2957804.