# Prediction of Antimicrobial Peptides Using Deep Neural Networks

Ümmü Gülsüm Söylemez<sup>1</sup><sup>1</sup><sup>1</sup><sup>0</sup>, Malik Yousef <sup>2</sup><sup>1</sup><sup>0</sup> and Burcu Bakir-Gungor<sup>3</sup><sup>0</sup>

<sup>1</sup>Department of Software Engineering, Faculty of Engineering, Muş Alparslan University, Muş, Turkey <sup>2</sup>Department of Information Systems, Zefat Academic College, Zefat 13206, Israel <sup>3</sup>Department of Computer Engineering, Faculty of Engineering, Abdullah Gul University, Kayseri, Turkey

Keywords: Antimicrobial Peptides, Deep Neural Networks, Physicochemical Properties.

Abstract: Antimicrobial peptides (AMPs) are crucial elements of the innate immune system; and they are effective against bacteria that cause several diseases. These peptides are investigated as potential alternatives of antibiotics to treat infections. Since wet lab experiments are expensive and time-consuming, computational methods become crucial in this field. In this study, we suggest a computational technique for AMP prediction using deep neural networks (DNN). We trained a DNN classifier using physicochemical features that include a sequential model; and evaluated the model with 10-fold cross-validation on a benchmark dataset. We compared our method with other machine learning approaches and demonstrated that the method we developed generates higher performance (accuracy: 92%, precision: 92%, recall: 93%, f1: 93%, AUC: 98%). In our experiments, we have realized that there is a strong positive correlation between the 'Normalized Hydrophobic Moment' feature and 'Angle Subtended by the Hydrophobic Residues' feature; and strong negative correlations between 'Normalized Hydrophobicity' feature and 'Disordered Conformation Propensity' feature, and between 'Amphilicity Index' - 'Disordered Conformation Propensity' features. We believe that the approach we proposed could guide further experimental studies and could facilitate the prediction of other types of AMPs having anticancer, antivirus, antiparasitic activities.

# **1** INTRODUCTION

Antimicrobial peptides (AMP), which are known as crucial elements of the innate immune system, are shown to be effective against a variety of pathogenic microorganisms, including bacteria, viruses, fungi, parasites, and others (Erdem Büyükkiraz & Kesmen, 2022). In recent years, AMPs have drawn attention as an alternative to chemical antibiotics due to the developing resistance of microbial infections (Thomas et al., 2010). AMPs have crucial roles including quick microbial elimination and later immunological regulation (Wang, 2014). These effects come into the scene since AMPs cause multiple bacterial harm, such as disruption of bacterial membranes, inhibition of protein, or interaction with specific intracellular targets (Bahar & Ren, 2013; Malmsten, 2014). As a result, AMPs became popular as novel medications.

Numerous computational techniques have been proposed recently to advance the identification and synthesis of antimicrobial drugs, and to accelerate the candidate selection (Hammami & Fliss, 2010). Sequence-based models have been trained using machine learning algorithms as the primary way to distinguish AMPs from non-AMPs. For example, Thomas et al. used supervised learning methods such as Random Forest (RF), Support Vector Machines (SVM) and Discriminant Analysis (DA) for prediction of AMPs based on physico-chemical features (Thomas et al., 2010). Their prediction models have the accuracy values of 93.2% for RF, 91.5% for SVM, and 87.5% for DA. Lata et al. utilized an SVM based model using amino acid composition as features (Lata et al., 2010). Their model achieved 92.14% accuracy for the antibacterial peptide classification problem. Joseph et al. developed an algorithm called ClassAMP, a combination of RF and SVM to predict the ability of

#### 188

Söylemez, Ü., Yousef, M. and Bakir-Gungor, B. Prediction of Antimicrobial Peptides Using Deep Neural Networks. DOI: 10.5220/001169000003414

In Proceedings of the 16th International Joint Conference on Biomedical Engineering Systems and Technologies (BIOSTEC 2023) - Volume 3: BIOINFORMATICS, pages 188-194 ISBN: 978-989-758-631-6; ISSN: 2184-4305

Copyright © 2023 by SCITEPRESS – Science and Technology Publications, Lda. Under CC license (CC BY-NC-ND 4.0)

<sup>&</sup>lt;sup>a</sup> https://orcid.org/0000-0002-6602-772X

<sup>&</sup>lt;sup>b</sup> https://orcid.org/0000-0001-8780-6303

<sup>&</sup>lt;sup>c</sup> https://orcid.org/0000-0002-2272-6270

a sequence to have antibacterial, antifungal or antiviral mode of action (Joseph et al., 2012). Several other computational tools have been developed for this purpose (Lata et al., 2007; Thakur et al., 2012; Xiao et al., 2013).

During recent years, deep learning techniques have been used for antimicrobial peptide prediction. Bhadra et al. developed an approach for sequences shorter than 30 amino acids (Bhadra et al., 2018). They achieved 77% accuracy with their deepAMP method, which combined a convolutional neural network with an ideal feature set with reduced amino acid composition. In addition, they evaluated their outcomes using RF and SVM algorithms. The SVM model reached 72% accuracy while the RF reached 75% accuracy. Schneider et al. presented a feedforward neural network using self-organizing maps as input layers on AMP data and achieved 92% accuracy (Schneider et al., 2017). Lin et al. developed a method called AI4AMP using 6 different physicochemical properties for encoding and a deep learning model (Lin et al., 2021). Witten et al. proposed a convolutional neural network (CNN) method for regression of AMP (Witten & Witten, 2019). Minimum Inhibition Concentration (MIC) values are used for regression. k-Nearest Neighbour (kNN) and Ridge Regression models are used for comparison with CNN. They showed that CNN model has better root mean square error performance (0.501) than other models used. Veltri et al. utilized a deep neural network model based on convolution and lstm layers using sequence to vector model for input layers (Veltri et al., 2018). They showed that their model has better performance when compared with state-of-the-art models.

In this study, we propose a deep neural network prediction model based on physico-chemical properties of sequences for identifying AMP. Various classification models are applied on the dataset, and the outcomes are compared using various performance metrics.

# 2 METHODS

#### 2.1 Dataset

The independent dataset used in this study was obtained from (Xiao et al., 2013). The dataset consists of 920 AMP sequences and 920 non-AMP sequences, which forms a two-class data set.

#### 2.2 Sequence Representation

The key to solving operational difficulties effectively is understanding how to formulate peptides mathematically into the fixed length features to create a robust AMP classification model. Table 1 shows example sequences included in the existing dataset. Each sequence is represented with 11 features obtained from DBAASP web server and labeled as "pos" if the sequence is AMP and "neg" if the sequence is Non-AMP.

#### 2.2.1 Generation of Physicochemical Features

Normalized Hydrophobic Moment, Normalized Hydrophobicity, Isoelectric Point, Penetration Depth, Tilt Angle, Disordered Conformation Propensity, Linear Moment, Propensity to in vitro Aggregation, Angle Subtended by the Hydrophobic Residues, Amphiphilicity Index, Propensity to PPII coil are used as physicochemical features. DBAASP (Vishnepolsky et al., 2018) web server is used to calculate these features.

#### 2.3 Deep Neural Network

Deep Neural Network is a machine learning method that allows us to train a model and to predict outputs for a given dataset. The artificial intelligence model can be trained using both supervised and unsupervised learning techniques. Neurons make up artificial neural networks, similar to the human brain. All neurons are linked together and have an impact on the result. There are three layers that make up neurons:

1. Input Layer; 2. Hidden Layer(s) and 3. Output Layer

The first hidden layer receives the input data from the input layer and transmits it. On our inputs, hidden layers run mathematical computations. Choosing the amount of hidden layers and neurons for each layer is one of the challenges in creating neural networks. The output layer returns the output data.

Dense layer allows neurons from one layer to be connected to the next layer as an input.

Batch Normalization (BN) is an algorithmic technique that speeds up and improves the stability of Deep Neural Network's training. BN is a normalization technique used in multilayer deep neural networks to reduce the covariance between hidden layers. The input of each layer is used by normalizing the output vector of the previous layer. Activation function determines whether or not a neuron should be activated by generating a weighted

Sequence	Norm. Hyd. Moment	Norm. Hydrophobicity	Isoelectric Point	Penet. Depth	Tilt Angle	Dis. Conf. Propensity	Linear Moment	Prop. to in vitro Aggregation	Angle Subt. by the Hydr. Residues	Amph. Index	Prop. to PPII coil	class
MPIAQIHILEG RSDEQKETLIR EVSEAISRSLD APLTSVRVIIT EMAKGHFGIG GELASKVRR	0.42	-0.53	7.66	30	110	0.20	0.15	4.77	20.00	0.63	0.97	neg
GTLPCESCVWI PCISSVVGCSC KSKVCYKN	0.23	-0.70	7.83	30	44	0.33	0.39	12.84	40.00	0.81	1.14	pos
TPCGESCVYIP CISGVIGCSCT DKVCYLN	0.27	-0.99	3.94	30	136	0.49	0.32	7.67	60.00	0.52	1.11	pos
IWGIGCNP	0.93	-1.27	3.50	14	15	0.42	0.56	0.79	110.0	0.87	1.05	neg

Table 1: Representation of the physico-chemical characteristics of AMP and Non-AMP peptides that are included in the dataset, obtained from DBAASP (Vishnepolsky et al., 2018).

total and then including a bias with it. The activation function's objective is to add non-linearity to a neuron's output.

#### 2.4 Machine Learning Models for Comparison

In this study we have considered different Machine Learning algorithms for comparisons. The Support Vector Machines (SVM) find the optimal hyperplane based on the super vectors from each class (Cortes & Vapnik, 1995). k-Nearest Neighbour is defined as the classification of the data that has not yet been assigned to a class by setting it in the optimal class based on the distance which is calculated by comparing the data of the unknown class with the other data in the training set (Fix & Hodges, 1989). The bagging approach seeks to retrain the basic learner by creating new training sets from an old training set. By using estimators on the bootstrapped samples collected from the original dataset, an ensemble is created (Breiman, 1996). Gradient Boosting algorithm is a machine learning technique that creates prediction models similar to decision trees for regression and classification problems (Friedman, 2002). A decision tree is built using the data set as it is, and a new decision tree is created based on its errors. Thus, a large number of decision trees are created. The gradient boosting technique gives the final decision by finding the sum of the decisions made by all these trees.

#### 2.5 Model Construction

As the details are illustrated in Figure 1, a deep neural network algorithm is utilized to classify a sequence as AMP or non-AMP. In our experiments, we used 10-fold cross validation. We use 90% of data as training and 10% as testing. For the first two activation functions 'relu' and for the last one 'sigmoid' are applied for classification. 'Binary Cross Entropy' is used as a loss function and 'adam' is applied as an optimizer.

# 2.6 Performance Metrics

Several performance evaluation criteria, including accuracy, precision, recall, AUC and F1 measure, were computed to evaluate the performance of our models. These measures are defined as follows:

$$Accuracy = \frac{TP + TN}{TP + TN + FN + FP}$$
(1)

$$Recall(Sensitivity) = \frac{TP}{TP + FN}$$
(2)

$$Precision = \frac{TP}{TP + FP}$$
(3)

$$F1 = \frac{2TP}{2TP + FP + FN}$$
(4)

where TP stands for "true positive", TN for "true negative", FP for "false positive", and FN for "false negative".

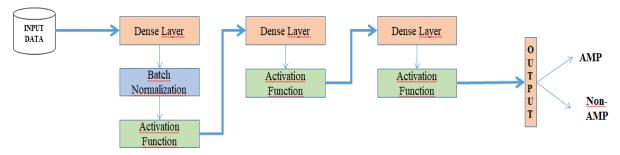


Figure 1: The architecture of the network consists of three blocks. First block consists of a dense layer, a batch normalization layer, an activation layer and it is connected to the following one. The second block does not have a batch normalization layer and it is connected to the previous and following blocks. The last block consists of a dense layer and an activation function layer and it is connected to the previous block and output section.

### **3 RESULT**

In our study, we have used 11 physicochemical features that we mentioned above. We applied different machine learning methods to classify each peptide according to being AMP or not. We used different performance metrics such as accuracy, precision, recall, F1 measure, Area Under Curve (AUC) for comparison. As shown in Table 2, our methods achieve higher performances for all abovementioned metrics. Figure 2 represents the AUC values for all tested classifiers. Our prediction method yielded the best AUC result with 98%. In this study we used a 10 fold cross validation technique; calculated physicochemical properties and used them as features. Other studies that use the same dataset do not use these features and they use different peptide properties (Meher et al., 2017; Veltri et al., 2017; Xiao et al., 2013). They also apply different cross validation techniques. For these reasons no comparative evaluation could be made with these above-mentioned studies.

Table 2: Comparison of our model with different machine learning algorithms on the dataset in use.

Model	Accuracy	Precision	Recall	F1	AUC	
SVM	0.77	0.71	0.93	0.80	0.90	
kNN	0.80	0.87	0.79	0.80	0.86	
Bagging	0.84	0.88	0.81	0.82	0.91	
Gradient Boosting	0.87	0.90	0.88	0.87	0.97	
DNN Model	0.92	0.92	0.93	0.93	0.98	

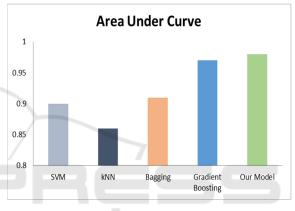


Figure 2: Comparison of classifiers based on Area Under Curve (AUC) metric.

The Pearson correlation values between all feature pairs have been calculated using the Python Seaborn Library in order to assess the pairwise correlations of the features. These relations are depicted in Figure 3. According to the correlation heatmap (shown in Figure 3), there is a strong positive correlation between 'Normalized Hydrophobic Moment' and 'Angle Subtended by the Hydrophobic Residues' features; and strong negative correlations between 'Normalized Hydrophobicity' and 'Disordered Conformation Propensity' and between 'Amphilicity Index' and 'Disordered Conformation Propensity' features. Except these, there are no other significant correlations found between other feature pairs.

# 3.1 Feature Scoring and Feature Ranking

Since deep neural networks do not allow us to calculate importance scores for the features, we refer to the Gradient Boosting model, which generated the second highest performance in our experiments. Hence, we scored each feature based on the Gradient Boosting model. We have realised that Angle Subtended by the Hydrophobic Residues, Propensity to in vitro Aggregation and Isoelectric Point are more important features than others when we examine the score for each feature.

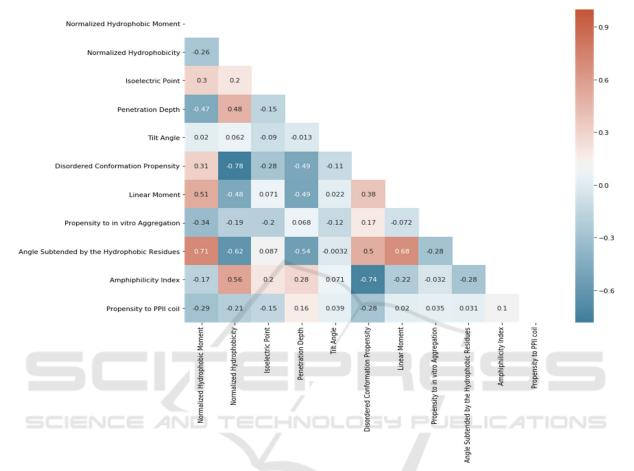


Figure 3: Correlation heatmap of physicochemical features, extracted from dataset in use.

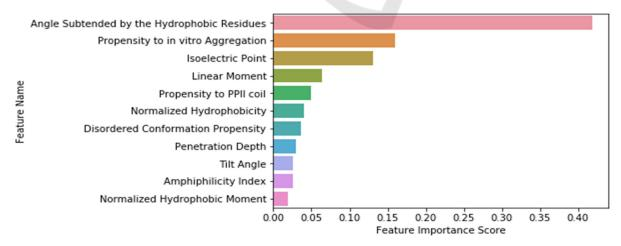


Figure 4: Feature scoring according to their importances in classification using Gradient Boosting model.

#### 4 DISCUSSION

Antimicrobial peptides (AMPs) are crucial elements of the innate immune system and they are efficient against bacteria that cause several diseases. These peptides are investigated as potential alternatives to antibiotics in order to treat infections. Since wet lab experiments are expensive and time-consuming, computational methods become crucial. In this study, we suggest a precise computational technique for AMP prediction using deep neural networks (DNN). We evaluated the DNN classifier using physicochemical Physicochemical features. properties are one of the most frequently used features for this problem(Lin et al., 2021; Moretta et al., 2020; Vishnepolsky et al., 2019). In our previous work, we have demonstrated that these features perform better in predicting and describing the dataset than other features and these properties should be taken into account while developing novel models (Söylemez et al., 2022). In this respect, we focused on these features for this study and obtained satisfactory results for different performance metrics (Table 2). Additionally, it was found that Angle Subtended by the Hydrophobic Residues is the greatest distinguishing factor for antimicrobial peptide prediction using the feature significance attribute of the Gradient Boosting model.

# 5 CONCLUSION

AMPs are essential components of the innate immune system and gaining importance in drug development. Identification of AMPs has emerged as a critical research area. The findings of this study suggest that the model designed offers a reliable and practical method.

We proposed a deep neural network based model using different physicochemical features. We demonstrated that our model outperformed its competitors when we compared with regular machine learning models such as SVM, kNN, Bagging and Gradient Boosting. We believe that the approach we proposed could guide further experimental studies and could facilitate the prediction of other types of AMPs having anticancer, antivirus, antiparasitic activities.

# REFERENCES

- Bahar, A., & Ren, D. (2013). Antimicrobial Peptides. *Pharmaceuticals*, 6(12), 1543–1575. https://doi.org/ 10.3390/ph6121543
- Bhadra, P., Yan, J., Li, J., Fong, S., & Siu, S. W. I. (2018). AmPEP: Sequence-based prediction of antimicrobial peptides using distribution patterns of amino acid properties and random forest. *Scientific Reports*, 8(1), 1697. https://doi.org/10.1038/s41598-018-19752-w
- Breiman, L. (1996). Bagging predictors. *Machine Learning*, 24(2), 123–140. https://doi.org/10.1007/ BF00058655
- Cortes, C., & Vapnik, V. (1995). Support-vector networks. *Machine Learning*, 20(3), 273–297. https://doi.org/ 10.1007/BF00994018
- Erdem Büyükkiraz, M., & Kesmen, Z. (2022). Antimicrobial peptides (AMPs): A promising class of antimicrobial compounds. *Journal of Applied Microbiology*, 132(3), 1573–1596. https://doi.org/10. 1111/jam.15314
- Fix, E., & Hodges, J. L. (1989). Discriminatory Analysis. Nonparametric Discrimination: Consistency Properties. International Statistical Review / Revue Internationale de Statistique, 57(3), 238. https://doi.org/10.23 07/1403797
- Friedman, J. H. (2002). Stochastic gradient boosting. Computational Statistics & Data Analysis, 38(4), 367– 378. https://doi.org/10.1016/S0167-9473(01)00065-2
- Hammami, R., & Fliss, I. (2010). Current trends in antimicrobial agent research: Chemo- and bioinformatics approaches. *Drug Discovery Today*, 15(13–14), 540–546. https://doi.org/10.1016/j.drudis. 2010.05.002
- Joseph, S., Karnik, S., Nilawe, P., Jayaraman, V. K., & Idicula-Thomas, S. (2012). ClassAMP: A Prediction Tool for Classification of Antimicrobial Peptides. *IEEE/ACM Transactions on Computational Biology* and Bioinformatics, 9(5), 1535–1538. https://doi.org/10.1109/TCBB.2012.89
- Lata, S., Mishra, N. K., & Raghava, G. P. (2010). AntiBP2: Improved version of antibacterial peptide prediction. *BMC Bioinformatics*, 11(S1), S19. https://doi.org/ 10.1186/1471-2105-11-S1-S19
- Lata, S., Sharma, B., & Raghava, G. (2007). Analysis and prediction of antibacterial peptides. *BMC Bioinformatics*, 8(1), 263. https://doi.org/10.1186/ 1471-2105-8-263
- Lin, T.-T., Yang, L.-Y., Lu, I.-H., Cheng, W.-C., Hsu, Z.-R., Chen, S.-H., & Lin, C.-Y. (2021). AI4AMP: An Antimicrobial Peptide Predictor Using Physicochemical Property-Based Encoding Method and Deep Learning. *MSystems*, 6(6), e00299-21. https://doi.org/10.1128/mSystems.00299-21
- Malmsten, M. (2014). Antimicrobial peptides. Upsala Journal of Medical Sciences, 119(2), 199–204. https://doi.org/10.3109/03009734.2014.899278
- Meher, P. K., Sahu, T. K., Saini, V., & Rao, A. R. (2017). Predicting antimicrobial peptides with improved accuracy by incorporating the compositional, physico-

chemical and structural features into Chou's general PseAAC. *Scientific Reports*, 7(1), 42362. https://doi.org/10.1038/srep42362

- Moretta, A., Salvia, R., Scieuzo, C., Di Somma, A., Vogel, H., Pucci, P., Sgambato, A., Wolff, M., & Falabella, P. (2020). A bioinformatic study of antimicrobial peptides identified in the Black Soldier Fly (BSF) Hermetia illucens (Diptera: Stratiomyidae). *Scientific Reports*, 10(1), 16875. https://doi.org/10.1038/s41598-020-74017-9
- Schneider, P., Müller, A. T., Gabernet, G., Button, A. L., Posselt, G., Wessler, S., Hiss, J. A., & Schneider, G. (2017). Hybrid Network Model for "Deep Learning" of Chemical Data: Application to Antimicrobial Peptides. *Molecular Informatics*, 36(1–2), 1600011. https://doi.org/10.1002/minf.201600011
- Söylemez, Ü. G., Yousef, M., Kesmen, Z., Büyükkiraz, M. E., & Bakir-Gungor, B. (2022). Prediction of Linear Cationic Antimicrobial Peptides Active against Gram-Negative and Gram-Positive Bacteria Based on Machine Learning Models. *Applied Sciences*, 12(7), 3631. https://doi.org/10.3390/app12073631
- Thakur, N., Qureshi, A., & Kumar, M. (2012). AVPpred: Collection and prediction of highly effective antiviral peptides. *Nucleic Acids Research*, 40(W1), W199– W204. https://doi.org/10.1093/nar/gks450
- Thomas, S., Karnik, S., Barai, R. S., Jayaraman, V. K., & Idicula-Thomas, S. (2010). CAMP: A useful resource for research on antimicrobial peptides. *Nucleic Acids Research*, 38(suppl\_1), D774–D780. https://doi.org/ 10.1093/nar/gkp1021
- Veltri, D., Kamath, U., & Shehu, A. (2017). Improving Recognition of Antimicrobial Peptides and Target Selectivity through Machine Learning and Genetic Programming. *IEEE/ACM Transactions on Computational Biology and Bioinformatics*, 14(2), 300–313. https://doi.org/10.1109/TCBB.2015.2462364
- Veltri, D., Kamath, U., & Shehu, A. (2018). Deep learning improves antimicrobial peptide recognition. *Bioinformatics*, 34(16), 2740–2747. https://doi.org/ 10.1093/bioinformatics/bty179
- Vishnepolsky, B., Grigolava, M., Zaalishvili, G., Karapetian, M., & Pirtskhalava, M. (2018). DBAASP Special prediction as a tool for the prediction of antimicrobial potency against particular target species. *Proceedings of 4th International Electronic Conference* on Medicinal Chemistry, 5608. https://doi.org/10.33 90/ecmc-4-05608
- Vishnepolsky, B., Zaalishvili, G., Karapetian, M., Nasrashvili, T., Kuljanishvili, N., Gabrielian, A., Rosenthal, A., Hurt, D. E., Tartakovsky, M., Grigolava, M., & Pirtskhalava, M. (2019). De Novo Design and In Vitro Testing of Antimicrobial Peptides against Gram-Negative Bacteria. *Pharmaceuticals*, 12(2), 82. https://doi.org/10.3390/ph12020082
- Wang, G. (2014). Human Antimicrobial Peptides and Proteins. *Pharmaceuticals*, 7(5), 545–594. https://doi.org/10.3390/ph7050545

- Witten, J., & Witten, Z. (2019). Deep learning regression model for antimicrobial peptide design [Preprint]. Bioinformatics. https://doi.org/10.1101/692681
- Xiao, X., Wang, P., Lin, W.-Z., Jia, J.-H., & Chou, K.-C. (2013). iAMP-2L: A two-level multi-label classifier for identifying antimicrobial peptides and their functional types. *Analytical Biochemistry*, 436(2), 168–177. https://doi.org/10.1016/j.ab.2013.01.019

194