Patchouli (Pogostemon cablin Benth): Chemistry, Biology, and Anti-inflammatory Activities: A Review

Khairan^{1,2,3,4}, Syaifullah Muhammad^{4,5} and Muhammad Diah⁶

¹Departement of Pharmacy, Universitas Syiah Kuala, Banda Aceh, Indonesia

² Pusat Riset Obat Herbal, Universitas Syiah Kuala, Banda Aceh, Indonesia

³Pusat Riset Etnoscience, Universitas Syiah Kuala, Banda Aceh, Indonesia

⁴PUI-Nilam Aceh-Atsiri Research Centre, Universitas Syiah Kuala, Banda Aceh, Indonesia

⁵Department of Chemical Engineering, Universitas Syiah Kuala, Banda Aceh, Indonesia

⁶Division of Cardiology, Department of Internal Medicine, Dr. Zainoel Abidin Hospital, Faculty of Medicine, Universitas Syiah Kuala, Banda Aceh, Indonesia

Pogostemon cablin Benth, Phytochemicals, Biology Activities, Anti-Inflammatory Activity. Keywords:

Abstract: Patchouli (Pogostemon cablin Benth) is an essential oil and an aromatic medicinal plant, industrially valued due to widely used in flavours, fragrance and pharmaceuticals. Recently, researchers are showing deep interest towards patchouli alcohol. In Indonesia, patchouli is commonly known as 'nilam' which stand for Nederlands Indische Land ook Acheh Maatscappij. Understanding the chemistry, biology, and anti-inflammatory activities allows its utilization in medicine, toiletries, perfumery and insecticides. This review provides a comprehensive information on chemical compositions of patchouli species and its extracts by gas chromatography-mass spectroscopy (GC-MS) and gas chromatography-flame ionization detection (GC-FID). The biological activities of patchouli towards microorganisms is also being reviewed. This review also provides an additional information on anti-inflammatory activities of Pogostemon cablin Benth.

1 **INTRODUCTION**

Nowadays, the natural product from plants are widely used as herbal medicines and health therapy to treat various diseases. Some products including essential oils, dyes, cosmetics, and drugs also derived from natural products. Currently, several medicinal and aromatic plants are widely cultivated by farmers and industrial agricultural both large and small scale to obtain plants metabolites that are indispensable for industrial needs (Lubbe and Verpoorte, 2011). The aromatic plants are capable to produce some essentials oils that are useful for several therapeutics such as pharmaceutical, perfume and food industries. For example, perfumes, cosmetics, and other health products used 90% of essential oils sourced from plants.

In Indonesia, patchouli oil (Pogostemon cablin Benth) is commonly known as 'NILAM' which stand for Nederlands Indische Land ook Acheh Maatscappij. P. cablin is an herbaceous plant, spread in Southeast Asia, especially Vietnam, Malaysia, Thailand, and Indonesia. P. cablin mainly contains of

patchouli alcohol, this compound is functioned as long-lasting aroma or as fixative in perfumes industries. This compound commonly used as indicator to determine the quality of essential oils from patchouli (Anonis, 2006). Patchouli alcohol, commonly used in the perfume manufacturing industry and some products such as soap, detergents, body lotions, and cosmetics (Swamy and Sinniah, 2015), deodorants, and insecticides (Hasegawa et al., 1992).

P. cablin is also known contain several metabolites such as sesquiterpenes, hydrocarbons, patchoulol, patchoulene. bulnesene, guaiene. caryophyllene, elemene, and copaene. P. cablin also contains others bioactive compounds such as flavonoids and glycosides (Hasegawa et al., 1992). In addition, patchouli oil is also widely used as sexual aromatherapy to increase arousal (aphrodisiac), to mitigate depression, and anxiety to calm nerves. Several studies reported that patchouli oil are potentials used for treatments of antimicrobial, analgesic, antioxidant, antiplatelet, aphrodisiac, antidepressant, antithrombotic, antimutagenic.

Khairan, ., Muhammad, S. and Diah, M.

In Proceedings of the 2nd International Conference of Essential Oils (ICEO 2019), pages 67-73 ISBN: 978-989-758-456-5

Copyright © 2020 by SCITEPRESS - Science and Technology Publications, Lda. All rights reserved

Patchouli (Pogostemon cablin Benth): Chemistry, Biology, and Anti-inflammatory Activities: A Review. DOI: 10.5220/0009956600670073

fibronolytic, antiemetic, and cytotoxic activity (Swamy and Sinniah, 2015; Chakrapani et al., 2013; Priya et al., 2014). In this review, we described some chemicals compounds containing in *P. cablin* and the biological activities on some bacteria, fungi and others microorganisms. In this review, the antiinflammatory activities of *P. cablin* also communicated.

2 CHEMICALS COMPOSITION OF PATCHOULI OIL (*Pogostemon cablin* benth)

Patchouli oil contains some secondary metabolites and some volatile and in-volatile compounds. Some of these compounds are described as shown below.

2.1 Phytochemicals

The phytochemicals screening results showed that *P. cablin* contains several secondary metabolites including monoterpenoids, triterpenoids, sesquiterpenoids, phytosterols, flavonoids, organic acids, lignins, glycosides, alcohols and aldehydes. The main of phytochemicals from *P. cablin* were patchouli alcohol, α -patchoulene, β -patchoulene, α -bulnesene, seychellene, norpatchoulenol, pogostone, eugenol and pogostol (Mallapa et al., 2016).

2.2 Volatile Chemical Composition of *Pogostemon cablin* Benth

P. cablin generally contains volatile and non-volatile compounds. The volatile compounds generally derived from the leaves and stems such as monoterpenes, sesquiterpenes, and alcohol. Ling mentioned that P. cablin consisting of patchouli alcohol (31.86%), seychellene (9.58%), α-guaiene (8.82%), δ-guaiene (8.65%), δ-patchoulene (8.8%) 8.48%), β-patchoulene (6.91%), and pogostone (3.83%) (Ling et al., 1992). Zang also reported that 96% compounds containing in *P. cablin* were generally in the form of volatile compounds (Zhnag et al., 2003). Some volatile compounds such as geranium ketone, 7-patchoulene, α -patchoulene, α bulnesene, 5-cedrol and eucalyptus oil ketene. Zhou also reported that the aerial part of P. cablin contains four compounds derived from patchoulene namely 9α-dihydroxypatchoulol; 8α, 3α, 8α dihydroxypatchoulol; 6α -hydroxypatchoulol and 2 β , 12-dihydroxypatchoulol (Zhou et al., 2011). Zhou also successfully identified four sesquiterpenoid

compounds from the aerial part of *P. cablin* such as (5R) -5-hydroxypathoulol, (9R) -9hydroxypatchoulol, (8S) -8-hydroxypatoulol and (3R) -3-hydroxypathoulol (Zhou et al., 2011). The main structure of terpenoids contained in volatile oil from *P. cablin* can be seen in Figure 1.

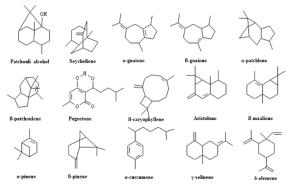


Figure 1: The main structure of terpenoids contained in volatile oil from *P. cablin.*

2.3 Non-volatile Chemical Composition of *Pogostemon cablin* Benth

Besides volatile compounds, *P. cablin* also contains several non-volatile compounds. Guan reported that two flavones compounds such as retusine (1) and pachypodol (2) also available in *P. cablin*. Guan also reported that ethanolic extracts from leaves and stems of *P. cablin* contain four non-volatile compounds (flavonoids glycosides) such as isorhamnetin-3-O-β-D-galactoside (3), hyperoside (4), 3,5,8,3',4'pentahydroxy-7-methoxyflavone-3-O-β-D-

galactoside and isisolidone-7-O-α-L-(5)rhamnopyranoside (6). Some researchers also reported several other types of flavone compounds 3α-hydroxypatchoulane-3-O-β-Dsuch as glucopyranoside (7), 15-hydroxypatchoulol 15-O-β-D-glucopyranoside (8) (Ding et al. (2009) Friedelin (9), epifriedelinol (10), oleanolic acid (11), ßsitosterol (12), eugenol (13), cinnamaldehyde (14), benzaldehyde (15),patchoulipyridine (16),epiguaipyridine (17), and daucosterin (18) [Guan et al., 1994; Itokawa et al., 1981; Treasure 2005). (Figure 2).

Ding reported that ethanolic and buthanolic extracts from leaves and stems of *P. cablin* contains several glycosides compunds such as apigenin 7- (O-methylglucuronide), apigenin-7-galacturonide, luteolin 7-O- (6-O-methyl- β -D-glucuronopyranoside), quercetin-7- β -D-glucoside, syringaresinol- β -D-glucoside, verbascoside, orobanchoside and campneoside I (Ding et al., 2009).

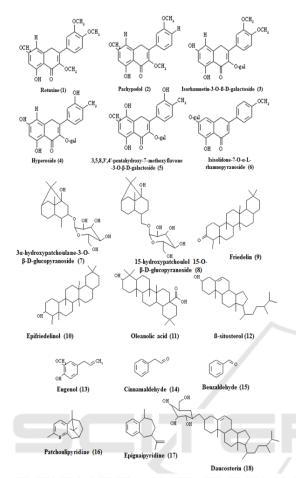


Figure 2: Structure of some non-volatile compounds apart from flavonoids in *P. cablin*.

However, the quality of essential oils from *P. cablin* is highly depend on chemotypes and others factor such as environmental conditions, ways of adaptation, climate, gene quality, dryness of leaves, geographical location (geographical index), and time of harvest. The research conducted by Blank. mentioned that *P. cablin* planted in different harvest seasons would have different chemotypes both qualitatively and quantitatively. Interestingly, the main compound of patchouli alcohol (patchoulol) was founded in all plants that planted in different seasons (Blank et al., 2011). (Table 1).

Besides the harvesting seasons, the chemical content of the patchouli alcohol was also strongly influenced by the geographical indication. Yunhui reported that patchouli alcohol and pogostone from *P. cablin* were differences in percentage of yield of 36 samples in three provinces in China (Guangdong, Guangxi and Hunan Provinces) (Yinhui et al.,2006)., Figure 3.

Table 1: The percentage of main volatile compounds from *P. cablin* Benth in different seasons of harvesting time using *gas chromatograph equipped with a flame ionization detector (GC-FID)* (Blank et al., 2011).

	D (61 1			
	Percentage of abundance			
Main volatile	compounds (%) each harvest			
compounds	time			
	1 st	2 nd	3 th	4 th
α-Pinene	0.00	0.00	0.00	0.00
β-Pinene	0.00	0.00	0.00	0.00
Limonene	0.00	0.00	0.00	0.00
Acetophenone	0.00	0.00	0.00	0.00
β-Patcoulene	2.30	2.81	2.62	2.02
β-Elemene	0.72	0.39	1.06	0.45
β-Caryophyllene	2.41	1.18	2.24	1.53
α-Guaiene	7.43	3.73	5.99	4.44
Seychellene	5.01	3.01	4.58	3.25
α-Humulene	0.63	0.30	0.33	0.32
α-Patcoulene	3.14	1.71	2.81	1.95
α-Bulnesene	10.32	5.82	8.37	6.48
(E)nerolidol	0.00	0.00	0.00	0.00
Caryophyllene	0.00	0.00	0.00	0.00
oxide				
ß-Atlantol	0.00	0.54	1.01	1.17
Pogostol	4.18	5.04	4.30	5.06
Pathoulol	55.25	68.41	61.17	62.15

Note: 1st: harvest (May 2008); 2nd: harvest (August 2008); 3th: harvest (November 2008); and 4th: harvest (February 2009)

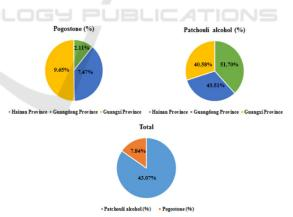


Figure 3: The percentages of patchouli alcohol and pogostone from 36 samples of *P. cablin* in three provinces in China (Yinhui et al.,2006).

Yunhui also mentioned that Guangdong Province (S1-S23) had percentage of patchouli alcohol and pogostone were 43.51 and 7.47%, respectively. While, Guangxi Province (S24-S33) had percentage of patchouli alcohol and pogostone were 40.81 and 9.65%, respectively. Interestingly, the samples from Hunan Province (S34-S36) had the highest patchouli

alcohol content (51.70%) and the lowest pogostone content (2.11%). These results indicate that plant sources (cultivation sources), growth temperature (climate) and time of growth (harvesting time) greatly affect the chemical composition of essential oils of *P. cablin* (Yinhui et al.,2006).

3 BIOLOGY ACTIVITIES

3.1 Antibacterial Activities

Luo reported that aqueous P. cablin extract possess antibacterial activity against Staphylococcus aureus, Bacillus subtilis, Pseudomonas aeruginosa, Enteritis coccus and Aerobacter aerogenes. Interestingly, this antibacterial extract has activity against Staphylococcus aureus significantly, but does not show activity against Escherichia coli (Luo, 2005). Pattnaik mentioned that patchouli oil was effective in inhibiting on 20 bacterial strains and 12 fungal strains. He also mentioned that the patchouli oil derived from several countries with geographical differences such as China, India, and Indonesia showed antifungal activity against 17 of pathogenic fungi, and effective against 16 commensal bacteria from the skin, mucous membranes, nails, feet and armpits (Pattnaik et al., 1996). Hammer also mentioned that P. cablin extract were effective in inhibiting Acenitobacter baumanii, Aeromonas veronii, Candida albicans, Enterococcus faecalis, Escherichia coli, Klebsiella pneumonia, Pseudomonas aeruginosa, Salmonella enteric and Staphyllococcus aureus. The organics leave extracts of P. cablin were reported have significant activity against Escherichia coli, Escherichia aerogenes, Bacillus substilis, and Staphylococcus aureus. Among all the compounds contained in patchouli oil, pogostone and (-) - patchoulol have the greatest therapeutic effect on bacteria (Hammer et al., 1999).

3.2 Antifungal Activities

The research conducted by Kocevski showed that patchouli oil has antifungal activity against 11 fungal types. However, it has no activity against *Aspergillus flavus, Aspergillus niger* and *Escherichia coli*, but showed antifungal activity against several *Aspergillus species* at concentration of 44.52% (Kocevski et al., 2013). Yang reported that patchouli alcohol, α -bulnesene and patchoulene isolated from P. cablin from China have activity on 12 types of dermatophytes (dermatophytes) with MIC₅₀ values were around 50-400 µg / L (Yang et al., 2000). In

addition, the combination of patchouli oil and sodium artesunate has a synergistic effect on *Plasmodium berghei* (Liu et al., 2000). Yu also reported that pogostone from *P. cablin* had antifungal activity against clinical isolate of *Candida albicans* at concentrations of 50-400 μ g / ml both in vitro and in vivo (Yu et al., 2012). Lie showed that pogostone from *P. cablin* is also effective as candidiasis especially against *Vulvovaginal candidiasis* (Lie et al., 1994).

3.3 Antiviral Activities

P. cablin extracts were reported have anti-influenza activity against the FMI virus in vivo to the mouse model by evaluating the pulmonary index, while the methanolic extract of P. cablin leaves was known have antiviral activity against influenza viruses (Kiyohara et al., 2012). Gao reported that patchouli alcohol in volatile oils obtained from isolation using HPLC showed antiviral activity against H1N1 with an IC₅₀ value of 2,635 µM. In addition, Gao also reported that the methanol and ethyl acetate extracts of P. cablin had an excellent antiviral effect against the coxsackie B virus, with IC50 values of 26.92 and 13.84 µg / ml, respectively (Gao et al., 2009). P. cablin was also known to have effects on Herpes simplex types I and II in people with HIV-AIDS (Buckle, 2002). However, until now it has not been known exactly how the mechanism of action of P. *cablin* as an antivirus.

3.4 Insecticidal Activities

P. cablin leaf extract at a concentration of 1% (w / w)was known to be effective as a repellent against Stegobium paniceum (Kardian, 1997). Chun reported that patchouli oil was effective against Lasioderma serricorne, Sitophilus zeamais, Tribolium confusum, Falsogastrallus sauteri, and *Coptotermes* formosanus Shiraki (Chun et al., 2000). Patchouli oil is also effective as a repellent for mosquitoes Ades aegypti, Anopheles stephensi and Culex quinquefasciatus (Trongtokit et al., 2005; Albuquerque et al., 2013; Gokulakrishnan et al., 2013). Petroleum ether extract of P. cablin leaves was be effective also reported to against Dermatophagoides farina (Wu et al., 2010). Progostone compounds from P. cablin were also reported effective as larvicidal, antifeedant, pupicidal activities against Spodoptera litura and Spodoptera exigua (Huang et al., 2014).

3.5 Nematicidal Activities

Wiratno reported that patchouli oil from *P. cablin* has nematicidal activity against root-knot nematode of *Meloidogyne incognita* with a mortality rate of around $4 \pm 5.6\%$ with IC₂₀, IC₅₀, and IC₉₀ values was more than 19.2 mg / ml (Wiratno et al., 2009). Patidar also reported that *P. cablin* extract at a concentration of 500 ppm had nematicidal effect on second stage juveniles (J2) *Meloidogyne incognita* with a percent mortality of 28.25% after 48 hours of incubation of time (Patidar et al., 2016).

4 ANTIOXIDANT EFFECTS

Hussin reported that patchouli oil had antioxidant activity and radical scavenging by DPPH assay. The results of the antioxidant effect test also showed that patchouli oil from P. cablin had a higher activity than mannitol. Polysaccharide compounds from P. cablin are reported to be able to remove hydroxyl radicals (•OH) and superoxide radicals (O₂•) (Hussin et al., 2012). Other results also show that *P. cablin* is very effective in protecting A172 cells (human neuroglioma cell line) from necrosis and apoptosis induced by hydrogen peroxide (H₂O₂), which is indicated by the ability of P. cablin act as reactive oxygen (ROS)-scavenger (Kim et al., 2010). In addition, patchouli alcohol reported able to reduce the level of ROS and Ca2+ ions to cells induced by AB25-35. P. cablin is also reported to be able to protect the intestinal barrier function by protecting membrane's fluidity of epithelial cells through regulation of NO and TNF- α in serum. The volatile oil from *P. cablin* has also been reported to have an antitussive and expectorant effect on ammonia-induced mice (Xie and Tang, 2009).

5 ANTI-INFLAMMANTORY ACTIVITIES

It has been reported that methanolic extract of P. cablin possess anti-inflammatory activity by reduced the level of malondialdehyde in paw endema on mice by increasing the antioxidant activity of enzymes in the liver (Lu et al., 2011). Lu also mentioned that this extract was able to reduce the level of superoxide glutathione peroxidase. dismutase activity, gluthathione reductase, COX-2 and TNF- α in paw endema of mice. The extract of P. cablin also reported have strongest anti-inflammatory response by interleukin-1ß regulation of $(IL-1\beta)$ and prostaglandin E (2). Yu also reported that patchouli

alcohol from Pogostemonis plant mice was able to inhibit ear edema and paw edema in xylene and carrageenan-induced mice at concentration of 10-40 mg / kg body weight of mice. The patchouli alcohol was also able to reduce the production of TNF- α , IL-16, iNOS, and COX-2 in hind paw to carrageenaninduced mice (Yu et al., 2011). In addition, Jin also reported that patchouli alcohol has anti-inflammatory activity against RAW264.7 and HT-29 cell lines through suppressing ERK mediated by the NF-kB pathway (Jin et al., 2013). Li mentioned that pogostone has an anti-inflammatory effect and could be potential developed as septic shock therapy (Li et al., 2014). Besides that, Park reported that aqueous P. cablin extract was be able to suppressed colon inflammation by suppressing the expression of proinflammatory cytokines (Park et al., 2014).

6 CONCLUSIONS AND RECOMMENDATIONS

This review tries to summarize the latest research related to the phytochemical content, biological activity and anti-inflammatory effect of *P. cablin*. The chemical constituents of *P. cablin* were strongly influence by several factors including environmental conditions, adaptation methods, climate, gene quality, dryness of leaves, harvest time, and its geographical location. However, further research needed to develop patchouli oil as drug candidate particularly for anti-inflammatory drugs.

ACKNOWLEDGEMENTS

The authors thank to Atsiri Research Center (ARC) and Herbal Medicine Research Center (ProHerbal) of Universitas Syiah Kuala for their support of this study.

CONFLICT OF INTEREST

The authors declare that there are no conflicts of interest.

REFERENCES

Albuquerque, E, L., Lima, J, K., Souza, F, H., Silva, I, M., Santos, A, A., Araujo, A, P., Blank, A, F., Lima, R, N., Alves, P, B., Bacci, L., 2013. Insecticidal and Repellence Activity of the Essential Oil of Pogostemon Cablin Against Urban Ants Species. *Acta Trop*, 127(3) 181–186.

- Anonis, D, P., 2006. Woody Notes in Perfumery, Patchouli Oil, Absolute and Aroma Chemicals. Part I. *Perfum. Flavor*, 31, 36–39.
- Blank., Fitzgerald, A., Sant'ana., Pergentino, T, C., Santos., Santana, P., Blank, A., Fatima, M., do Nascimento, A, P., Jesus., Ramos, H, C., Alves., Barreto P., 2011. Chemical Characterization of the Essential Oil from Patchouli Accessions Harvested Over Four Seasons, *Industrial Crops and Products*, 34(1), 831–837.
- Buckle, J., 2002. Clinical Aromatherapy and AIDS, J. Assoc. Nurses Aids Care, 13(3), 81–99.
- Chakrapani, P., Venkatesh, K., Singh, B, C, S., Jyothi, B, A., Kumar, P., Amareshwari, P., Roja, A, R., 2013. Phytochemical, Pharmacological Importance of Patchouli (*Pagostemon cablin* (Blanco) Benth) an Aromatic Medicinal Plant, *Int. J. Pharm. Sci. Rev. Res*, 21(2), 7–15.
- Chun, W., DeJun, Y., ShiLin, H., Qun, T., 2000. Determination of Toxicity of Plant Essential Oils to Museum Insect Pests, J. Southwest Agric. Univ, 22(6), 494–495.
- Ding W, Liu M, Wei X 2009 J. Trop. Subtropical Bot., 17 610-616.
- Gao X, Xiong S, Wang Y 2009 J Chin Med Mater. 32 761-764.
- Gokulakrishnan, J., Kuppusamy, E., Shanmugam, D., Appavu, A., Kaliyamoorthi, K., 2013. Pupicidal and Repellent Activities of *Pogostemon cablin* Essential Oil Chemical Compounds Againts Medically Important Human Vector Mosquitoes *Asian Pac. J. Trop. Dis*, 3(1), 26–31.
- Guan L, Quan L, Xu L 1994 China J Chin. Mater Med. 19 355-360.
- Hammer, K, A., Carson, C, F., Riley, T, V., 1998. In-Vitro Activity of Essential Oils, in Particular *Melaleuca alternifolia* (Tea Tree) Oil and Tea Tree Oil Products, Against *Candida* spp. *Journal of Antimicrobial Chemotherapy*, 42, 591–595.
- Hasegawa, Y., Tajima, K., Toi, N., 1992. An Additional Constituent Occuring in the Oil From a Patchouli Cultivar, *Flavour Fragrance*. J, 7, 333-335.
- Huang, G, J., Deng, J, S., Chen, C, C., Huang, C, J., Sung, P, J., Huang, S, S., Kuo, Y, H., 2014. Methanol Extract of Antrodia Camphorata Protects Against Lipopolysaccharide-Induced Acute Lung Injury by Suppressing NF-κB and MAPK Pathways in Mice, J.Agric.Food. Chem, 62(23), 5321–5329.
- Hussin, N., Mondello, L., Costa, R., 2012. Quantitative and Physical Evaluation of Patchouli Essential Oils Obtained from Different Sources of Pogostemon Cablin, *Nat. Prod. Commun.* 7 927.
- Itokawa H, Suto K, Takeya K 1981 *Chem Pharm.* 29 254-260.
- Jeong, J, B., Shin, Y, K., Lee, S, H., 2013. Anti-Inflammatory Activity of Patchouli Alcohol in RAW264.7 and HT-29 cells, *Food and Chemical Toxicology*, 55, 229–233.

- Kardinan, A., Wikardi, E, A., 1997. The Prospect of Botanical Insecticides on Stored Food Insects Management, *Biotrop. Spec. Publ*, 59, 199–208.
- Kim, H, W., Cho, S, J., Kim, B, Y., Cho, S, I., Kim, Y, K., 2010. Pogostemon cablin as ROS Scavenger in Oxidant-Induced Cell Death of Human Neuroglioma Cells, Evid Based Complement Alternat Med. 7 239-47.
- Kiyohara, H., Ichino, C., Kawamura, Y., Nagai, T., Sato, N., Yamada, H., 2012. Patchouli Alcohol: In Vitro Direct Anti-Influenza Virus Sesquiterpene in Pogostemon Cablin Benth, J. Nat. Med, 66(1), 55-61.
- Kocevski, D., Du, M., Kan, J., Jing, C., Lacanin, I., Pavlovic, H., 2013. Antifungal Effect of Allium tuberosum, Cinnamomum cassia, and Pogostemon cablin Essential Oils and Their Components Against Population of Aspergillus species, J. Food Sci, 78, M731–M737.
- Li, Y, C., Xian Y F, Su Z R, Ip S P, Xie J H, Liao J B, Wu D W, Li C W, Chen J N, Lin Z X, Lai X P 2014 *J. Ethnopharmacol.* 157 212–221.
- Lie, Quan L, Xu L 1994 China J Chin. Mater Med 19 355-6.
- Ling G, Lihui Q, Puzhu C 1992 Nat. Prod. Res. Dev. 25
- Liu A, Yu Z, Lu L 2000 Chin. J. Parasitol Parasitic Dis., 18 76.
- Lu T C, Liao J C, Huang T H 2011 Evid. Based Complement Alternat Med. 671-41.
- Lubbe, A., Verpoorte, R., 2011. Cultivation of Medicinal and Aromatic Plants for Specialty Industrial Materials, *Ind. Crop Prod.* 34, 785–801.
- Luo C 2005 J Chin Med Mater 28:700-710.
- Mallappa, K, S., Uma, R, S., 2016. Patchouli (Pogostemon cablin Benth.): Botany, Agrotechnology and Biotechnological Aspects, *Industrial Crops and Products*, 87, 161–176.
- Park, S, Y., Neupane, G, P., Lee, S, O., Lee, J, S., Kim, M, Y., Kim, S, Y., Park, B, C., Park, Y, J., Kim, J, A., 2014. Protective Effects of *Pogostemon cablin* Bentham Water Extract on Inflammatory Cytokine Expression in TNBS-Induced Colitis in Rats, *Arch. Pharmacal. Res*, 37, 253–262.
- Patidar, R, K., Debashish, S., Pathak, M., Shakywar, R, C., Rajesh K, P., 2016. Effect of Essential Oils on Mortality, Hatching and Multiplication of Root-Knot Nematode, *Meloidogyne incognita* and Its Impact on Plant Growth Parameters. *International Journal of Agriculture, Environment and Biotechnology*, 9(5), 887-895.
- Pattnaik, S., Subramanyam, V, R., Kole, C., 1996. Antibacterial Antifungal Activity of Ten Essential Oils In Vitro, *Microbios*, 86, 237–246.
- Priya, D., Swati, D., Vilasrao, D, K., 2014. A Review on Pogostemon patchouli, *Res. J. Pharmacogn. Phytochem*, 691, 41–47.
- Swamy, M, K., Sinniah, U, R., 2015. A Comprehensive Review on the Phytochemical Constituents and Pharmacological Activities of *Pogostemon cablin* Benth.: An Aromatic Medicinal Plant of Industrial Importance, *Molecules*, 20(5), 8521–8547.

- Treasure, J., 2005. Herbal Medicine and Cancer: An Introductory Overview, 21(3), 177-83.
- Trongtokit Y, Rongsriyam Y, Komalamisra N, Apiwathnasorn C 2005 Phytother. Res. 19 303– 309.Zhang M G, Yuan M, Yuan P 2003 Chin. Tradit. Herbal Drugs 34 749-751.
- Wiratno, D., Taniwiryono, H., den Berg, V., Riksen, J, A, G., Rietjens, I, M, C, M., Djiwanti, S,R., Kammenga, J, E., Murk, A, J., 2009. Nematicidal Activity of Plant Extracts Against the Root-Knot Nematode, *Meloidogyne incognite, The Open Natural Products Journal*, 2, 77-85.
- Wu, H, Q., Li, J., He, Z, D., Liu, Z, G., 2010. Acaricidal Activities of Traditional Chinese Medicine Against the House Dust Mite, Dermatophagoides Farinae, *Parasitology*, 137(6), 975–983.
- Xie, Y, C., Tang, F., 2009. Protective Effect Pogostemon cablin on Membrane Fluidity of Intestinal Epithelia Cell in Ischemia/Reperfusion Rats After Ischemia/Reperfusion, Chin. J. Integr. Tradit. West Med, 29, 639-641.
- Yang, D, P., Chaumont, J, P., Millet, J., 2000. Antifungal Activity of the Essential Oils from *Agastache rugosa* and *Pogostemon cablin* Against Dermatophytes and Opportunistic Fungi, *Chin. Pharm. J*, 35, 9-11.
- Yang, Y., Kong, W., Feng, H., Dou, X., Zhao, L., Xiao, Q., Yang, M., 2006. Quantitative and Fingerprinting Analysis of Pogostemon cablin Based on GC-FID Combined with Chemometrics, *Journal of Pharmaceutical and Biomedical Analysis*, 121, 84–90.
- Yu-Cui Li, Hai-Chun Lianga, Hai-Ming Chen, Li-Rong Tan, Yu-Yang Yia, Zhen Qin, Wei-Min Zhang, Dian-Wei Wu, Chu-Wen Li, Rong-Feng Lin, Zi-Ren Su, Xiao-Ping La 2012 *Phytomedicine* 20 77–83.
- CuiLi, Y., FangXian, Y., Polp, S., RenSu, Z., YanSu, J., JinHe, J., FengXie, Q., PingLai, X., XiuLin, Z., 2011. Anti-Inflammatory Activity of Patchouli Alcohol Isolated from Pogostemonis Herba in Animal Models, *Fitoterapia*, 82, 1295–1301.
- Zhou, L., Xu, M., Yang, C, R., Wang, Y, F., Zhang, Y, J., 2011. New Patchoulol-Type Sesquiterpenoids From *Pogostemon cablin. Helv.* Chim. Acta, 94, 218-23.