# A Novel Method for Evaluating Records from a Dataset using Interval Type-2 Fuzzy Sets

Miljan Vučetić and Aleksej Makarov

Vlatacom Institute of High Technologies, 5 Milutina Milankovića Blvd, Belgrade, Serbia

Keywords: Interval Type-2 Fuzzy Sets, Conformance Measure, Record Ranking, Interval-valued Aggregation.

Abstract: In this paper, we describe a method for evaluating suitable records from heterogeneous datasets based on interval type-2 fuzzy sets (IT2FSs). Retrieving records from a dataset including numerical, categorical, binary and fuzzy data in accordance with diverse user's preferences is still a challenging task. The main challenge is how to deal with heterogeneity present when data in attribute values and user's preferences are different by nature, e.g. when users explain their interests in linguistic term(s), whereas the attribute value is stored as a number and vice versa. Furthermore, a user may have different interests among desired preferences expressed with different data types. Using fuzzy theory can effectively help in handling heterogeneity in building robust query engines. This efficacy is mitigated when two or more values belong to an ordinary (type-1) fuzzy set with the same membership degree. We propose a solution based on IT2FSs, which are capable to better represent uncertainty in data and preferences. It efficiently improves the ranking of suitable records retrieved from datasets. The connection with aggregation of interval-valued data is also discussed.

## **1** INTRODUCTION

Nowadays, large datasets are characterized by a variety of data types. When retrieving suitable records from such datasets (cars, flats, hotels, etc.) we need a robust tool to match user's needs with the most suitable items. Querying data in heterogeneous datasets is still a challenging task. Users expect a query process to provide them with results close to the desired ones, even when no record ideally matches the query conditions. In addition, user's preferences may vary in their nature (e.g. equal preferences, weights, constraints and wishes, etc.), (Vučetić and Hudec, 2018a).

In heterogeneous datasets, we distinguish the following scenarios related to data heterogeneity: (a) different attributes may be represented by different data types including numerical, categorical, binary or fuzzy data and (b) an attribute may be described using different data types at the same time (Bashon et al., 2013). Furthermore, an attribute data type in the query conditions may not collide with attribute data types in a dataset. This raises an issue regarding the appropriateness of data querying mechanisms.

A method presented in (Vučetic and Hudec, 2018b), based on aggregation of fuzzy conformances, may be used to tackle these issues. In this approach,

the transformation of the data context to a fuzzy environment is proposed in order to calculate the similarity between user's preferences and the values stored in a dataset. The matching score of fuzzy conformances is then calculated by different aggregation operators in order to handle diverse preferences among attributes. Using type-1 fuzzy sets (T1FSs) (Zadeh, 1965) for calculating fuzzy conformance as a measure of closeness does not provide a means for distinguishing between values belonging to the same fuzzy set with the same membership degree (although the difference can be perceived intuitively). Fig. 1 shows a situation with Short distance between a hotel and the city centre, where  $x_1 = 50$ m and  $x_2 = 200$ m have the same membership value (i.e.  $\mu_{Short}(50) = \mu_{Short}(200)=1$ ). User may require the expected walking distance from a hotel to the city centre to be less than 100m, but in a dataset real numbers stored as walking distance of 120m and 200m are identically treated. As Klein states (Klein, 1980), the natural order of real numbers can be lost in fuzzy semantic. However, by using general type-2 fuzzy sets (Wagner and Hagras, 2010) we can interpret the difference between  $x_1$  and  $x_2$ . This might be useful when retrieving the most suitable items from a dataset and sorting them in accordance with the users' requirements. In order to improve data

DOI: 10.5220/0008068403090316

In Proceedings of the 11th International Joint Conference on Computational Intelligence (IJCCI 2019), pages 309-316 ISBN: 978-989-758-384-1

Copyright © 2019 by SCITEPRESS – Science and Technology Publications, Lda. All rights reserved

A Novel Method for Evaluating Records from a Dataset using Interval Type-2 Fuzzy Sets.

ranking, we have extended our approach by using interval type-2 fuzzy sets (IT2FSs) (Liu and Mendel, 2008). In the past, IT2FSs were proposed for their computational efficiency with respect to other general type-2 fuzzy sets (Mendel, 2001).

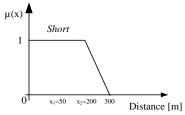


Figure 1: Issue with T1FS in fuzzy conformance calculation.

The rest of this paper is organized as follows. Section 2 introduces the interval-valued conformance measure. Section 3 presents aggregation of intervalvalued conformances and provides an illustrative example. The discussion is presented in Section 4. Finally, Section 5 draws concluding remarks.

### 2 INTERVAL-VALUED CONFORMANCE MEASURE

The similarity among heterogeneous attributes' values is a complicated task, because user perception is a relative concept. This work proposes a new understanding of matching user's preferences with records (items) in a dataset.

#### 2.1 Basics of Fuzzy Sets

Fuzzy theory introduced by (Zadeh, 1965) has been successfully applied to many data mining tasks (Marsala and Bouchon-Meunier, 2015). A T1FS shown in Fig. 2 can be represented as  $\left\{\frac{0}{20}, \frac{0.5}{30}, \frac{1}{40}, \frac{1}{50}, \frac{0}{60}\right\}$  where the numerators are the membership degrees to the fuzzy set *A* of the numbers in the denominators. The membership degree of each element belongs to the [0, 1] interval. The degree that fuzzy number *B* is in the fuzzy concept (or family of fuzzy concepts) is calculated by the *possibility measure* (Galindo, 2008; Zadeh, 1978):

$$Poss(B, A) = sup_{x \in X}[t(A(x), B(x))]$$
(1)

where X is a universe of discourse and t is a t-norm. In practice, the minimum t-norm is used. Eq. (1) is applicable when we want to match two fuzzy sets, where the one appears in the user's requirements and the other in the attribute values.

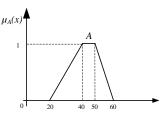


Figure 2: Type-1 fuzzy set.

Although introduced to model uncertainty, research has shown some limitations of T1FSs (Mendel, 2001). The membership grades of T1FSs are crisp values. In the previous section we illustrated a potential problem with retrieving suitable records when two values belong to the same fuzzy set with the same membership degrees. In this work, we show how IT2FSs can be applied for matching the user's preferences with records (items) in a dataset. Unlike a T1FS, whose membership degree for x from universe of discourse X is a number, the membership degree of IT2FS is an interval (e.g. number 30 has a membership degree [0.20, 1] and number 50 [0.75, 1]). Say an IT2FS  $\widetilde{A}$  is bounded by two fuzzy sets  $A^U$ and  $A^L$ , characterised by upper and lower membership functions,  $\mu_A^U(x)$  and  $\mu_A^L(x)$ , respectively (Mendel et al., 2006). The area between the upper and lower fuzzy sets is called the footprint of uncertainty (FOU) as shown in Fig. 3.

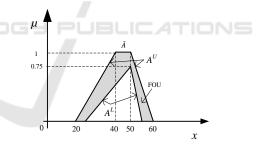


Figure 3: An interval type-2 fuzzy set.

#### 2.2 Fuzzy Conformance based on Interval Type-2 Fuzzy Sets

Retrieving records from a dataset can be complicated when matching complex user's requirements to records in a dataset with heterogeneous (mixed) data types. Furthermore, a record (item) may be a candidate if it is close to the desired values per observed attributes (conditions). A method based on fuzzy conformance and aggregation functions (Vučetić and Hudec, 2018b) is proposed to that effect. Our results suggest that fuzzy conformance can be applied in calculating similarity among the attribute and the expected values for an item in a dataset. The matching score is a crisp value from the unit interval indicating how items (records) are conformant with the desired ones on observed attributes  $A_i$  (i = 1,...,n). Fuzzy conformance, based on type-1 fuzzy sets and proximity relations, enables straightforward handling of heterogeneous data types and is calculated as (Vučetić, 2013):

$$C(A_i[t_u, t_j]) = \min\left(\mu_{t_u}(A_i), \mu_{t_j}(A_i), s\left(t_u(A_i), t_j(A_i)\right)\right)$$
<sup>(2)</sup>

where C is the fuzzy conformance of an attribute  $A_i$ defined on domain  $D_i$  between the user requirement  $t_u$ and a record  $t_i$  in a dataset, s is a proximity relation and  $\mu_{tu}(A_i)$  and  $\mu_{ti}(A_i)$  are the membership degrees of the user preferred value and of the *j*<sup>th</sup> value in a dataset mapped to T1FSs on fuzzified domain, respectively. Thus, by using T1FSs in the fuzzy conformance measure of observed attributes (Eq. (2)), semantic relations in the user's perception can be lost (e.g. a user sets the preferred distance from a hotel to the city centre to be around 200m; hence the distances of 180m and 220m have the same membership degrees  $\mu_{Short}(180) = \mu_{Short}(220) = 1$  to the trapezoidal fuzzy set Short distance, although the user would prefer a shorter distance). One of the ways of approaching this problem is to use IT2FSs (Bustince, 2000; Wu et al., 2012) as illustrated on Fig. 4:

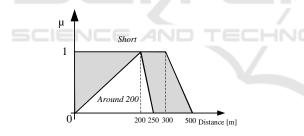


Figure 4: Fuzzy conformance of the attribute *Distance* with IT2FS.

As previously, the IT2FS representation can be defined as  $\mu(x) = [\mu_A{}^L(x), \mu_A{}^U(x)]$ . Following this, we calculate the membership degrees of 180m and 200m as  $\mu(180) = [0.9, 1]$  and  $\mu(220) = [0.6, 1]$ . Intuitively, we can perceive the difference between the two values although the interval-valued membership degree handles higher level of uncertainty than the crisp membership degree. In addition, an IT2FS has a crisp output as follows:

$$y = \frac{\mu_A^L(x) + \mu_A^U(x)}{2}$$
(3)

Eq. (3) also confirms the user's preferences of the distance value of 180m (y = 0.95) over 220m (y = 0.80).

This allows for developing a robust query engine for manipulating heterogeneous data and ranking items (records) in accordance with the user's preferences. We can now formulate the fuzzy conformance measure based on IT2FS as:

$$\tilde{\mathcal{C}}\left(A_{i}\left[t_{u}, t_{j}\right]\right) = \min\left(\tilde{\mu_{t_{u}}}(A_{i}), \tilde{\mu_{t_{j}}}(A_{i}), \tilde{s}\left(t_{u}(A_{i}), t_{j}(A_{i})\right)\right) = \min\left(\left[\mu_{t_{u}}^{L}(x), \mu_{u}^{U}(x)\right], \left[\mu_{t_{j}}^{L}(x), \mu_{t_{j}}^{U}(x)\right], \tilde{s}\left(t_{u}(A_{i}), t_{j}(A_{i})\right)\right)$$
(4)

where  $\tilde{C}$  is an interval-valued fuzzy conformance of attribute  $A_{i}$ ,  $\tilde{\mu}_{t_u}(A_i)$  and  $\tilde{\mu}_{t_j}(A_i)$  are the intervalvalued membership degrees of the user's desired feature and of a value in a dataset at the observed attribute  $A_{i,}$ , respectively, and  $\tilde{s}$  is a proximity relation which also may be an interval. Note that the *min* function is straightforwardly applied on intervals, simply by putting min  $([x_1, y_1], ..., [x_n, y_n]) = [\min(x_1, ..., x_n), \min(y_1, ..., y_n)]$  (Mesiar et al., 2018).

In order to model the user's requirements and to match them with items in a dataset with heterogeneous data types, we need to transform all data to a fuzzy domain. Domains of numeric attributes are fuzzified into appropriate fuzzy sets, while categorical and binary data types are treated as fuzzy singletons. For example, the domain of the attribute Distance related to the hotel distance from the city centre is fuzzified into three fuzzy sets: *short*, medium and long, as shown in Fig. 5. From the user's perspective, T1FSs are useful for modelling different opinions from different individuals regarding their preferences. Regardless of the data type in which the user expresses their preferences (e.g. the user prefers the distance from the city centre to the hotel to be 200m as depicted in Fig. 6), a T1FS-based model is used (the triangular fuzzy set (0, 200, 250) in the example depicted by Fig. 6) because an item from datasets may be a possible solution even if it is similar to the desired one. An IT2FS is defined by combining the fuzzified attribute domain with fuzzy sets representing users' preferences, as shown in Fig. 6. This IT2FS is dynamically changing due to different requirements of different users. Hence, IT2FS is accompanied by atomic conditions in a query when retrieving records from a dataset.

A proximity relation is used for calculating fuzzy conformances at the observed attributes. This relation is reflexive and symmetric without limitation caused by the transitivity property of similarity relation (Shenoi and Melton, 1999). The proximity relation introduces a closeness measure over the scalar attribute domains such as those illustrated in Table 1

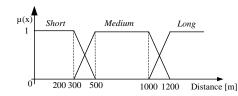


Figure 5: Fuzzified domain over the attribute Distance.

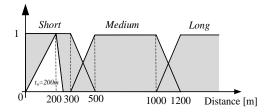


Figure 6: The IT2FS of the attribute *Distance* for matching user's preferences with records in a dataset.

for the attribute *Distance*. This work offers a way to define the proximity relation between the fuzzy domain partitions as an interval that generalizes the ones valued on [0, 1] (Gonzales del Campo et al., 2009). Sometimes it is easier for an expert to provide a proximity interval rather than a value from a unit interval. The benefit of the interval-valued proximity relations in selecting the best option from a set of solutions is addressed in (Bentkowska et al., 2015).

Table 1: The proximity relation over the fuzzified domain of the attribute *Distance*.

$ ilde{S}_{Distance}$	short	medium	long
short	1	0.75	0
medium		1	0.60
long			1

The interval-valued proximity relation maps into an interval [x, y]. In many applications we set x = y, i.e. the proximity relation becomes a crisp number as shown in Table 1. In this work we assume that a fuzzy number belonging to two fuzzy sets is defined on the domain of an attribute whose proximity is represented by an interval. For example, if a user prefers the distance from a hotel to the city centre *between 350m and 450m*, then in accordance with Fig. 6, the proximity is an interval [0.75, 1] (see Table 1.).

By way of illustration, let us consider the selection of a hotel in a city. Every customer has requirements related to the price, the distance from the centre, the category, the quality of service or the availability of a swimming pool. We illustrate the calculation of fuzzy conformances on the attribute *Distance* from the city centre. The user's expectation about the distance is  $t_u(Distance) = 200$ m. Dataset details, given in Table 2, contain information about the distance of hotels from the city centre.

Table 2: Distance of a hotel from the city centre.

Record	Distance (A <sub>1</sub> )
$t_1$	190m
t2	less than 400m
t <sub>3</sub>	between 350m and 450m
t4	1340m
t5	around 600m

Using Eq. (4), the fuzzy sets for the user's preference and the domain of the attribute  $A_1$  shown in Fig. 6 as well as the proximity relation defined in Table 1, the interval-valued fuzzy conformances are obtained as follows:

$$\begin{split} \tilde{\mathcal{C}}(A_1[t_u, t_1]) &= \min\left(\tilde{\mu}_{t_u}(A_1), \tilde{\mu}_{t_1}(A_1), \tilde{s}(t_u(A_1), t_1(A_1))\right) \\ &= \min\left([1, 1], [0.95, 1], [1, 1]) = [0.95, 1] \\ \tilde{\mathcal{C}}(A_1[t_u, t_2]) &= \min\left(\tilde{\mu}_{t_u}(A_1), \tilde{\mu}_{t_2}(A_1), \tilde{s}(t_u(A_1), t_2(A_1))\right) \\ &= \min([1, 1], [1, 1], [0.75, 1]) = [0.75, 1] \\ \tilde{\mathcal{C}}(A_1[t_u, t_3]) &= \min\left(\tilde{\mu}_{t_u}(A_1), \tilde{\mu}_{t_3}(A_1), \tilde{s}(t_u(A_1), t_3(A_1))\right) \\ &= \min([1, 1], [0, 0.8], [0.75, 1]) = [0, 0.8] \\ (\text{see Fig. 7)} \\ \tilde{\mathcal{C}}(A_1[t_u, t_4]) &= \min\left(\tilde{\mu}_{t_u}(A_1), \tilde{\mu}_{t_4}(A_1), \tilde{s}(t_u(A_1), t_4(A_1))\right) \\ &= \min([1, 1], [0, 1], [0, 0]) = [0, 0] \\ \tilde{\mathcal{C}}(A_1[t_u, t_5]) &= \min\left(\tilde{\mu}_{t_u}(A_1), \tilde{\mu}_{t_5}(A_1), \tilde{s}(t_u(A_1), t_5(A_1))\right) \\ &= \min([1, 1], [0, 1], [0.75, 0.75]) = [0, 0.75] \end{split}$$

For the interval-valued fuzzy conformances we compute crisp outputs: 0.975, 0.875, 0.4, 0, and 0.375, respectively. Consequently, the ranking of the records related to the attribute  $A_1 (t_1 - t_2 - t_3 - t_5 - t_4)$  is in accordance with the user expectation. This is a beneficial contribution regarding ranking (sorting by relevance) items from datasets in order to provide better selection of suitable records.

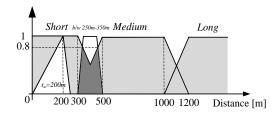


Figure 7: Interval-valued fuzzy conformance of the attribute *Distance* between  $t_u$  and  $t_3$ .

Similarly, we compute fuzzy conformances for other attributes. Say the attribute  $A_2$  is categorical, describing the quality of service. The user expresses their preference as {good, excellent}, while  $t_4$ (Quality\_of\_Service) = {good} and  $\tilde{s}_{QoS}$ (good, excellent) = 0.80. Fuzzy conformance is computed as follows:

$$\begin{split} \tilde{\mathcal{C}}(A_2[t_u, t_4]) &= \min\left(\tilde{\mu}_{t_u}(A_2), \tilde{\mu}_{t_4}(A_2), \tilde{s}(t_u(A_2), t_4(A_2))\right) \\ &= \min([0.80, 1], [1, 1], [0.8, 1]) = [0.80, 1] \end{split}$$

The presence of swimming pool in a hotel can be expressed by a binary attribute, say  $A_4$ . In such a case, the interval-valued conformance usually takes values [0, 0] or [1, 1]. In theory, however, the proximity between two binary values can be greater than 0 unlike in the presented example.

The computed interval-valued fuzzy conformances for attributes  $A_1 - A_4$  between the user preferences expressed by the vector of ideal values *tu* and records  $t_1$  to  $t_5$  are shown in Table 4.

## 3 AGGREGATING INTERVAL-VALUED FUZZY CONFORMANCES

This section examines the most expected cases of aggregation of interval-valued conformances among attributes which might be raised by users. These aggregations are able to cover a variety of needs for aggregating conformances (Hudec and Vučetić, 2019). The proposed aggregations for the main classes of problems based on the observations (Dujmovic, 2018) are summarized in Table 3.

The aggregation of intervals is covered by (Mesiar et al., 2018). Theoretically, we can consider an interval as a pair of numbers (the lower and upper bounds). Thus, we can straightforwardly apply the usual aggregation functions by putting  $A([x_1, y_1], ..., [x_n, y_n]) = [A(x_1, ..., x_n), A(y_1, ..., y_n)].$ 

When all conditions are equally important and should be at least partially met, we should apply conjunction, usually expressed through t-norms. The minimum t-norm, adjusted for the interval-valued fuzzy conformance (4), for a record  $t_j$  is computed as:

$$\tilde{t}_{min\_tj} = \min_{i=1,\dots,n} \tilde{C}(A_i[t_u, t_j])$$
(5)

(where n is the number of atomic conditions). The solution is shown in Table 5 where the lower bound

Table 3:	Type of	faggregation	and suggested	operators.
----------	---------	--------------	---------------	------------

Type of aggregation	Suggested operators
Conjunction of equally	For smaller number of
important atomic	atomic conditions, a non-
conditions	idempotent t-norm
Weak conjunction of	Averaging functions of the
equally important atomic	ANDNESS measure
conditions	greater than 0.5, e.g. the
	geometric or harmonic
	mean.
Weak disjunction of	Averaging functions of the
atomic conditions	ORNESS measure greater
(conditions considered as	than 0.5, e.g., the
alternatives)	quadratic mean.
At least majority of	Quantified quant
At least majority of conditions should be	Quantified query condition
satisfied	condition
sumstrea	
At least majority of	Aggregation of a
conditions should be	quantified query condition
satisfied, but some of	with a non-idempotent t-
them should be	norm.
imperatively met	
Coalitions of atomic	Choquet integral
conditions	

is minimum of the lower bounds of all atomic interval-valued fuzzy conformances, whereas the upper bound is the minimum of their upper bounds.

Other t-norms have not been considered due to the downward reinforcement (Beliakov et al., 2007) which becomes more pronounced with a higher number of either common or interval-valued atomic conformances. Just for illustrative purposes, the product t-norm is given by:

$$\tilde{t}_{prod\_tj} = \prod_{i=1}^{n} \tilde{C}(A_i[t_u, t_j])$$
(6)

The t-norm functions map their inputs into the unit interval, i.e.  $[0, 1]^n \rightarrow [0, 1]$ , where 1 is the ideal case, i.e. the perfect match. Non-idempotent t-norms may result in poor record match scores and mislead the user to conclude that the records poorly match their preferences. On the other hand, due to ignoring values greater than the minimal one, Eq. (5) makes no distinction between a tuple having interval-valued fuzzy conformances of e.g. say [0, 0.2] and [0.1, 0.3] and another with conformances of say [0, 0.2] and [0.8, 0.9].

The weak or full disjunctions are not solutions for this class of tasks because one significant conformance substitutes (all) other weak conformances.

Thus, an alternative could be uni-norm. This class of functions meets the property of full reinforcement (Beliakov et al., 2007). The  $3-\prod$  function (Yager and

Record	$C(A_1[t_u, t_j])$	$C(A_2[t_u, t_j])$	$C(A_3[t_u, t_j])$	$C(A_4[t_u, t_j])$
t1	[0.95, 1]	[0.85, 0.95]	[0.85, 0.85]	[1, 1]
t <sub>2</sub>	[0.75, 1]	[0.25, 0.35]	[0.26, 0.37]	[1, 1]
t3	[0, 0.8]	[0.65, 0.75]	[0.46, 0.56]	[0, 0]
t4	[0, 0]	[0.8, 1]	[0.88, 0.92]	[1, 1]
t5	[0, 0.75]	[1, 1]	[1, 1]	[1, 1]

Table 4: Interval-valued fuzzy conformances of attributes  $A_1$  to  $A_4$  between user preferences and records  $t_1$  to  $t_5$ .

Table 5: Aggregation of interval-valued fuzzy conformances by different suggested operators.

Record	min t-norm (5)	product t-norm (6)	uni-norm (7)	geom. mean (8)	quantified (9)
t1	[0.85, 0,85]	[0.687, 0.807]	[1, 1]	[0.910, 0.948]	[1, 1]
t <sub>2</sub>	[0.25, 0.35]	[0.049, 0.129]	[1, 1]	[0.470, 0.600]	[0.162, 0.45]
t3	[0, 0]	[0, 0]	[0, 0]	[0, 0]	[0, 0.069]
t4	[0, 0]	[0, 0]	[0, 0]	[0, 0]	[0.425,0.575]
t5	[0, 0.75]	[0, 0.75]	[0, 1]	[0, 0.931]	[0.625, 1]

Rybalov, 1996) is adjusted to calculate the intervalvalued fuzzy conformance (4) of a record  $t_i$  as:

$$\widetilde{u_{3P\_tj}} = \frac{\prod_{i=1}^{n} \widetilde{\mathcal{C}}(A_i[t_u, t_j])}{\prod_{i=1}^{n} \widetilde{\mathcal{C}}(A_i[t_u, t_j]) + \prod_{i=1}^{n} (1 - \widetilde{\mathcal{C}}(A_i[t_u, t_j]))}$$
(7)

The product in the numerator (7) ensures that only the records (items) at least partially satisfying all the specified conditions are considered, i.e. the value 0 is annihilator. Due the disjunction used in the denominator in the mixed aggregation function (7), the value 1 is the neutral element. Consequently, the uni-norm has the desired behaviour when conformances are in the open interval (0, 1). Applying (7) on the data shown in Table 4 results in records either fully meeting or fully rejecting the user preferences, except for record t<sub>5</sub>. The main problem is annihilator 0 for the conjunctive part and neutral element 1 for the disjunctive part. Therefore, we should be careful when considering the uni-norm.

Another option is to use averaging aggregation functions, which are suitable since small values are compensated by high values. In (Vučetic and Hudec, 2018b), it was shown that the geometric mean is a suitable option. The same holds for the aggregation of interval-valued fuzzy conformances:

$$a v_{\widetilde{geom}_{t_j}} = \sqrt[1/n]{\left| \prod_{i=1}^n \tilde{C}(A_i[t_u, t_j]) \right|}$$
(8)

Furthermore, there are cases when it suffices that the majority of interval-valued fuzzy conformances is greater than 0. The corresponding aggregation is calculated as:

$$\tilde{v} = \mu_q(\frac{1}{n}\sum_{i=1}^n \tilde{C}(A_i[t_u, t_j]))$$
(9)

where  $\tilde{v}$  is the interval-valued validity or the matching degree for item  $t_j$  to a quantified condition, n is the number of conformances and  $\mu_Q$  is the function of relative quantifier *most of* in the sense of Zadeh (1983), expressed as the increasing linear function with parameters (interval bounds) 0.5 and 0.9. However, this approach is suitable when all atomic conditions are weak, i.e. when there is no particular conformance which should be imperatively greater than zero.

The results of the aggregation operators considered above are intervals of numbers. However, for ranking purposes, one needs to provide a single value. The conversion to a single number can be realized by selecting the mid-point of the interval (Eq. (3)). This selection is also compatible with defuzzification of interval when the interval is considered as a symmetric triangular fuzzy set whose most expected value is in its middle and whose support is its length. Therefore, defuzzification can be simplified as (Bojadziev and Bojadziev, 2007):

$$dfz(a,m,b) = \frac{a+sm+b}{s+2}$$
(10)

where *a* is the lower bound of an interval, *m* is its midpoint or its most expected value, *b* is its upper bound and *s* is a coefficient from the set of natural numbers regulating the prominence of the modal point. In a case of a symmetric fuzzy set, any value of *s* provides the same result. For instance, the solution for tuples in Table 5 evaluated by uni-norm (7) is 1, 1, 0, 0 and 0.5 for tuples  $t_1$ ,  $t_2$ ,  $t_3$ ,  $t_4$  and  $t_5$ , respectively. The defuzzified results are shown in Table 6.

Expectedly, the ranking of records depends on the aggregated function. The quantified aggregation for the tuple  $t_4$  gives a significantly higher score. The main reason is that 0 and 1 are neither annihilators nor neutral elements, therefore these values contribute in

Rec.	(5)	(6)	(7)	(8)	(9)
t1	0.85	0.747	1	0.929	1
t <sub>2</sub>	0.30	0.089	1	0.535	0.306
t3	0	0	0	0	0.034
t4	0	0	0	0	0.50
t5	0.375	0.375	0.5	0.465	0.812

Table 6: Defuzzified scores from (10) for data in Table 5.

satisfying the majority of fuzzy conformances. Users should be careful when selecting a particular aggregation. Guidance can be inferred from Table 3.

The aggregation of coalitions can be realized by the Choquet integral-based aggregation (Choquet, 1954). While an attribute can be less important per se, its importance increases when combined with other attributes (e.g. attributes  $A_1$  and  $A_3$  have equal weights of 0.4, but their combined weight is 0.7 as shown in Fig. 8). A modified expression for the Choquet integral (Beliakov et al., 2007) in which crisp numbers are replaced by the interval-valued fuzzy conformance is:

$$\tilde{\mathcal{C}}_{\nu}(\boldsymbol{t}_{\boldsymbol{j}}) = \sum_{i=1}^{n} [\widetilde{\mathcal{V}_{(i)}}(\boldsymbol{t}_{j}) - \widetilde{\mathcal{V}_{(i-1)}}(\boldsymbol{t}_{j})] \nu(H_{i})$$
(11)

where conformances are expressed as  $\tilde{C}(A_i[t_u,t_i]) = \tilde{V}_i(t_i)$  as in (4),  $\tilde{V}_0(t_i) = 0$  by convention,  $\tilde{V}_{(i)}(t_i)$  is a non-decreasing permutation of conformances for tuple  $t_i$  and v is a fuzzy measure of  $H_i = \{(i), \dots, (n)\}$ . The fuzzy measure v is a set function (Wang and Klir. 1992):  $v: 2^{\mathcal{N}} \to [0,1]$  which is monotonic and satisfies  $v(\emptyset) = 0$  and  $v(\mathcal{N}) = 1$ ,  $\mathcal{N} = \{1, 2, ..., n\}$ . For the sake of illustration, let the weights of coalitions among attributes  $A_1$  to  $A_4$  be those shown in Fig. 8. The Choquet discrete integral is an averaging function, resulting in an interval defuzzified to a crisp number inside the interval bounds, as shown in Table 7.




Figure 8: The set function v for attributes  $A_1$ ,  $A_2$ ,  $A_3$  and  $A_4$ .

Table 7: Solution of the Choquet integral equation (11) for data from Table 5.

Record	solution	defuzzified value
t1	[0.892, 0.935]	0.913
t <sub>2</sub>	[0.464, 0.549]	0.506
t3	[0.292, 0.582]	0.437
t4	[0.614, 0.668]	0.641
t5	[0.7, 0.925]	0.812

#### 4 **DISCUSSION**

This work was inspired by difficulties in resolving uncertainties in ordinal fuzzy sets (Gaussian, trapezoidal or triangular). The collected data may be of mixed data types, i.e. numerical, categorical or fuzzy for the same attribute. In addition, in many tasks, the user may define a wide range of preferences, modalities and interdependencies among attributes. In this paper we propose a novel method for improved ranking of the most suitable records (items) from datasets when uncertainty cannot be ignored. Let us consider the following tuples in the hotel selection problem (the selection criteria are: the distance from the city center, the quality of service, the price and the availability of swimming poll): the vector of user preferences  $t_u = (200m, \{good,$ excellent}, about 45 EUR, Yes) and records from a dataset  $t_1 = (180m, \{good, excellent\}, about 45 EUR,$ Yes) and  $t_2 = (220m, \{good, excellent\}, about 45$ EUR, Yes). When retrieving the most suitable records using the conformance measure,  $t_1$  and  $t_2$  have the same matching scores when obtained by ordinary fuzzy sets, due to  $\mu_{Short}(200) = \mu_{Short}(180) = \mu_{Short}(220)$ = 1 (Fig. 5). The proposed method uses IT2FSs to better handle the uncertainty caused by the data heterogeneity and improves selection and sorting of the most suitable item increasing the discriminating power of matching scores ( $\mu(180) = [0.9, 1]$  (dfz = 0.95), and  $\mu(220) = [0.6, 1]$  (*dfz* = 0.80) as shown in Fig. 4). When aggregating these conformances, the record  $t_1$  will be better ranked, in accordance with the user's expectation due to the shorter distance.

In addition, we examined conjunctive (including non t-norms), averaging and hybrid aggregation functions in order to cover diverse preferences among atomic conditions demanded by users. These aggregations are made to act on intervals. We considered the most frequent cases. From practical point of view, selecting a suitable aggregation function is not a trivial task. Hence, more research is needed in this direction.

### **5 CONCLUDING REMARKS**

Data heterogeneity cannot be ignored in real-world problems. Ranking of the most suitable records is a challenging issue in such datasets. Our work highlights the impact of IT2FSs in improving the matching of complex user requirements with records (items) in a dataset when heterogeneous data are considered. The goal is to improve the ranking of records in data retrieval tasks. We have discussed several aggregation operators applied to [0, 1] interval in order to cope with diversity of attributes in users' preferences. We believe that this study may help software engineers and practitioners in building robust frameworks for data retrieval tasks and recommendation problems when dealing with uncertain data. Also, this task is interesting from a machine learning perspective. Namely, machine learning might help in selecting appropriate aggregation functions and fitting their parameters.

#### REFERENCES

- Bashon, Y., Neagu, D., Ridley, M. J. 2013. A framework for comparing heterogeneous objects: on the similarity measurements for fuzzy, numerical and categorical attributes. *Soft Computing*, 17(9): 1595-1615.
- Beliakov, G., Bustince, H., Calvo, T. 2016. A Practical Guide to Averaging Functions, Springer, Berlin.
- Beliakov, G., Pradera, A., Calvo, T. 2007. Aggregation Functions: A Guide for Practitioners, Springer, Berlin.
- Bentkowska, U., Bustince, H., Jurio, A., Pagola, M., Pekala, P. 2015. Decision making with an intervalvalued fuzzy preference relation and admissible orders. *Applied Soft Computing*, 35:792-801.
- Bojadziev, G., Bojadziev, M. 2007. Fuzzy Logic for Business, Finance and Management, World Scientific Publishing Co., London.
- Bustince, H. 2000. Indicator of inclusion grade for intervalvalued fuzzy sets. Application to approximate reasoning based on interval-valued fuzzy sets. *International Journal of Approximate Reasoning*, 23(3):137–209.
- Choquet, G. 1954. Theory of capacities. Ann. Inst. Fourier, 5:131-192.
- Dujmovic, J. 2018. *Soft computing evaluation logic*, Wiley-IEEE, Hoboken.
- Galindo, J. 2008. Introduction and Trends to Fuzzy Logic and Fuzzy Databases. In *Handbook of Research on Fuzzy Information Processing in Databases*, pages. 1-33. Information Science Reference, Hershey.
- Gonzáles del Campo, R., Garmendia, L., Recasens, J. 2009. Transitive closure of interval-valued relations. In *IFSA-EUFSLAT 2009*, Lisbon.
- Hudec, M., Vučetić, M. 2019. Aggregation of fuzzy conformances. In Halaš, R., Gagolewski, M., Mesiar, R. (Eds.), *New Trends in Aggregation Theory*, Springer.
- Klein, E. 1980. A semantics for positive and comparative adjectives. *Linguistics and Philosophy*, 4(1):1-45.
- Liu, F., Mendel, J.M. 2008. Encoding words into interval type-2 fuzzy sets using an Interval Approach. *IEEE Trans. on Fuzzy Systems*, 16(6): 1503–1521.
- Marsala, C., Bouchon-Meunier, B. 2015. Fuzzy data mining and management of interpretable and subjective information. *Fuzzy Sets and Systems*. 281:252-259.

- Mendel, J. M. 2001. Uncertain Rule-Based Fuzzy Logic Systems: Introduction and New Directions, Upper Saddle River, New Jersey, Prentice-Hall.
- Mendel, J.M., John, R., Liu, R. 2006. Interval type-2 fuzzy logic systems made simple. *IEEE Trans. on Fuzzy Systems*, 14(6):808–821.
- Mesiar, R., Borkotokey, S., Jin, L., Kalina, M. 2018. Aggregation Under Uncertainty. *IEEE Trans. on Fuzzy Systems*, 26(4):2475-2478.
- Shenoi, S., Melton, A. 1999. Proximity relations in the fuzzy relational database model. *Fuzzy Sets and Systems*, 100:51-62.
- Vučetić, M. 2013. Analysis of functional dependencies in relational databases using fuzzy logic. PhD thesis, University of Belgrade, Serbia.
- Vučetić, M., Hudec, M. 2018 (a). A fuzzy query engine for suggesting the products based on conformance and asymmetric conjunction. *Expert Systems with Applications*, 101:143-158.
- Vučetić M., Hudec, M. 2018 (b). A Flexible Approach to Matching User Preferences with Records in Datasets Based on the Conformance Measure and Aggregation Functions. In 10<sup>th</sup> International Joint Conference on Computational Intelligence (IJCCI 2018), Seville.
- Wagner, C., Hagras, H. 2010. Toward general type-2 fuzzy logic systems. *IEEE Trans. on Fuzzy Systems*, 18(4): 637-660.
- Wang, Z., Klir, G. 1992. *Fuzzy Measure Theory*, Plenum Press, New York.
- Wu, D., Mendel, J.M., Coupland, S. 2012. Enhanced Interval Approach for encoding words into interval type-2 fuzzy sets and its convergence analysis. *IEEE Trans. on Fuzzy Systems*, 20(3): 499-513.
- Yager, R., Rybalov, A. 1996. Uninorm aggregation operators. *Fuzzy Sets and Systems*, 80:111–120.
- Zadeh, L.A. 1965. Fuzzy sets. *Information and Control*, 8: 338–353.
- Zadeh, L.A. 1978. Fuzzy sets as a basis for a theory of possibility. *Fuzzy Sets and Systems*, 1:3-28.
- Zadeh, L.A. 1983. A computational approach to fuzzy quantifiers in natural languages. *Computers & Mathematics with Applications*, 9:149–184.