Sharing Knowledge in Daily Activity: Application in Bio-Imaging

Cong Cuong Pham¹, Nada Matta², Alexandre Durupt¹, Benoit Eynard¹, Marianne Allanic^{1,4}, Guillaume Ducellier², Marc Joliot³ and Philippe Boutinaud⁴

¹Sorbonne University, University of Technology of Compiegne, Department of Mechanical Systems Engineering, UMR CNRS 7337 Roberval, CS 60319, 60203 Compiegne Cedex, France

²University of Technology of Troyes, 12 Rue Marie Curie, 10010 Troyes, France

³GIN UMR 5296, CNRS, CEA, Bordeaux University, Case 71,146 rue Lo-Saignat, 33076 Bordeaux Cedex, France ⁴Cadesis, 37 rue Adam Ledoux, 92400 Courbevoie, France

Keywords: Knowledge Sharing, Ontology Product Life Cycle Management, Bio-Imaging.

Abstract: Our approach uses the ontology to facilitate the data querying of users in the domain Bio-Imaging where the data resources are heterogeneous and complex. The dependencies among data and the evolution of data resources challenge users (especially for non-technician users) in querying the right data. Ontology can be used to share the users' understanding about data relationships to all community as well as to trace the database evolution. As consequence, using ontology is a promising solution to facilitate the user's query making process and to enhance the query's results.

1 INTRODUCTION

The evolution of data resources (new added data, new generated relationships among data) challenges users in data querying. In the context of distributed and heterogeneous data resources, since the new data commonly belong to an individual or group of individuals, the others don't understand the meaning of them as well as the relationships between them and the existing data. The data querying becomes more and more difficult.

This inconvenience can be overcome by using ontology as a method to assimilate the understanding about data and their relationships to all users. In this paper, we present an ontology-based query system which facilitates the query making process of scientists in the domain of Bio-Imaging where the heterogeneity and complexity of data resources have been handled by using Product Lifecycle Management (PLM) solutions (Allanic et al., 2013). Our query system added a semantic layer between the scientists and PLM system, which helps each user to query the database without helps of database technicians.

The rest of paper is organized as follows: The section 2 and 3 deal with some related works in knowledge sharing using ontology and the data querying in PLM system. Then, in section 4 and 5, we are going to present our ontology-based approach and its application. The section 6 is reserved for discussion and conclusion.

2 DATA QUERYING IN BIO-IMAGING

During quotidian activities, researchers in Bio-Imaging domain manipulate heterogeneous data like human information, brain images (2D, 3D), diagnostic information ... They produce then new images, statistics data, diseases description. Information grows quickly and they need a support that handles the data evolving more efficiently than the existing database. At Gin (Groupe dImagerie Neurofonctionnelle UMR CNRS 5296) Lab (Bio-Imaging lab) researchers use Product Life-cycle Management (PLM) solutions. By definition, a PLM system consists of tools that enable the management of the whole product data and related information thought all phases of product lifecycle (Eynard et al., 2004). It has been proven as an efficient solution to tackle the heterogeneity, complexity and the growth of data resources to tackle the complexity, variety, heterogene-

242

Pham, C., Matta, N., Durupt, A., Eynard, B., Allanic, M., Ducellier, G., Joliot, M. and Boutinaud, P.

Sharing Knowledge in Daily Activity: Application in Bio-Imaging.

Copyright © 2015 by SCITEPRESS - Science and Technology Publications, Lda. All rights reserved

In Proceedings of the 7th International Joint Conference on Knowledge Discovery, Knowledge Engineering and Knowledge Management (IC3K 2015) - Volume 3: KMIS, pages 242-247 ISBN: 978-989-758-158-8

ity and growth of data resources.

In Bio-Imaging field, for a new study, a scientist needs not only the original data but also the processed data of others in order to enhance the study results. It is important to help the scientists to query himself the database. However, the traditional PLM systems are not enough flexible, the data querying is only reserved for database technicians.

3 KNOWLEDGE SHARING AND PRODUCT LIFECYCLE MANAGEMENT

3.1 Knowledge Sharing

Knowledge plays an important role in the long term sustainability and success of organization. The need for processes that facilitate the creation, sharing and leveraging of individual and collective knowledge has emerged recently for this reason. Knowledge sharing (KS) has been introduced as one of the major activities of knowledge management and some definitions of knowledge sharing can be found in the literature (Small and Sage, 2006), (Hendriks, 1999). Some authors (Sato et al., 2002), (Zhang et al., 2008) have invested their efforts to construct platforms that enable knowledge sharing by using Information technology ITs.(Sato et al., 2002) used XML Linking Language (XLink) as a method of knowledge representation describing and proposed architecture for sharing that knowledge among users. (Zhang et al., 2008) tried to re-define knowledge resources in the network by object-oriented thinking and proposed three-layer knowledge sharing model. By using technologies on Web 2.0, a knowledge-sharing system is built on the Internet, allows the knowledge acquisition, sharing, extension and retrieving.

Ontology is defined as an explicit formal specification of a shared understanding. It has been used in many knowledge sharing systems. For instance, (Yoo and No, 2014) proposed a system based on ontology expressing economics knowledge and Semantic Web technologies (Domingue et al., 2011). This system consists of five layers: registration, ontology, data storage, reasoning and economic knowledge sharing. Users can register economics knowledge pertaining to a certain economics paper. They define then the metadata and the relationships between notions discussed in the paper. According ontology model, the system transforms this knowledge into semantic data in a machine-understandable format. Two main functions are basic search and knowledge navigation. OntoShare (Davies et al., 2002) is another ontology-based knowledge sharing. In his approach, as users contribute information to the community, a knowledge resource annotated with metadata is created by using ontologies that have been predefined using Resources Description Framework Schema (RDFS) and populated using RDF.

Some authors have successfully applied ontology as a method for knowledge sharing, but they did not consider the complexity of relationships between data and related information, in order to enhance the data querying. Before going to propose our approach that uses ontology to share knowledge in PLM, let us to describe some main features of PLM.

3.2 Product Lifecycle Management

Product Life-cycle Management (PLM) systems integrate constantly all the information produced throughout all phases of a product's life-cycle to everyone in an organization at every level (managerial, technical) (Sudarsan et al., 2005). We can figure some key advantages of PLM systems:

- An effective PLM system reduces enormous data resources to coherent data flows, avoids redundancies.
- PLM permits the product structure management, its evolution as well as the performed modifications tracking.
- PLM enables the collaboration through virtual, distributed and extended enterprises.
- PLM tackles the heterogeneity, complexity of the data resources as well as the confidentiality and traceability issues.

However, along with these advantages, it also exists some issues:

- The lack of a standard between PLM systems causes data integrity problems and limits the access to and sharing of distributed product information and knowledge.
- The increasing of need for product life-cycle knowledge capitalization and reuse in order to reduce time and cost.
- PLM systems are not enough flexible and the data querying requires a good understanding about data model. This issue challenges non-technicians users in data exploitation.

The challenges for end-users (scientists for example) come from the low-level expression of data model as well as the evolution of database. In this paper, our approach used ontology to share the understanding about database structure and the dependencies among data to all types of users in order to enhance the data querying.

4 ONTOLOGY-BASED APPROACH IN BIO-IMAGING

4.1 Bio-Imaging Data Management in PLM

The bio-imaging data have been handled in PLM database Teamcenter 9.1. We have interviewed some researchers at GIN lab to identify their needs and difficulties in manipulating with information system during their quotidian activities. The results have shown that most of scientists had difficulties in data querying due to the lack of understanding about data model and data relationships. They almost cannot accomplish this task without helps of database technicians. Providing an efficient query interface for non-technicians therefore becomes crucial.

Data querying becomes more and more complex since each user introduces his own view when he/she adds new data. Knowledge sharing techniques (ontology for example) we presented above help to describe the meaning of new data and relationships (annotations, descriptions) on the one hand to respect the logic of a user and on the other hand to share knowledge. We believe that our ontology-based approach and inference engine will improve the data querying of users at GIN (Figure 1).

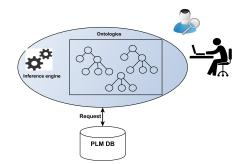


Figure 1: Ontology-based knowledge sharing architecture in PLM.

4.2 Ontology for Bio-Imaging

The main objective of using ontology is to facilitate the data querying of Bio-Imaging scientists at GIN. So, the concepts in ontology model need to refer to concepts in the data model, and the lowest-level concepts have to be linked to real data in the PLM database.

4.2.1 BMI Data Model and Classification Teamcenter

Beside the data model, Teamcenter 10 provides a tool to classify data into categories. Some queries can be executed by using this classification. Our ontology has been built based on both data model and this classification.

Figure 2 presents the BMI-LM (Bio-Medical Imaging - Lifecycle Management) data model used in the PLM TeamCenter 9.1 (Allanic et al., 2013). By adopting PLM solutions in the context of Bio-Imaging, this PLM-oriented data model covered the whole stages of a BMI study from specifications to publications and enabled the flexibility in data management. It contains three types of objects:

- *Definition* objects (Exam Definition Data Unit Definition, Acquisition Definition, Processing Definition,) represent the definition that are used to keep the traceability of data provenance during the whole lifecycle of a study.
- *Result* objects: Acquisition Result, Data Unit Result, Exam Result, Processing Result.
- *Result* objects (Acquisition, Data Unit, Exam, Processing) consist all acquired data during a particular study.
- *Reference* objects (Bibliographical, Reference Data) concern data that can be defined and whose can be represented device or system in the time.

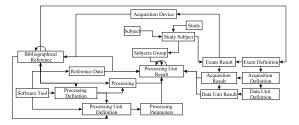


Figure 2: BMI-LM DM implemented in Teamcenter 9.1.

Definition concepts have been created for the purpose of data reuse. Some data have been acquired under some conditions or by following a special protocol. These conditions and protocol are defined in a definition concept to trace the provenance of data. For example, all the Processing results computed by using the same Acquisition device and the Processing parameter can be attached to the same corresponding *Processing definition*.

The classification (Figure 3) has been built based on the data model. From that, BMI data have been classified into branch, classes and sub-classes. The classification allows a specific class to be added to a generic item (object in the data model). At lowestlevel, data in PLM database have been organized in tables based on the data model. The structure of classification, the classes' attributes can be modified due to the evolution of data resource. It provide the flexibility capacity to users when they manipulate with data (Allanic et al., 2013).

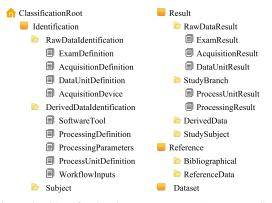


Figure 3: Classification in Teamcenter 9.1 corresponding with the BMI-LM data model.

However, the nature of data in this classification can be eventually repeated. It means some data can be classified in two difference classes. This issue make users confusing when they make a query. Furthermore, when the number of classes, sub-classes grows, the relationships among these classes become complex and can be not handled with out annotation.

To overcome this issue, we build an ontology, which bases on both of data model and classification. This ontology shows the logic of information in Bio-Imaging and it provides an overview of all concepts and relationships in the data model as well as in the classification.

4.2.2 Ontological Model Construction

There is a lot of ontology defined in medicine, for instance, in oncology, in neurology... (Gibaud et al., 2011). But little works focus on Bio-Imaging field. (Gibaud et al., 2014) defined concepts used in Bio-Imaging like: Dataset, Processing, Investigators, Medical Image files, Equipment, subjects, etc. (Figure 4)

Based on the data model BMI-LM and the classification in Teamcenter, we adapt this ontology to the logic use of information in database. Information belongs to three major categories: **Tool**, **Data** and **Process** corresponding with acquisition device/software tool, acquisition/processing results, acquisition/processing definition (Figure 5). This hi-

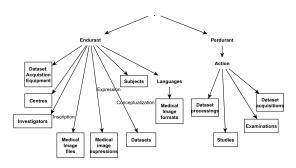


Figure 4: Ontology for Bio-Imaging (Eynard et al., 2004).

erarchy is more logic and understandable by nontechnicians users.

We define then relationships/restrictions among concepts and sub-concepts like **Uses**, **Generates**, **In**, **Refers to**, **Passed** For example, **StudySubject** have **passed Acquisition Process** and this process **generates** some **Acquisition Results**. These relationships are identified from the interview with scientists and they reflect their work logic.

In the next section, we are going to present the ontology-based query system as the application of our approach.

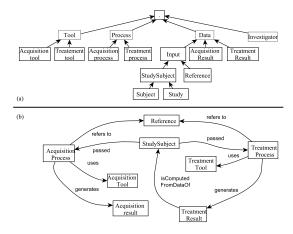


Figure 5: Ontology at GIN: a) Ontology tree b) Ontology graph.

5 ONTOLOGY-BASED QUERY SYSTEM

Using ontology facilitates users in query making process. The ontology tree and graph help users to understand the relationships among concept and to directly define query parameters. User can also chose a query in the list of history queries to re-execute, modify or complete it. Figure 6 illustrates the architecture of our query-system. Basically, to query data in PLM database, user can do as follows:

- 1. User identifies query concept and related query concept in the ontology tree or graph.
- 2. In the description table, user sees all information about current selected concept: Annotation, concept usage, attributes and relationships (restrictions).
- 3. From the query concept, user navigates to all others related concepts by following the predefined restrictions. At each related concept, user can define the value for its attributes.
- 4. The step 3 is repeated until all related concepts have been chose.
- 5. A mapping table between ontology concepts and objects in data model will be used to automatically generate a query which can be understandable and executable by the query engine.
- 6. The results will be displayed in the same query interface, in a table or a graph.

We would to take here an example of query frequently used by scientist at GIN lab:

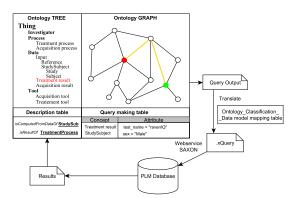


Figure 6: Query making process using ontology.

Query all the results of **RaventIQ** test that was performed on all **male** and **right-handed subjects** who passed a **T1** scan acquisition.

Here, **RaventIQ** is a test in *Treatment Process* (**Processing**), while **T1** scan is a test in *Acquisition Process*. These tests have been performed on human (**StudySubject** - A Subject in a predefined Study) (Figure 2). If a researcher tries to use SQL to answer this question, he has to know in which tables these data saved and of course the relations among tables. This is the SQL statement made by database technicians:

SELECT sujet.codesujet, test.etiquette, passation.valeur, lateralite.main_ecrit, fichier.nomfichier, sujet.sexe

```
FROM sujet, passation, lateralite, test,
examen, acquisition, fichier
WHERE sujet.id = passation.sujet
AND sujet.id = lateralite.sujet
AND examen.id = acquisition.examen
AND acquisition.fichier = fichier.id
AND passation.test = test.idtest
AND passation.valeur NOT LIKE ''
AND test.etiquette = "ravenQi"
AND lateralite.main_ecrit = 'D'
AND fichier.nomfichier LIKE '%_t1_%'
AND sujet.sexe = 'H'
ORDER BY sujet.codesujet
```

However, the query construction process can be simplified by using ontology. Each scientist knows that he can find the results of **RaventIQ** test in *Treatment Result*, so he chooses concept *Treatment Result* in Ontology Tree (or graph) as the query concept. From Description Table, he know that this concept is related to *StudySubject* concept by property: *isComputedFromDataOf*. He chooses this concept and sets the value **Male** for subject's sex attribute. Here, he will see that a *StudySubject* has passed some *Acquisition processes* which generate *Acquisition Results*. He continues choosing related query concepts and sets the value for its attributes (**right-handed** and **T1**).

We use TCXquery, a tool that considers PLM data as XML documents, as the Query Processor. So when user finishes, a query will be automatically generated in .xquery format by using a table that maps a restriction between two ontology concepts to a predefined route between two objects in data model. With this mapping table, users don't have to know previously the data model. At the end, .xquery query will be sent to and executed at server by using a web service (Figure 6).

Figure 7 illustrates our query interface where the results obtained are represented as graph in the same interface in order to facilitate the sharing of data and information among users for further purpose.

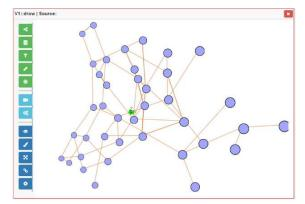


Figure 7: Ontology-based query system in Bio-Imaging.

6 CONCLUSION

In this paper, we presented an ontology-based query system that facilitates the query making of users in Bio-Imaging domain. The main component of our approach is the ontological model and the table mapping between this ontology and the data model in PLM system. Another important factor is the relationships definition among concepts of ontology. It reflects on the one hand the logic work of users and on the other hand, it determines the accuracy of our approach.

As future work we will focus on the test of proposed query interface with various queries sets (in BioImaging domain) and engineering design (in PLM). The ontology tree and ontology graph must be also developped to cover all concepts in BioImaging domain. Ontology will be implemented in semantinc web language (RDF, SPARQL) in order to more use inference engine for information search.

ACKNOWLEDGEMENTS

The work presented in the paper is conducted within the ANR (Agence Nationale de la Recherche) founded project BIOMIST (noANR-13-CORD-0007) for the matic axis no2 of the Contint 2013 Call for Proposal: from content to knowledge and big data.

REFERENCES

- Allanic, M., Durupt, A., Joliot, M., Eynard, B., and Boutinaud, P. (2013). Application of PLM for Bio-Medical Imaging in Neuroscience. In Bernard, A., Rivest, L., and Dutta, D., editors, *Product Lifecycle Management for Society*, number 409 in IFIP Advances in Information and Communication Technology, pages 520–529. Springer Berlin Heidelberg.
- Davies, J., Duke, A., and Stonkus, A. (2002). OntoShare: Using Ontologies for Knowledge Sharing. In *Semantic Web Workshop*, volume 72.
- Eynard, B., Gallet, T., Nowak, P., and Roucoules, L. (2004). UML based specifications of PDM product structure and workflow. *Computers in Industry*, 55(3):301–316.
- Gibaud, B., Forestier, G., Benoit-Cattin, H., Cervenansky, F., Clarysse, P., Friboulet, D., Gaignard, A., Hugonnard, P., Lartizien, C., Liebgott, H., Montagnat, J., Tabary, J., and Glatard, T. (2014). OntoVIP: An ontology for the annotation of object models used for medical image simulation. *Journal of Biomedical Informatics*, 52:279–292.
- Gibaud, B., Kassel, G., Dojat, M., Batrancourt, B., Michel, F., Gaignard, A., and Montagnat, J. (2011). NeuroLOG: sharing neuroimaging data using an ontologybased federated approach. AMIA ... Annual Sympo-

sium proceedings / AMIA Symposium. AMIA Symposium, 2011:472–480.

- Hendriks, P. (1999). Why share knowledge? The influence of ICT on the motivation for knowledge sharing. *Knowledge and Process Management*, 6(2):91–100.
- Sato, H., Otomo, K., and Masuo, T. (2002). A knowledge sharing system using XML Linking Language and peer-to-peer technology. pages 26–27.
- Small, C. T. and Sage, A. P. (2006). Knowledge management and knowledge sharing: A review. *Information*, *Knowledge, Systems Management*, 5(3):153–169.
- Sudarsan, R., Fenves, S. J., Sriram, R. D., and Wang, F. (2005). A product information modeling framework for product lifecycle management. *Computer-Aided Design*, 37(13):1399–1411.
- Zhang, J., Liu, Y., and Xiao, Y. (2008). Internet Knowledge-Sharing System Based on Object-Oriented. In Second International Symposium on Intelligent Information Technology Application, 2008. IITA '08, volume 1, pages 239–243.