Archetypes Development in Electrophysiology Domain Electroencephalography as a Personal EHR System Module

Václav Papež^{1,2} and Roman Mouček^{1,2}

¹Department of Computer Science and Engineering, University of West Bohemia, Pilsen, Czech Republic ²NTIS New Technologies for Information Society, University of West Bohemia, Pilsen, Czech Republic

Keywords:

EHR. Archetype, Template, Electroencephalography.

OpenEHR,

Neuroinformatics.

Ontology, Electrophysiology,

Abstract:

The work presents the concept of a new personal electronic health record (EHR) system. The system is based on openEHR standards/framework. A fundamental part of openEHR is domain description by two layer modelling - reference data models and archetypes. Archetypes are building blocks of the EHR system, which provide structure and semantics for stored data. As common ontologies and terminologies, even archetypes are based on reusability. Although the public archetype repositories (clinical knowledge managers, CKM) contain hundreds of archetypes from various domains, the electrophysiology domain is not described yet. The work is focused on the development of the archetypes dealing with the electroencephalography domain.

INTRODUCTION 1

Neuroinformatics research group at the University of West Bohemia is focused on the development and integration of software tools and hardware devices for EEG/ERP (Electroencephalography / Event-Related Potentials) research, design and applications of signal processing methods, and design and implementation of EEG/ERP experiments. The EEG/ERP Portal (EEGBase) (Jezek and Moucek, 2012), as one of the group projects, is a software solution for storing, sharing and analysing data from neurophysiological experiments. Recently we have started to expand into other fields of bioinformatics (ECG, electrocardiography) and assistive technologies (smartphone applications using smartphones sensors). The ability to measure and gather data describing personal health conditions and activities represents a challenging task; data are heterogeneous and they require a set of metadata to clarify their meaning. There are a lot of applications focused on sportsmen' training, users' diet or patients' sleep quality. However, it is difficult to analyse data across these applications and look for non-trivial consequences. Opposed to one-purposed solutions, there are complex electronic health record systems (EHR), used in national health care systems, hospitals or at least doctor's offices. These systems are not flexible, because of strict respect of national standards and orientation on physicians. Therefore, an idea of personal flexible EHR has arisen.

Currently, mobile devices and sensors are able to measure basic biological functions. Beside respiration sensors, heart-rate sensors, pocket-size ECG, even simplified electroencephalogram is now easily available via simple, one-electrode, Moreover, applications for cordless headsets. brain training, compatible with mobile EEG headsets, exist as well. Brain data gathering (in a simplified form) is now easy to do as cardio data gathering. EEG (unlike e.g. ECG) has a limited representation in terminologies, ontologies or EHR's standards/frameworks. OpenEHR (Beale et al., 2006) as one of such frameworks, was chosen for the personal EHR system for its user-centred approach. It provides the concept of two-layer modelling based on archetypes and reference models. Since the EEG domain is not represented in the public archetype knowledge base, new archetypes describing this domain should be proposed.

Know-how from the electrophysiology domain, absence of EEG archetypes and rising accessibility of EEG devices in households are the main reasons why the EEG domain is chosen as the first use case in a new system.

The paper is organized as follows. Section 2 presents the state of the art. Section 3 specifies the concept of universal personal EHR system. EEG

Papež V. and Mouček R.,

Archetypes Development in Electrophysiology Domain - Electroencephalography as a Personal EHR System Module. DOI: 10.5220/0005282806110616

In Proceedings of the International Conference on Health Informatics (HEALTHINF-2015), pages 611-616 ISBN: 978-989-758-068-0

Copyright © 2015 SCITEPRESS (Science and Technology Publications, Lda.)

metadata are described in Section 4. The 5^{th} section describes proposed archetypes and templates. Concluding remarks are given in Section 6.

2 STATE OF THE ART

Generally, EHR systems are designed in three ways (Figure 1).

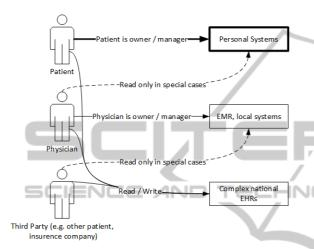


Figure 1: Users of EHR systems.

- Personal EHRs: users' personal access only; mostly independent of national standards;
- EHR systems oriented on physicians: physicians' access only; dependent on national standards;
- The combination of previous two concepts: physicians' and patients' read and/or write access; dependent on national standards.

Besides the general concept, many standards, methodologies and architectural patterns exist. Standards are often complementary. Some of the most respected international standards are:

- HL7 (Dolin et al., 2006) A set of international data transfer standards, guidelines and methodologies. Fundamental parts are conceptual standards (e.g. RIM), document standards (e.g. CDA), messaging standards and application standards (e.g. CCOW).
- CEN/ISO 13606 (Sato and Luhn, 2007) A European standard defining an information architecture of EHR. It is based on the generic information models. The architecture is proposed to be mapped to HL7 v3.
- openEHR: An open standard which brings two layer modelling methodology (the general concept is formed by an information/reference

model and the specified item is formulated by archetypes). It is based on ISO 13606. Its models describe demographics, services, clinical content and clinical workflows. The clinical content is modelled by archetypes and templates.

Apart from an architectural standard, unified terminology for data description is necessary as well. One of the biggest worldwide used multilingual terminology for many medical domains is SNOMED CT (Stearns et al., 2001). However, more suitable ontologies/terminologies exist for the EEG domain. The following list represents significant ontologies/terminologies in (neuro) electrophysiology.

- Open Metadata Markup Language (OdML) (Grewe et al., 2011)) (odML consist of domain independent data transport format and electrophysiological terminology)
- Neural Electro Magnetic Ontologies NEMO (Frishkoff et al., 2009)
- Ontology for describing Experimental Neurophysiology OEN (Bruha et al., 2013)

Before specific terminology/standard/framework selection is presented, the general concept and target users of the EHR system will be described.

3 CONCEPT OF UNIVERSAL EHR SYSTEM

3.1 General Concept

The general concept of our EHR system is based on a continuous gathering of personal bio data. Gathered data are stored, browsed, analysed and eventually shared. All objectives are focused on one user/patient/sportsman, not on a physician. The main goal is to develop a knowledge base and software tool which will be extendable with new features / clinical contents / analytic methods as implemented plugins. The user will have

- immediate access to short time health statistics
- ability to compute long term health statistics
- ability to view trends of his/her clinical contents and their dependencies

The features mentioned above can reveal potential health problems sooner than they become serious (or at least increase the motivation for a healthy lifestyle).

The target group of users, in fact, can be anyone, but the following three main groups / use-cases are supposed (not disjunctive):

- healthy adults: everyday or occasional monitoring of their health condition, better life style motivation, long-term disease prevention
- seniors: everyday monitoring, assistive technology/function, easy data transport to their physicians
- active people, sportsmen: motivation, performance monitoring, training / diet plans

3.2 Technical Background

According to Figure 1, our system belongs to the personal EHR systems. This is one of the main reasons, why openEHR, which is more user-centred than HL7, is used. Other concepts were not taken into consideration because of their insufficient application.

OpenEHR is based on a two layer modelling. The first layer is a reference/information model (RM). It is an abstract description of a piece of medical domain (e.g. observation, instruction or entry) and it contains general data structure. An archetype is a small unit built above the reference model which describes a particular part of domain (e.g. blood pressure observation or instructions for transfusion). It adds attributes, so-called datapoints, to the RM structure and adds more restrictions (e.g. ranges, cardinality, etc.) and terminology.

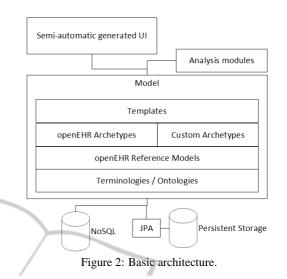
Archetypes describe a domain (or its parts) in the most general way. Particular applications then could need only the subsets of the attributes with more restrictions. Therefore, there are templates.

Terminologies play a big role in archetype modelling. Good practise is to use some proved terminology/ontology for new archetypes (e.g. SNOMED CT). For electrophysiology archetype modelling, odML terminology is used. There are three reasons for this decision:

- odML terminology specializes on electrophysiology and provides terms more suitable for EEG experiments than SNOMED CT does.
- OEN as the complex ontology for EEG experiments is still under development.
- EEGBase is going to integrate odML terminology.

3.3 Architecture

The system architecture is designed to be most resistant to changes in archetypes/templates. Archetypes can be seen as a centre of the system and the parts of other application layers adapt to it (persistent storage, user interface). A persistent



storage bellow the archetypes/templates is realized via JPA (Java Persistent API) and no-SQL database. A web based interface uses semi - automatic UI generation (Figure 2). The goal is to create easy-install modules by simple adding the archetypes (in ADL; archetype definition language (Beale et al., 2005)), templates (in XML or OET format) and alternatively additional information in configuration file (e.g. mapping details for JPA).

3.4 Development

Development of the system is divided into four different phases.

- Archetype and templates modelling
- Mapping between models (archetypes, templates) and persistent storage
- Semi-automatic generated UI
- Analytic functions and plugins

Recently, the first branch is focused on the EEG domain (more in sections 4 and 5). The branch dealing with the analytic modules is postponed until a reasonable amount of data will be gathered. All branches and development time estimates are shown in Figure 3.

Hereafter, the text is focused on the first branch, i.e. the EEG domain archetypes/templates development.

4 EEGBase AND odML METADATA SET

Archetype development has started from an original set of metadata taken from the EEGBase. It

EEGBase odML Terminology EEGBase odML Terminology Person Type: String Type: String Given name: String FirstName: String Description: String Surname: String FullName: String Electrode Date of birth: Date Birthday: Date Location: List ElectrodeLocation: List
Given name: String FirstName: String Description: String Description: String Surname: String FullName: String Electrode Date of birth: Date Birthday: Date Location: List ElectrodeLocation: List
Surname: String FullName: String Electrode Date of birth: Date Birthday: Date Location: List ElectrodeLocation: List
Date of birth: Date Birthday: Date Location: List ElectrodeLocation: List
Gender: Char Impedance: Number Impedance: Float
Email: String E-mail: String System: List Usage: List
Phone Number: String PhoneNumber: String Type: List Type: List
Laterality: Char Scenario/Protocol
Education Level: List EducationLevel: List Title: String Name: String
Experiment Length: Number Duration: float
Start time: Date Recording/Start: Datetime Description: String Description: String
End time: Date Recording/End: Datetime Name: String Author: String
Temperature: Number Environment/RoomTemperature: String Software
Environment note: String Environment/Description: String Title: String Name: String
Quality: String Description: String Description: String
Movie: String Stimulus/Movie: String Weather/Environment
Note: String Description: String Weather: String Weather: String
Stimulus RoomTemperature: String RoomTemperature: String
Description: String Description: String AirHumidity: String AirHumidity: String
Type: List Description: String Description: String
Hardware Disease
Title: String Model: String Description: String Subject.HealthStatus: Str

Table 1: EEGBase Attributes to ODML Terminology.

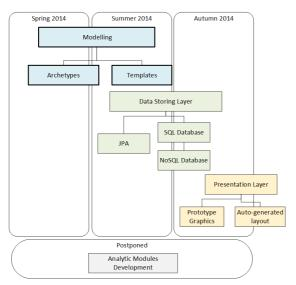


Figure 3: Development chart.

was consulted with domain experts from other research groups and from hospitals. Since EEGBase terminology has no standard yet, it was merged with odML terminology within the project NIX (NIX, 2014). The resulting set of metadata was used for the archetypes development. Table 1 shows the list of EEGBase metadata set and its odML alternatives and it represents the initial attribute list for the templates design. For the further version of archetypes, OEN is expected to be used.

5 ARCHETYPES AND TEMPLATES IN ELECTROPHYSIOLOGY

5.1 **Proposals of New Archetypes**

One of the key property of reference models and archetypes is their reusability. Clinical Knowledge Managers (CKM) of openEHR and NEHTA (Australian National E-Health Transition Authority) (May, 2004) provide hundreds of standardized archetypes. Suitable existing archetypes were located and reused from openEHR's - Device (Heather, 2010)), Device details (McNicoll, 2010) and Environmental Conditions (Heather, 2008). Device and Device details archetypes are used for Hardware metadata.

The environmental conditions archetype (archetype available in openEHR CKM; Figure 4) represents a part of the weather attributes. For the new attributes (Weather and Environment description) a new archetype Environment with the

RM name			Card/Occ			
	🔺 🎦 Environmental conditions					
⊿ –∉ items						
	\triangleright	Ambient Temperature	01			
	\triangleright	Relative humidity	01			
	\triangleright	Wind Velocity	01			
	\triangleright	Wind Chill Temperature	01			
	\triangleright	Wet Bulb Globe Temperature	01			

Figure 4: Environmental conditions archetype (Heather, 2008).

Card/Occ	Constraint
01	
0*	
	archetype_id/value matches {/openEHR-EHR-CLUSTER\.env
01	(Recommended)
	01 0*

Figure 5: Environment archetype; Weather and Description datapoints contain textual values.

slot for Environmental conditions archetype was designed (Figure 5).

Table 2 shows all new proposed archetypes and their reference models. Except for the Experiment archetype, all archetypes are designed as clusters of RMs Entries.

Table 2: New archetypes and their reference models.

Archetype	Reference Model
Experiment	Observation
Stimulus	Cluster of Entries
Software	Cluster of Entries
Scenario	Cluster of Entries
Electrode	Cluster of Entries
Environment	Cluster of Entries

5.2 Development

All proposed archetypes are currently in a draft state and they are going to undergo team review. As it was mentioned before, the first version of archetypes uses odML terminology. Templates than reduce the number of archetype datapoints to the original EEGBase metadata set. A few examples of a new archetypes follow. Electrode description in odML terminology provides special attributes for glass electrode. This attribute branching is solved by the construct *dependencies*. Electrode archetype (Figure 6) solves the branching in case of glass material by new nested cluster.

The protocol archetype (Figure 7) shows how



Figure 6: Electrode archetype.




Figure 7: Protocol archetype.

the protocol is defined in odML terminology. This protocol definition is based on EEGBase metadata. Rest of the templates and archetypes can be found at (https://github.com/NEUROINFORMATICS-GROUP -FAV-KIV-ZCU/sehr.

The second version of archetypes is planned to use more complex neurophysiological ontology. The next archetype lifecycle states (candidate and published) will come with the second version.

6 CONCLUSION

The work describes a concept of a new EHR system based on openEHR. It is focused on measured subjects/users, not on physicians. Its main idea is to provide an easily extensible system, which is able to store daily measured medical data. These data can be further analysed and shared. The openEHR concept leads to the new archetype proposals. The electroencephalography domain was the first use-case and new archetypes derived from the EEGBase data structure were proposed. Moreover, archetypes respect odML terminology.

Archetypes are currently in the lifecycle state Author's draft. The future work will focus on testing these archetypes. With tested archetypes an EEG plugin for personal EHR system will be developed. After that, new versions of archetypes will be designed and implemented; those archetypes will be based on more complex electrophysiological ontology OEN. The future development of the EHR system itself is shown in Figure 3.

ACKNOWLEDGEMENT

The work was supported by the European Regional Development Fund (ERDF), Project "NTIS - New Technologies for Information Society", European Centre of Excellence, CZ.1.05/1.1.00/02.0090 and UWB grant SGS-2013-039 Methods and Applications of Bio and Medical Informatics.

REFERENCES

- Beale, T., Heard, S., Kalra, D., and Lloyd, D. (2005). Archetype definition language (adl). *OpenEHR specification, the openEHR foundation.*
- Beale, T., Heard, S., Kalra, D., and Lloyd, D. (2006). Openehr architecture overview. *The OpenEHR Foundation.*
- Bruha, P., Papez, V., Brandowski, A., Grewe, J., Moucek, R., Tripathy, S., Wachtler, T., and Le Franc, Y. (2013). A formal ontology for describing experimental neurophysiology. *Neuroinformatics*.

- Dolin, R. H., Alschuler, L., Boyer, S., Beebe, C., Behlen, F. M., Biron, P. V., and Shvo, A. S. (2006). HI7 clinical document architecture, release 2. *Journal* of the American Medical Informatics Association, 13(1):30–39.
- Frishkoff, G., LePendu, P., Frank, R., Liu, H., and Dou, D. (2009). Development of neural electromagnetic ontologies (nemo): ontology-based tools for representation and integration of event-related brain potentials. In *ICBO09: Proceedings of the international conference on biomedical ontology*, pages 31–34. Citeseer.
- Grewe, J., Wachtler, T., and Benda, J. (2011). A bottom-up approach to data annotation in neurophysiology. *Frontiers in neuroinformatics*, 5.
- Heather, L. (2008). openehr/adl-archetypes.
- Heather, L. (2010). openehr/adl-archetypes.
- Jezek, P. and Moucek, R. (2012). System for eeg/erp data and metadata storage and management. *Neural Network World*, 22(3):277–290.
- May, L. (2004). The national e-health transition authority (nehta). *The HIM journal*, 34(1):19–20.
- McNicoll, I. (2010). openehr/adl-archetypes.
- NIX, G.-N. (2014). G-node/nix. Sato, L. and Luhn, K. (2007). Cen/iso 13606 pilot study final report. *NHS Connecting for Health [Online]*.
- Stearns, M. Q., Price, C., Spackman, K. A., and Wang, A. Y. (2001). Snomed clinical terms: overview of the development process and project status. In *Proceedings of the AMIA Symposium*, page 662. American Medical Informatics Association.