BLSTM-CTC Combination Strategies for Off-line Handwriting Recognition

L. Mioulet^{1,2}, G. Bideault¹, C. Chatelain³, T. Paquet¹ and S. Brunessaux²

¹Laboratoire LITIS - EA 4108, Universite de Rouen, 76800 Saint-Étienne-du-Rouvray, France ²Airbus DS, Parc d'affaires des Portes, 27106 Val de Reuil, France ³Laboratoire LITIS - EA 4108, INSA Rouen, 76800 Saint-Étienne-du-Rouvray, France



Keywords: Feature Combination, Recurrent Neural Network, Neural Network, Handwriting Recognition.

Abstract: In this paper we present several combination strategies using multiple BLSTM-CTC systems. Given several feature sets our aim is to determine which strategies are the most relevant to improve on an isolated word recognition task (the WR2 task of the ICDAR 2009 competition), using a BLSTM-CTC architecture. We explore different combination levels: early integration (feature combination), mid level combination and late fusion (output combinations). Our results show that several combinations outperform single feature BLSTM-CTCs.

1 INTRODUCTION

Automatic off-line handwriting recognition is the transcription into an electronic format of an image containing a graphical representation of a word. The recognition of offline handwriting is difficult due to the variability between writers for a same word, presence of overlapping letters, and complex long term context dependencies. However, handwriting systems have been successfully applied to different tasks, such as bank cheque recognition (Knerr et al., 1997) and postal address recognition (El-Yacoubi et al., 1995). Indeed bank cheques and addresses follow a strict format and have a very limited vocabulary: the prior knowledge on these task is extensively used to boost the recognition performances. However, the recognition of unconstrained handwriting that can occur in various documents, such as letters, books, notes, is a very complex task. Exploring recognition in context free systems is now a main interest of researchers.

Handwriting systems are generally divided in four steps: preprocessing, feature extraction, recognition and post-processing. In this paper we focus on the recognition stage, for which the Hidden Markov Models (Rabiner, 1989) (HMM) have been massively used (Kundu et al., 1988; El-Yacoubi et al., 1999; Bunke et al., 2004). HMMs are states machines that combine two stochastic processes: a stochastic event that cannot be observed directly (the hidden states) is observed via a second stochastic process (the observations).

These models have several advantages. First they provide a way of breaking out of Sayre's paradox (Vinciarelli, 2002). Indeed recognizing a letter in a word image requires its prior detection. But the reverse is also true, thus leading to an ill posed problem known as Sayre's paradox in the literature. Methods using HMMs break up word images in atomic parts, either as graphemes or frames extracted using a sliding window. This will cause a difference between the input sequence length and the output sequence length. However, HMMs are able to cope with this difference in length, they can label unsegmented sequences. They do so by recognizing every window as a character or part of a character and modeling character length. A second advantage of HMMs is their robustness to noise since they are statistical models. Furthermore, the algorithms used for HMMs decoding integrate language modeling, lexicon check or Ngram models, which makes them very powerful tools for handwriting recognition.

However, they also have some shortcomings. Firstly, they are generative systems, which means that when compared to other classifiers, they have a lesser ability to discriminate between data since they provide a likelihood measure to decide . Secondly, within the HMMs framework the current hidden state only depends on the current observation and the previous

BLSTM-CTC Combination Strategies for Off-line Handwriting Recognition.

Mioulet L., Bideault G., Chatelain C., Paquet T. and Brunessaux S..

DOI: 10.5220/0005178601730180

In Proceedings of the International Conference on Pattern Recognition Applications and Methods (ICPRAM-2015), pages 173-180 ISBN: 978-989-758-076-5

state (markovian condition) which prohibits the modeling of long term dependencies.

Recently a new system based on recurrent neural networks (Graves et al., 2008) has overcome these shortcomings. The Bi-directional Long Short Term Memory neural network (Hochreiter and Schmidhuber, 1997; Gers and Schraudolph, 2002) (BLSTM) consists in combining two recurrent neural networks with special neural network units. The output of these networks are then processed by a special Softmax layer, the Connectionist Temporal Classification (Graves and Gomez, 2006) (CTC), that enables the labelling of unsegmented data. The composed system, referred as the BLSTM-CTC, has shown very impressive results on challenging databases (Graves, 2008; Graves et al., 2009; Grosicki and Abed, 2009; Menasri et al., 2012).

In this paper, we present three baseline systems using the same architecture, built around the BLSTM-CTC network. These systems only differ by the features that are extracted using a sliding window method. These baseline systems enable a direct comparison between the three sets of features, which enables us to prefer one set of features over the other. However, it is well known that combining systems or features may improve the overall results (Menasri et al., 2012; Gehler and Nowozin, 2009).

In this paper we explore different ways of combining an ensemble of F BLSTM-CTC. We explore different levels of information combination, from a low level combination (feature space combination), to mid-level combinations (internal system representation combinations), and high level combinations (decoding combinations). The experiments are carried out on the handwriting word recognition task WR2 of the ICDAR 2009 competition (Grosicki and Abed, 2009). We first present the baseline system used for handwriting recognition. We then detail the different level of combinations available throughout the BLSTM architecture, finally we present the results and analyse them.

2 THE BASELINE PROCESSING SYSTEM

In this section we present the baseline system we use to recognize handwritten word images. We first give an overview of our system, we then describe each step with further detail.

2.1 Overview

Our system is dedicated to recognizing images of isolated handwritten words. In order to do so we implemented a very common processing workflow that is represented in Fig. 1.

First the image is preprocessed in order to remove noise and normalize character appearance between different writing styles. Given that our main interest is the combination of systems we did not focus on the preprocessing, hence we used well known algorithms that have been widely used in the literature. After cleaning the image we use a sliding window to extract the features: a window of length P is used to extract a subframe from the image, this subframe is then analyzed and transformed by mathematical processes into a M dimensional vector representation. For instance a 2D image of length N is transformed into a sequence of N feature vectors of dimension M.

This sequence is then processed by a BLSTM-CTC network, in order to transform this *M* dimensional signal into a sequence of labels (characters). This output is finally processed by a HMM in order to apply a directed decoding. It has to be stressed that it is possible to add a lexicon to the BLSTM-CTC (Graves et al., 2009) decoding stage. However, we did not opt for this solution since the HMMs enable us to be more modular, e.g. offering the possibility to integrate language models with various decoding strategies available on standard decoding platforms such as HTK (Young et al., 2006), Julius (Lee et al., 2001) or Kaldi (Povey et al., 2011), without deteriorating the performances.

We now go into further details for each part.

2.2 Preprocessing

The preprocessing of images consists in a very simple three step image correction. First a binarization by thresholding is applied. Secondly a deslanting process (Vinciarelli and Luettin, 2001) is applied. The image is rotated between $[-\Theta; \Theta]$ and for each angle θ the histogram of vertical continuous traits H_{θ} is measured. The deslanting angle is determined by the H_{θ} with the maximum number of continuous traits. Thirdly a height normalization technique is applied to center the baseline and normalize the heights of the ascenders and descenders.

2.3 Feature Computation

Among numerous feature representations, we selected three efficiency proven features: the pixels, the features presented in (Graves et al., 2009), and the

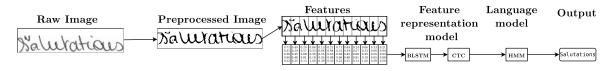


Figure 1: The baseline system.

Histogram of Oriented Gradients (Dalal and Triggs, 2005; Ait-Mohand et al., 2014). In the remaining of this paper, these feature sets are respectively referred as **Pixels**, **SPF** and **HOG**. They are all extracted using a sliding window method on the images. We now briefly describe the three feature sets.

Pixels: pixels feature are the pixel intensity values on a single colon. No other features are extracted, the image is the direct input of the system.

SPF: The features presented in (Graves et al., 2009) are referred as Simple Pixel Features (SPF). It is a very simple set of features, based on a spatial representation of a single colon of pixels. SPF are a low level feature set, very basic information is extracted from the pixels. It mainly compresses the information for faster processing. We decline this descriptor over three colons of pixels, hence composing a vector of $3 \times 9 = 27$ dimensions.

HOG: HOG describes the window by dividing it into sub-windows of $n \times n$ pixels. Within each subwindow a histogram is computed, it describes the distribution of the local intensity gradients (edge direction). The histograms from all sub-windows are then concatenated to form the final representation. In our experiments, we have found out that the best window size was 8×64 pixels, divided into 8 non-overlapping sub-windows of 8×8 using 8 directions, hence composing a feature vector of 64 dimensions. HOG features are medium level features, they are more complex features than SPF, they describe the local context of the window.

2.4 BLSTM-CTC

After extracting the features from a database (RIMES database) they are then independently used to train a BLSTM-CTC network. The network transforms a sequence of unsegmented data into a one dimensional output vector, e.g. it transforms a sequence of SPF features of length N into a word of length L. We first present the BLSTM network and then the CTC.

2.4.1 BLSTM Network

The BLSTM is a complex memory management network, it is in charge of processing a N dimensional input signal to produce an output signal that takes into account long term dependencies. In order to do this the BLSTM is composed of two recurrent neural networks with Long Short Term Memory neural units.

One network processes the data chronologically while the other processes the data in reverse chronological order. Therefore at time t a decision can be taken by combining the outputs of the two networks, using past and future context. For handwriting recognition having a certain knowledge of previous and future possible characters is important since in most cases characters follow a logical order induced by the underlying lexicon of the training database. Instead of modeling this order at a high level using N-grams they are integrated at a low level of decision inside the BLSTM networks. Moreover, handwritten characters have various length which can be modeled efficiently by the recurrent network.

These networks integrate special neural network units: Long Short Time Memory (Graves and Gomez, 2006) (LSTM). LSTM neurons consist in a memory cell an input and three control gates. The gates control the memory of the cell, namely: how an input will affect the memory (input gate), if a new input should reset the memory cell (forget gate) and if the memory of the network should be presented to the following neural network layer (output gate). The gates enable a very precise and long term control of the memory cell. Compared to traditional recurrent neural network layers, LSTM layers can model much longer and more complex dependencies. A LSTM layer is a fully recurrent layer, the input and the three gates receive at each instant t the input at time t from the previous layer and the previous output t - 1.

The combination of the bidirectional networks with LSTM units enables the BLSTM to provide a complex output taking into account past and future long term dependencies.

2.4.2 CTC Layer

The CTC is a specialized neural network layer dedicated to transforming BLSTM outputs into class posterior probabilities. It is designed to be trained using unsegmented data, such as handwriting or speech. It is a Softmax layer (Bishop, 1995) where each output represents a character, it transforms the BLSTM signal into a sequence of characters. This layer has as many outputs as characters in the alphabet plus one additional output, a "blank" or "no decision" output. Therefore it has the ability to avoid taking a decision in uncertain zones instead of continuously being forced to decide on a character signal in a low context area (e.g. uncertain).

The power of the CTC layer is in its training method. Indeed for handwriting recognition, images are labelled at a word level, therefore making it impossible to learn characters individually. The CTC layer provides a learning mechanism for such data. Inspired by the HMM algorithms, the CTC uses an objective function integrating a forward and backward variable to determine the best path through a lattice of possibilities. These variables enable the calculation of error between the network output and the groundtruth at every timestep for every label. An objective function can then be calculated to backpropagate the error through the CTC and the BLSTM network using the Back Propagation Through Time(Werbos, 1990) algorithm.

After being trained the BLSTM-CTC is able to output for an unknown sequence \mathbf{x} a label output \mathbf{l}' .

2.5 HMM

In order to perform lexicon directed recognition we use a modeling HMM. This stage is usually performed by the CTC using a Token Passing Algorithm (Graves et al., 2009). However, we substitute this correction step by a modeling HMM, enabling us to have more flexibility in regards of the decoding strategy applied without deteriorating the results.

The BLSTM-CTC character posteriors substitute the Gaussian Mixture Models (Bengio et al., 1992) (GMM), prior to this step we simplify the outputs of the CTC. As said previously the blank output covers most of the response of a CTC output signal, whereas character labels only represent spikes in the signal. We therefore remove all blank outputs above a certain threshold, this enables us to keep some uncertain blank labels that may be used for further correction by the HMM lexicon directed stage. This new CTC output supersedes the GMMs used to represent the underlying observable stochastic process. Subsequently the HMM uses a Viterbi lexicon directed decoding algorithm (implementing the token passing decoding algorithm) and outputs the most likely word among a proposed dictionary.

3 SYSTEM COMBINATION

In the previous section we described the BLSTM-CTC neural network. Our main interest in this paper is to combine F feature representations in a BLSTM-CTC system to improve the recognition rate of the overall system. The BLSTM-CTC exhibits three different levels at which we can combine the features:

- 1. Low level combination can be introduced through the combination of the input features
- Mid level combination can be introduced by combining the BLSTM outputs into one single decision stage. This combination strategy assumes implicitly that each BLSTM provides specific features on which an optimized CTC based decision can take place.
- 3. Finally a high level combination at the CTC decoding stage using the direct output of this level.

We now describe in detail each combination scheme using F different feature sets. Fig. 2 represents all the combinations we explored.

3.1 Low Combination

First we consider the feature combination. The feature vectors of the different representations are concatenated into one unique vector, this method is also known as early integration. Combining at this level has the advantage of being the most straightforward method.

3.2 Mid Level Combination

The mid level combination concerns the BLSTM level combination. This method is inspired by previous work on deep neural networks, especially autoencoders (Bengio, 2009) and denoising auto-encoders (Vincent et al., 2008). An ensemble of F BLSTM-CTC is first trained on the F different feature representations. Then the CTCs are removed, hence removing the individual layers that transform each feature signal into a label sequence. The remaining BLSTMs output are then combined by training a new architecture containing a CTC. The BLSTMs weights stay unchanged during the training of the new architecture, we consider they are high level feature extractors that are independently trained to extract the information from each feature set.

We consider the addition of two different architectures for this level of combination. First a single CTC layer is added, this CTC level is a simple feature combination layer (See Fig. 2 system 2.1). Second a complete BLSTM-CTC architecture is added, hence building a new feature extractor using the previously acquired context knowledge as an input (See Fig. 2 system 2.2).

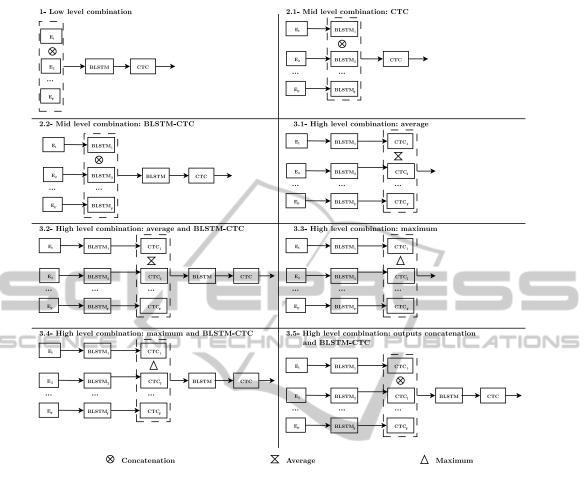


Figure 2: The different BSTM-CTC combinations.

3.3 High Level Combination

Lastly we consider the combination of the CTC outputs, a late fusion stage. An ensemble of F BLSTM-CTC is first trained on the F different feature representations. The outputs of each BLSTM-CTC are then combined to form a new output signal. We propose five different combination operators for the outputs:

- 1. Averaging outputs: it performs a simple average of outputs at every instant (Fig. 2 system 3.1).
- 2. Averaging outputs and training a new BLSTM-CTC: a BLSTM-CTC is added in order to measure the ability of the BLSTM-CTC to learn and correct long term dependencies errors at a character level (Fig.2 system 3.2).
- 3. Combination of outputs and training a new BLSTM-CTC: this method selects at every instant the maximum output between the *F* output labels, the results are then normalized to appear in the

range [0;1] (Fig. 2 system 3.3).

- 4. Selecting the maximum output at all times: this strategy adds a BLSTM-CTC network on the third combination, for identical reasons than the second high level combination (Fig. 2 system 3.4).
- 5. Selecting the maximum output and training a new BLSTM-CTC: it is a simple concatenation of the *F* CTC outputs at every instant (Fig.2 system 3.5).

Therefore creating a new output representation, if we consider an alphabet A of size |A|, the new representation is of dimension $(|A| + 1) \times F$. This new output representation is largely superior to the HMM input dimensions capacity. Hence we use a BLSTM-CTC to learn and correct errors as well as reduce the signal dimensionality.

The different combination levels previously presented all have theoretical advantages and drawbacks. We now present the experimental results and we explain why certain combinations outperform the others.

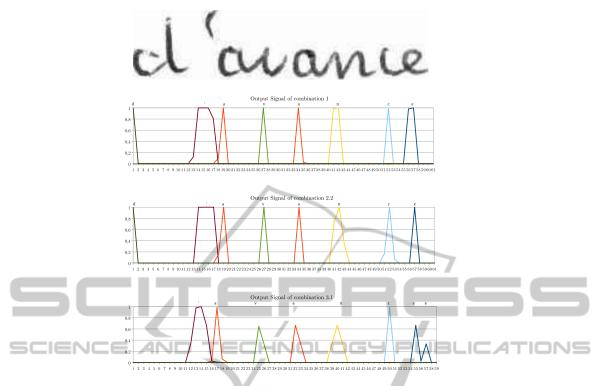


Figure 3: Output signals prior to the HMM on word "d'avance".

4 EXPERIMENTS

In this section we describe the database and the recognition task we used to compare the various combination performed on the BLSTM-CTC.

4.1 Database and Task Description

In order to compare our results we use the RIMES database. This database consists in handwritten letters addressed to various administrations and registration services. From these letters, single words were isolated and annotated. The database is divided in three different subsets: training, validation and test. Each set contains respectively 44197 images, 7542 images and 7464 images. The RIMES database was built to be a low noise database, i.e. the background and foreground pixels are easily identifiable. However, the intraword variation is very important since 1300 different writers participated for writing the letters. The word length distribution among the three sets is very similar. It has to be stressed that the words with three and less characters contribute to more than 40% of the database. This will affect the HMM lexicon correction since it is harder to correct short words.

We compare our results on the ICDAR 2009 WR2 task (Grosicki and Abed, 2009). This task consists

in finding the correct transcription of a word using a lexicon of 1600 words. The measure used is the Word Error Rate (WER) on the Top 1 outputs and Top 10 outputs.

In order to learn the system we use the whole training database to train each part of the system. This may cause some overfitting, however splitting the training base in order to train each system on separate bases causes some global loss on the learning performances.

4.2 Results

We now present the results of the various combination schemes on the RIMES database for BLSTM-CTC feature combination. Table 1 presents the results of the different combinations by displaying the top 1 and top 10 Word Error Rate (WER). We also provide the raw WER output of the last CTC layer prior to the HMM layer, i.e. the system without the lexicon decoding. Combination 3.2 an 3.5 do not outperform the single features, all other prove to be better strategies than single feature combination.

The best combination is the low level feature combination. The reason is that the BLSTM-CTC is able to model very efficiently the data. In a very similar fashion to deep neural networks, it models very well

| System | Raw WER | Top 1 WER | Top 10 WER |
|--------------------------------------|---------|-----------|------------|
| Single features: | | | |
| Pixels | 41.95 | 13.19 | 3.97 |
| SPF | 42.23 | 13.06 | 4.34 |
| HOG | 37.62 | 12.49 | 4.47 |
| 1-Low Level combination | 32.04 | 9.53 | 3.01 |
| 2-Mid level combinations: | | | |
| 2.1-Output combination and CTC | 33.16 | 10.06 | 3.11 |
| 2.2-Output combination and BLSTM-CTC | 32.89 | 9.6 | 2.29 |
| 3-High Level combinations: | | | |
| 3.1-Averaging | 56.8 | 10.92 | 2.35 |
| 3.2-Averaging and BLSTM-CTC | 34.21 | 13.36 | 5.68 |
| 3.3-Maximum | 74.44 | 12.09 | 2.93 |
| 3.4-Maximum and BLSTM-CTC | 34,25 | 12.45 | 4.19 |
| 3.5-Output combination and BLSTM-CTC | 35.73 | 15.53 | 6.36 |

Table 1: Results of the different BLSTM-CTC combination experiments on the RIMES database using Word Error Rate.

the spatial and time domain dependencies of features. In order to combine several features using a BLSTM-CTC it is therefore preferable to directly combine the features.

Compared to the results produced in (Grosicki and Abed, 2009) our system is under the performances of the TUM system based on BLSTM-CTC which achieves on the same task a 6.83% WER on top 1 and 1.05% WER on top 10. We must point out the fact that we did very few optimization steps on the different neural network systems as well as the different preprocessing parameters. The results could be improved further thanks to a comprehensive research on the different parameters.

The results of the mid level combinations are interesting since even without relearning the BLSTM layer used to extract features we obtain a system that is close to the low level features performance on Top 1 and outperforms it on Top 10. Relearning the BLSTMs used as feature extractors may enable further improvements of these results.

The outcome of the high level combinations is more contrasted. On the one hand averaging and maximum enable to improve the Top 1 results. On the other hand relearning a BLSTM-CTC from these outputs does not enable further correction, it slightly decreases the performances. For system 3.2 it degrades the system to the point it is worse than the single feature systems.

It is noteworthy to point out that the Top 10 of system 3.1 is better than system 1, hence the averaging process is able to produce more hypothesis to be used during the lexicon directed decoding stage. As it can be seen on figure 3 the signals between the low level combination and the averaging are different. The averaging has less peaks achieving the maximum output value on characters, hence it puts forward more characters that can help explore different paths during the lexicon directed decoding.

As a final note it is interesting to see that relearning long term dependencies using a BLSTM-CTC for high level combinations decreases the performance of the system. This is probably due to the very peaked output of the BLSTM-CTC. Indeed relearning from the output probabilities of the BLSTM-CTC were strong hypothesis are put forward does not enable the most likely hypothesis to emerge. The BLSTM-CTC carrying out the combination may simply be overlearning the data.

5 CONCLUSION

In this paper we presented different strategies to combine feature representations using a BLSTM-CTC. The best result is achieved using a low level feature combination (early integration), indeed the internal spatial and time modeling ability of the BLSTM network is very efficient. The mid level combination and the high level combination by averaging improve significantly the results of the baseline systems. Future work will investigate the importance of retraining the BLSTMs used as feature extractors for the mid level features. Retraining these weights may improve further the recognition rate of systems 2.1 and 2.2. We will also investigate the addition of high dimension feature extractor. Indeed adding too many features may lead to a saturation of a single BLSTM-CTC using the low level strategy, hence training multiple BLSTM layers with low dimensional inputs may prove a better solution than working with high dimensional input. Future work may also investigate the

combination of combinations.

REFERENCES

- Ait-Mohand, K., Paquet, T., and Ragot, N. (2014). Combining structure and parameter adaptation of HMMs for printed text recognition. *IEEE Transactions on Pattern Analysis and Machine Intelligence*, (99).
- Bengio, Y. (2009). Learning Deep Architectures for AI. Foundations and Trends in Machine Learning, 2(1):1– 127.
- Bengio, Y., De Mori, R., Flammia, G., and Kompe, R. (1992). Global optimization of a neural networkhidden Markov model hybrid. *IEEE Transactions on Neural Networks*, 3(2):252–259.
- Bishop, C. M. (1995). Neural networks for pattern recognition. Oxford University Press.
- Bunke, H., Bengio, S., and Vinciarelli, A. (2004). Offline recognition of unconstrained handwritten texts using HMMs and statistical language models. *IEEE Transactions on Pattern Analysis and Machine Intelligence*, 26(6):709–720.
- Dalal, N. and Triggs, B. (2005). Histograms of Oriented Gradients for Human Detection. *IEEE Computer* Society Conference on Computer Vision and Pattern Recognition, 1:886–893.
- El-Yacoubi, A., Bertille, J., and Gilloux, M. (1995). Conjoined location and recognition of street names within a postal address delivery line. *Proceedings of the Third International Conference on Document Analy*sis and Recognition, 2:1024–1027.
- El-Yacoubi, A., Gilloux, M., Sabourin, R., and Suen, C. Y. (1999). An HMM-based approach for off-line unconstrained handwritten word modeling and recognition. *IEEE Transactions on Pattern Analysis and Machine Intelligence*, 21(8):752–760.
- Gehler, P. and Nowozin, S. (2009). On feature combination for multiclass object classification. In *IEEE International Conference on Computer Vision*, pages 221– 228. IEEE.
- Gers, F. A. and Schraudolph, N. N. (2002). Learning Precise Timing with LSTM Recurrent Networks. *Journal* of Machine Learning Research, 3:115–143.
- Graves, A. (2008). Supervised sequence labelling with recurrent neural networks. PhD thesis.
- Graves, A. and Gomez, F. (2006). Connectionist temporal classification: Labelling unsegmented sequence data with recurrent neural networks. In *Proceedings of the* 23rd International Conference on Machine Learning.
- Graves, A., Liwicki, M., Bunke, H., Santiago, F., and Schmidhuber, J. (2008). Unconstrained on-line handwriting recognition with recurrent neural networks. *Advances in Neural Information Processing Systems*, 20:1–8.
- Graves, A., Liwicki, M., Fernández, S., Bertolami, R., Bunke, H., and Schmidhuber, J. (2009). A novel connectionist system for unconstrained handwriting

recognition. *IEEE Transactions on Pattern Analysis and Machine Intelligence*, 31(5):855–68.

- Grosicki, E. and Abed, H. E. (2009). ICDAR 2009 Handwriting Recognition Competition. In 10th Interational Conference on Document Analysis and Recognition, pages 1398–1402.
- Hochreiter, S. and Schmidhuber, J. (1997). Long short-term memory. *Neural Computation*, 9(8):1735–1780.
- Knerr, S., Anisimov, V., Barret, O., Gorski, N., Price, D., and Simon, J. (1997). The A2iA intercheque system: courtesy amount and legal amount recognition for French checks. *International journal of pattern recognition and artificial intelligence*, 11(4):505–548.
- Kundu, A., He, Y., and Bahl, P. (1988). Recognition of handwritten word: first and second order hidden Markov model based approach. *Computer Vision and Pattern Recognition*, 22(3):457–462.
- Lee, A., Kawahara, T., and Shikano, K. (2001). Julius an Open Source Real-Time Large Vocabulary Recognition Engine. In *Eurospeech*, pages 1691–1694.
- Menasri, F., Louradour, J., Bianne-Bernard, A., and Kermorvant, C. (2012). The A2iA French handwriting recognition system at the Rimes-ICDAR2011 competition. Society of Photo-Optical Instrumentation Engineers, 8297:51.
 - Povey, D., Ghoshal, A., Boulianne, G., Burget, L., Glembek, O., Goel, N., Hannemann, M., Motlicek, P., Qian, Y., Schwarz, P., Silovsky, J., Stemmer, G., and Vesely, K. (2011). The kaldi speech recognition toolkit. In *IEEE workshop on Automatic Speech Recognition and Understanding*, pages 1–4.
 - Rabiner, L. (1989). A tutorial on hidden Markov models and selected applications in speech recognition. *Proceedings of the IEEE*, 77(2):257–286.
 - Vincent, P., Larochelle, H., Yoshua, B., and Manzagol, P. A. (2008). Extracting and composing robust features with denoising autoencoders. In *Proceedings of* the Twenty-fifth International Conference on Machine Learning, number July, pages 1096–1103.
 - Vinciarelli, A. (2002). A survey on off-line cursive word recognition. *Pattern recognition*, 35(7):1433–1446.
 - Vinciarelli, A. and Luettin, J. (2001). A new normalization technique for cursive handwritten words. *Pattern Recognition Letters*, 22(9):1043–1050.
 - Werbos, P. J. (1990). Backpropagation through time: What it does and how to do it. *Proceedings of the IEEE*, 78(10):1550—1560.
 - Young, S., Evermann, G., Gales, M., Hain, T., Kershaw, D., Moore, G., Odell, J., Ollason, D., Povey, D., Valtchev, V., and Woodland, P. (2006). *The HTK book*.